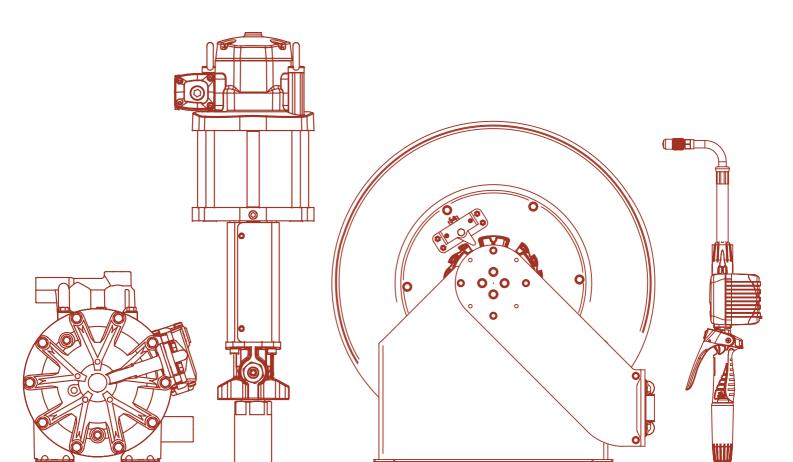


# V219 PRODUCT CATALOGUE

AUTOMOTIVE • PETROLEUM • INDUSTRIAL







Headquarters Offices and Technical Centre in Gijón (Spain)

# SAMOA QUALITY AND LEADERSHIP

### FLUID HANDLING TECHNOLOGY

SAMOA, a privately owned company, is a leading European manufacturer of Lubrication and Fluid Handling Equipment. SAMOA products are used for transfer, dispensing, dosing and recovery. SAMOA designs and manufactures a wide program that includes air operated piston and diaphragm pumps, volume flow meters, delivery guns, electronic components for inventory control systems, hose reels, hand pumps and accessories.

### PRODUCT DEVELOPMENT

Product research and development is a fundamental part of SAMOA's philosophy. We are in permanent contact with the market to identify new customer needs, that we satisfy with product improvements and new products.

### MANUFACTURING

SAMOA's headquarters have been in Gijón, on the Spanish North Coast, for over 60 years. SAMOA's manufacturing facilities are modern and equipped with the latest state-of-the-art production equipment and technology. We are committed to design and manufacturing excellence, environmental sustainability and a healthy and safe workplace; our work processes and facilities are consequently ISO 9001, ISO 14001 and OHSAS 18001 certified.

### DISTRIBUTION

Our products are available through a network of knowledgeable distributors. This global network provides a sales and consulting service, to identify the products that best meet each customer's needs, and when required offers after sales service to ensure the long and satisfactory use of our equipment.

### **GLOBALLY COMPETITIVE**

Our continuous product improvement process ensures that our products meet customer requirements worldwide, including in even the most demanding applications and environments. As a result, we are proud to say that SAMOA products are reliably working away, night and day, in more than 100 countries.



Research & Development and Manufacturing facility in Gijón (Spain)





# **SAMOA: Leading Through Innovation**

- **RESEARCH & DEVELOPMENT**
- **PRODUCT DESIGN & ENGINEERING**
- **PRODUCT PROTOTYPING & TESTING**
- **ROBOTISED CNC MANUFACTURING**
- QUALITY CONTROL INCLUDING FUNCTIONAL TESTING
- **RAPID & RELIABLE ORDER FULFILLMENT**
- **EFFICIENT AFTER-SALES SERVICE**











# INDEX



AIR OPERATED OIL PUMPS AND KITS
AIR OPERATED OIL PUMPS
PUMPMASTER 2 - 1:1 RATIO OIL PUMPS
PUMPMASTER 2 - 3:1 RATIO OIL PUMPS 10
PUMPMASTER 2 ACCESSORIES, OTHER MOBILE OIL DISPENSERS
PUMPMASTER 4 - 3:1 RATIO OIL PUMPS
PUMPMASTER 4 - 5:1 RATIO OIL PUMPS
PUMPMASTER 4 - 3:1 AND 5:1 OIL PUMPS INSTALLATION KITS AND ACCESSORIES
PUMPMASTER 35 - 5:1 RATIO OIL PUMPS
PUMPMASTER 35 - 8:1 RATIO OIL PUMPS
PUMPMASTER 35 - 5:1 AND 8:1 OIL PUMPS INSTALLATION KITS AND ACCESSORIES
PUMPMASTER 45 - 3:1 RATIO OIL PUMP
PUMPMASTER 45 - 6:1 RATIO OIL PUMP
PUMPMASTER 45 - 10:1 RATIO OIL PUMPS
PUMPMASTER 60 - 6:1 RATIO OIL PUMP
PUMPMASTER 60 - 12:1 RATIO OIL PUMP
PUMPMASTER 45 AND 60 ACCESSORIES
OIL PUMP ACCESSORIES



### AIR OPERATED GREASE PUMPS AND KITS

AIR OPERATED GREASE PUMPS	30
PUMPMASTER 3 - 55:1 RATIO GREASE PUMPS	32
PUMPMASTER 35 - 60:1 RATIO GREASE PUMPS	34
PUMPMASTER 3 AND PUMPMASTER 35 ACCESSORIES	37
PUMPMASTER 45 - 25:1 RATIO GREASE PUMP	38
PUMPMASTER 45 - 40:1 RATIO GREASE PUMPS	39
PUMPMASTER 45 - 70:1 RATIO GREASE PUMPS	
PUMPMASTER 60 - 12:1 RATIO GREASE PUMP	41
PUMPMASTER 60 - 80:1 RATIO GREASE PUMPS	42
PUMPMASTER 80 - 200:1 RATIO GREASE PUMPS	43
PUMPMASTER 45 & 60 INSTALLATION KITS	44
SPECIALTY PUMPMASTER 60 GREASE PUMP KIT	45
PUMPMASTER 80 - 50:1 TAIL GREASE PUMP KIT	46
PUMPMASTER 45 & 60 GREASE PUMP KITS	
PUMPMASTER 35, 45 & 60 GREASE PUMP KITS	
PUMPMASTER 45, 60 & 80 GREASE PUMP ACCESSORIES	49
GREASE PUMP ACCESSORIES	50



### **AIR OPERATED PUMPS FOR OTHER SERVICE FLUIDS**

DIRECTFLO® PUMP RANGE COMPARATIVE CHART.53DIRECTFLO® CUSTOM SERIES.54DIRECTFLO® FUNCTION SERIES55DIRECTFLO® PERFORMER SERIES.59DIAPHRAGM PUMPS ACCESSORIES60AIR OPERATED PISTON PUMPS FOR FLUIDS62	DIAPHRAGM PUMP INTRODUCTION	52
DIRECTFLO® FUNCTION SERIES55DIRECTFLO® PERFORMER SERIES59DIAPHRAGM PUMPS ACCESSORIES60	DIRECTFLO® PUMP RANGE COMPARATIVE CHART	53
DIRECTFLO® PERFORMER SERIES	DIRECTFLO® CUSTOM SERIES.	54
DIAPHRAGM PUMPS ACCESSORIES	DIRECTFLO® FUNCTION SERIES	55
	DIRECTFLO® PERFORMER SERIES	59
AIR OPERATED PISTON PUMPS FOR FLUIDS	DIAPHRAGM PUMPS ACCESSORIES	60
	AIR OPERATED PISTON PUMPS FOR FLUIDS	62

## **HOSE REELS**

HOSE REEL MOUNTING RECOMMENDATIONS
RM-12 DOUBLE PEDESTAL DOUBLE ARM HOSE REELS
RM-12S SINGLE ARM ALUMINIUM HOSE REELS
RM-12CLX ENCLOSED HOSE REELS
RM-12CL INDIVIDUALLY ENCLOSED HOSE REELS
RM-12L HEAVY DUTY HOSE REELS
RM-34 HEAVY DUTY HOSE REELS
RM-100 HEAVY DUTY LARGE CAPACITY HOSE REELS
RM-150 HEAVY DUTY LARGE DELIVERY HOSE REELS
COMPACT REELS FOR AIR AND CABLE
HOSE REEL ACCESSORIES



# INDEX



### FLUID DISPENSE VALVES AND METERS

CONTROL VALVES FOR DISPENSING OIL AND OTHER FLUIDS
ELECTRONIC METERED CONTROL VALVES FOR DISPENSING OIL AND OTHER FLUIDS 80
MECHANICAL METERED CONTROL VALVES FOR OIL AND OTHER FLUIDS (ROTARY PISTON)
MECHANICAL METERED PRESET CONTROL VALVES FOR OIL AND OTHER FLUIDS (ROTARY PISTON). 83
MECHANICAL METERED CONTROL VALVES FOR OIL AND OTHER FLUIDS (OVAL GEAR)
IN-LINE METERS
PULSE TRANSMITTERS
OTHER METERS AND ACCESSORIES
GREASE GUNS AND ACCESSORIES
OIL BARS, SPIGOT VALVES AND OTHER FLUID DISPENSE GUNS



### **INVENTORY MANAGEMENT SYSTEMS**

NEX·U·® NEW GENERATION FLUID MANAGEMENT SYSTEM	92
NEX-U-® CONNECTABILITY	98



### WASTE OIL EQUIPMENT

USED FLUID COLLECTION UNITS	102
WASTE OIL SUCTION AND GRAVITY RECEIVERS, 100 AND 70 LITRES.	103
WASTE OIL DRAIN UNITS / SPECIALTY DRAINERS	104
WASTE OIL EVACUATION PUMP KITS	105
EVACUMASTER WASTE OIL SUCTION UNIT	106
WASTE OIL EQUIPMENT ACCESSORIES	107



### DIESEL, OIL AND ADBLUE®/DEF ELECTRIC PUMPS AND KITS

,	
DC DIESEL PUMPS AND KITS - POLUX SERIES	110
AC DIESEL PUMPS AND KITS - POLARIS SERIES	111
DIESEL PUMP ACCESSORIES	113
OIL PUMPS WITH ELECTRIC MOTOR - FLOWSTAR SERIES	114
OIL ELECTRIC PUMP KITS - FLOWSTAR SERIES	.115
ADBLUE®/DEF PUMPS KITS AND MOBILE UNITS - AIR OPERATED PUMPS	.116
ADBLUE®/DEF PUMPS KITS AND MOBILE UNITS - ELECTRIC PUMPS	.117
ADBLUE®/DEF ACCESSORIES	.118



# LUBRICATION TOOLS AND ACCESSORIESGREASE NIPPLES.120GREASE CONNECTORS122LEVER ACTION GREASE PUMPS123MANUAL HAND HELD GREASE PUMPS124AIR OPERATED AND BATTERY HAND HELD GREASE PUMPS, FILLER PUMPS AND FITTINGS125GREASE COMPRESSORS AND BUCKET PUMPS126DRUM PUMPS FOR OIL127DRUM PUMPS FOR VARIOUS FLUIDS128FUNNELS, MEASURES, GRAVITY COCKS, JERRY CANS AND OIL SUCTION PUMPS129AIR TREATMENT UNITS (FRLS) AND AIR HOSES130AIR COUPLERS AND CONNECTION ADAPTORS FOR COMPRESSED AIR131



# AIR OPERATED OIL PUMPS AND KITS

AIR OPERATED OIL PUMPS
PUMPMASTER 2 - 1:1 RATIO OIL PUMPS
PUMPMASTER 2 - 3:1 RATIO OIL PUMPS 10
PUMPMASTER 2 ACCESSORIES, OTHER MOBILE OIL DISPENSERS
PUMPMASTER 4 - 3:1 RATIO OIL PUMPS 14
PUMPMASTER 4 - 5:1 RATIO OIL PUMPS 15
PUMPMASTER 4 - 3:1 AND 5:1 OIL PUMPS INSTALLATION KITS AND ACCESSORIES
PUMPMASTER 35 - 5:1 RATIO OIL PUMPS 17
PUMPMASTER 35 - 8:1 RATIO OIL PUMPS 18
PUMPMASTER 35 - 5:1 AND 8:1 OIL PUMPS INSTALLATION KITS AND ACCESSORIES
PUMPMASTER 45 - 3:1 RATIO OIL PUMP 20
PUMPMASTER 45 - 6:1 RATIO OIL PUMP 21
PUMPMASTER 45 - 10:1 RATIO OIL PUMPS 22
PUMPMASTER 60 - 6:1 RATIO OIL PUMP 23
PUMPMASTER 60 - 12:1 RATIO OIL PUMP 24
PUMPMASTER 45 AND 60 ACCESSORIES 25
OIL PUMP ACCESSORIES





SAMOA

### PUMP MASTER®

### **AIR OPERATED OIL PUMPS**

t all starts with the pump; the heart of the system. The choice of a pump requires considering a wide variety of factors so that your system will provide years of dependable service. SAMOA has engineered a broad offering of oil pumps to handle a wide variety of applications. This range of pumps will fit original containers of different sizes and bulk storage tanks; covering applications that range from the transfer of oil to very large centralized systems.

### PRESSURE AND VOLUME

An important, and often confusing, aspect of selecting a pump is how to determine which pump ratio and what pump size to select. The pump ratio is calculated by dividing the surface area of the air motor piston by the surface area of the fluid piston. The maximum pressure at the pump outlet is determined by multiplying the air inlet pressure by the pump pressure ratio. Restrictions such as the pipe length and diameter, hoses, hose reels, solenoid valves, pulse meters, control handles, and other system components create friction in the system. Sufficient fluid pressure is needed to overcome this friction, in order to get the required volume of oil to each dispense point.

Pump size determines the amount of fluid flowing through the piston pump outlet during each cycle of the pump. Three different sizes of pumps, with the same ratio, will each deliver a different flow rate. It is important to consider a variety of factors (number of dispense points, desired delivery, product dispensed...) in choosing the proper pump size for your system.





# **STANDARD DUTY**



01





**HEAVY-DUTY** 



<b>PUMPMASTER 45</b> - 3:1	PUMPMASTER 45 - 6:1	<b>PUMPMASTER 45</b> - 10:1	PUMPMASTER 60 - 6:1	PUMPMASTER 60 - 12:1
Heavy-Duty Volume Transfer	Heavy-Duty High Flow	Heavy-Duty Pressure Flow	Heavy-Duty High Delivery	Heavy-Duty High Performance
3 to 4	3 to 4	3 to 4	3 to 4	3 to 4
75 m - 250'	160 m - 525'	240 m - 800'	160 m - 525'	250 m - 800'
Construction equipment Mining equipment Large fleets Railroad and mass transit Marine In-plant oil distribution	Large auto and truck dealers Construction equipment Mining equipment Railroad and mass transit Large fleets Lube trucks Marine In-plant oil distribution	Large auto and truck dealers Construction equipment Mining equipment Railroad and mass transit Large fleets Lube trucks Marine In-plant oil distribution	Very large auto and truck dealers Construction equipment Mining equipment Large fleets Railroad and mass transit Marine In-plant oil distribution	Very large auto and truck dealers Construction equipment Mining equipment Large fleets Railroad and mass transit Marine In-plant oil distribution



# PUMPMASTER 2 - 1:1 RATIO OIL PUMPS

351 120

### UTILITY TRANSFER PUMPS

Double acting air operated low pressure pumps for transferring lubricants. Pumps include height adjustable 2" BSP (M) bung adaptor for tank or drum bung mounting.

# **FLUIDS HANDLED**

- Synthetic and mineral based lubricants. • Transmission fluid.
- Hydraulic oil.
- Diesel.

### **MARKETS SERVED**

- Service shops. • In plant oil transfer.
- Agriculture.
- Marine.
- Mining and construction.

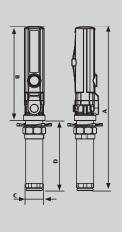
	MODELS				
PART No.	APPLICATION	PUMP TUBE HEIGHT	TOTAL HEIGHT	WEIGHT	
351 120	Universal stub pump	215 mm	500 mm	2,5 kg	
356 120	60 l (16 gal) drum bung mounted	700 mm	985 mm	4,8 kg	
352 120	205 l (55 gal) drum bung mounted	915 mm	1.200 mm	5,4 kg	

TECHNICAL DATA		
Pump pressure ratio	1:1	
Air pressure operating range	1,5 - 10 bar (20 to 140 psi)	
Air consumption <sup>(1)</sup>	150 NL/min (5.3 scfm)	
Maximum fluid outlet pressure	10 bar (140 psi)	
Air motor diameter	51 mm (2")	
Air motor effective diameter	35 mm (1.4")	
Air motor stroke	75 mm (3")	
Delivery at 150 cpm	20 l/min (5.3 US gpm)	
Maximum free flow delivery (2)	52 l/min (13,7 US gpm)	
Air inlet	1/4" NPSM (F)	
Fluid inlet (short pump only)	1" BSP (F)	
Fluid outlet	3/4" NPSM (F)	
Wetted and seal materials	Aluminium / Steel / NBR / Acetal / Polyurethane	
Noise level (3)	80 dB	

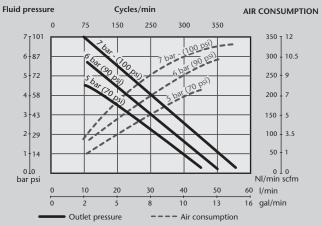
(1) Air consumption with 6 bar air inlet pressure and 150 cycles per minute.

(2) Maximum free delivery at 7 bar.
 (3) Maximum noise level measured at 1 m from the pump, 7 bar air pressure and free delivery.

	DIMENSIONS (mm)						
MODEL	351 120	356 120	352 120				
A (mm)	500	985	1.200				
B (mm)	285	285	285				
C (mm)	52	52	52				
D (mm)	215	700	915				



### SAE 30, 72 °F (22 °C) CAPACITY CURVE



Product specifications are subject to change without prior notice



# PUMPMASTER 2 - 1:1 RATIO OIL PUMPS



11

### PUMPMASTER 2 - 1:1 PUMP PACKAGES FOR 205 LITRE DRUMS

Packages with air operated low pressure transfer pump. The pump is designed to fit through the 2" bung opening on 50 and 205 l oil drums or to be mounted on a lid for open drums. The pump is fixed using a height adjustable bung adapter.

1:1 ratio pumps are used for a clean and efficient transfer of lubricants, from their original drum to miscellaneous portable grease and oil pumps, buckets, auxiliary tanks, etc., without the risk of lubricant contamination.

An air valve or an optional pressure regulator allows the user to adjust the pump speed and the lubricant flow rate. This is useful when filling open buckets to prevent splashing or to avoid overflow when reaching the top of a container.

454 002	454 003	454 010	454 009



PART No.	DESCRIPTION	APPLICATION	PUMP	HOSE	DELIVERY GUN	AIR INLET ACCESSORY	APPROX DELIVERY
454 002	1:1 high volume transfer package	205 l drums	352 120	3 m x 3/4" 362 303	High delivery nozzle 361 000	Needle air valve 950 302	30 l/min <sup>(1)</sup>
454 003	1:1 transfer package	205 l drums	352 120	3 m x 1/2" 362 103	Oil control gun 363 115	-	15 l/min <sup>(1)</sup>
454 010	1:1 transfer package, metered	205 l drums	352 120	3 m x 1/2" 362 103	Hose end meter 365 535	_	10 l/min <sup>(1)</sup>
454 009 <sup>(3)</sup>	1:1 grease transfer package	185 kg drums	352 120	3 m x 3/4" 362 303	Ball valve with angled nozzle	Needle air valve 950 302	3,2 kg/min <sup>(2)</sup>

(1) Delivery with SAE30 oil at 7 bar inlet pressure and 20 °C temperature.
(2) Delivery with NLGI2 grease at 7 bar inlet pressure and 20 °C temperature.
(3) Model 454 009 also includes drum cover PN 418 006 and follower plate PN 417 004 for 185 kg grease drums.

### Not included options:

239 000: 1/4" BSP (MM) connection adaptor.

240 200: Air pressure regulator 0 - 12 bar, 1/4" BSP (FF)

240 500: Air filter and pressure regulator, 0 -12 bar, 1/4" BSP (FF).



SAMOA

5

354 120

# PUMPMASTER 2 - 3:1 RATIO OIL PUMPS

### UTILITY MEDIUM PRESSURE PUMPS

Double acting air operated medium pressure pumps for dispensing lubricants from mobile units, oil distribution packages and small systems. Pumps include height adjustable 2" BSP (M) bung adaptor for tank or drum bung mounting. Built in port for optional pressure relief valve (PN 609 007).



- Synthetic and mineral based lubricants.
- Hydraulic oil.
- Gear oil.
- Transmission fluid.

### **MARKETS SERVED**

- Auto dealers.
- Service shops.
- Fast lube centres.
- Agriculture. • Marine.
- Mining and construction.

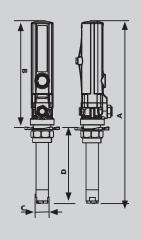
	MODELS					
PART No.	APPLICATION	PUMP TUBE HEIGHT	TOTAL HEIGHT	WEIGHT		
353 120	Universal stub pump	200 mm	495 mm	2 kg		
358 120	60 I (16 gal) drum bung mounted	700 mm	995 mm	3 kg		
354 120	205 I (55 gal) drum bung mounted	905 mm	1.200 mm	3,5 kg		

TECHNICAL DATA			
Pump pressure ratio	3:1		
Air pressure operating range	1,5 - 10 bar (20 to 140 psi)		
Air consumption (1)	180 NL/min (6.4 scfm)		
Maximum fluid outlet pressure	30 bar (420 psi)		
Air motor diameter	51 mm (2")		
Air motor effective diameter	35 mm (1.4")		
Air motor stroke	75 mm (3")		
Delivery at 200 cpm	10 l/min (2.7 US gpm)		
Maximum free flow delivery (2)	35 l/min (9.3 US gpm)		
Air inlet	1/4" NPSM (F)		
Fluid inlet (short pump only)	3/4" BSP (F)		
Fluid outlet	1/2" BSP (F)		
Wetted and seal materials	Aluminium / Steel / NBR / PTFE		
Noise level (3)	80 dB		

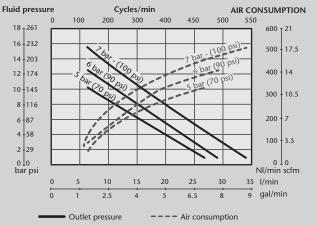
(1) Air consumption with 6 bar air inlet pressure and 200 cycles per minute.

(2) Maximum free delivery at 7 bar.
 (3) Maximum noise level measured at 1 m from the pump, 7 bar air pressure and free delivery.

DIMENSIONS (mm)						
MODEL	353 120	358 120	354 120			
A (mm)	495	995	1.200			
B (mm)	295	295	295			
C (mm)	34	34	34			
D (mm)	200	700	905			



### SAE 30, 72 °F (22 °C) CAPACITY CURVE



Product specifications are subject to change without prior notice



# **PUMPMASTER 2 - 3:1 RATIO OIL PUMPS**



Lubricant dispensing and transfer require more than a bare pump. SAMOA offers a range of pump packages and installation kits that include all the accessories needed to efficiently dispense or transfer lubricants. Packages and kits can be used with 205 litre oil drums, 1.000 I IBCs and tanks. They provide an easy solution to common applications.



### PUMPMASTER 2 - 3:1 OIL PUMP PACKAGES

PART No.	DESCRIPTION	APPLICATION	PUMP	HOSE	DELIVERY GUN	APPROX. DELIVERY
454 110	3:1 transfer metered package	205 l drums	354 120	3 m x 1/2" (362 103)	Hose end meter 365 535	12 l/min (1)
454 111	3:1 transfer package	205 l drums	354 120	3 m x 1/2" (362 103)	Oil control gun 363 115	15 l/min (1)
454 100	Transfer pump with spigot valve	205 l drums	352 220 <sup>(3)</sup>	-	Oil spigot valve 361 100 and tray 736 462	23 l/min (1)
454 150	3:1 transfer pump + IBC side bracket (2)	1.000   IBC	353 120	6 m x 1/2" (362 106)	Hose end meter 365 535	12 l/min (1)

(1) Delivery with SAE 30 oil at 7 bar inlet pressure and 20 °C room temperature.

(2) Includes suction hose 745 304 with elbow and connection accessories.

(3) 2:1 pressure ratio pump.

379 003





379 000



### PUMPMASTER 2 - 3:1 OIL PUMP KITS

	PUMPMASTER 2 TANK MOUNTED PUMP KIT	PUMPMASTER 2 WALL MOUNTED PUMP KIT	PUMPMASTER 2 DRUM BUNG MOUNTED PUMP KIT
PART No.	379 003	379 000	379 300
APPLICATION	Tanks	205 l drums	205 l drums
PUMP	353 120	353 120	354 120
SUCTION KIT	1.400 mm suction tube 368 104	367 102	-
HOSE CONNECTION KIT	362 910	362 910	362 910

### PUMP PACKAGE AND KIT ACCESSORIES

**239 000:** 1/4" BSP (MM) connection adaptor.

240 200: Air pressure regulator, 0-12 bar, 1/4" BSP (FF).

240 500: Air filter and pressure regulator, 0-12 bar, 1/4" BSP (FF).

609 007: Pressure relief valve, 1/4" BSP (M) - 60 bar approx. opening pressure. When mounted to the pump body, prevents damage in the system caused by over pressure produced by thermal expansion (1 °C increase in temperature can cause up to 10 bar increase in the system pressure).

950 300: 1/2" BSP (FF) ball valve.





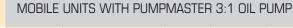
# **PUMPMASTER 2 - 3:1 RATIO OIL PUMPS**



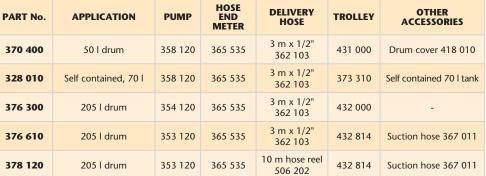
### PUMPMASTER 2 - 3:1 OIL PUMP PACKAGES

PART No.	APPLICATION	PUMP	HOSE END METER	HOSE REEL	PUMP CONNECTION KIT	SUCTION KIT	PUMP BRACKET	DRIP POCKET
454 605	205 l drum, drum mounted	354 120	365 535	506 202	362 910	-	-	-
454 600	205 l drum, drum mounted	354 120	365 535	501 200	362 910	-	-	-
454 651	205 l drum, wall mounted	353 120	365 535	506 202	362 910	367 000	360 102	360 127
454 653	205 I drum, wall mounted	353 120	365 535	501 200	362 910	367 000	360 102	360 127
454 659	205 l drum, wall mounted	353 120	365 535	507 202	362 910	367 000	360 102	360 127
454 694	1.000 l IBC, IBC top mounted	353120	365 535	506 202	-	745 300 + 745 301 + 945 572	360 102 + 360 106	-
454 695	1.000 l IBC, IBC top mounted	353 120	365 535	501 200	-	745 300 + 745 301 + 945 572	360 102 + 360 106	-
454 699	1.000 l IBC, IBC side mounted	353 120	365 535	506 202	-	745 301 + 745 302 + 945 572	360 102 + 360 107	-
454 697	1.000 l IBC, IBC side mounted	353 120	365 535	501 200	-	745 301 + 745 302 + 945 572	360 102 + 360 107	-

### 376 300 - 376 610 - 378 120









# **PUMPMASTER 2 ACCESSORIES, OTHER MOBILE OIL DISPENSERS**





### **PRESSURIZED LUBRICANT DISPENSERS 25 LITRES**

Mobile unit for viscous lubricants. 25 I container that must be pressurized using a tire inflator (maximum 7 bar (100 psi)). With safety valve and 1,5 m delivery hose with oil gun.

### 324 000 Pressurized lubricant dispenser, 25 litres.

324 010 Pressurized lubricant dispenser, 25 litres with meter.



### **SELF CONTAINED AIR OPERATED LUBRICANT DISPENSER 25 LITRES**

Mobile unit for viscous lubricants. 25 | capacity tank with 2:1 pneumatic pump, oil meter at pump outlet, 1,5 m delivery hose and oil gun with non-drip tip.

### 327 020 Self contained air operated lubricant dispenser with meter, 25 litres.



### **SELF CONTAINED HAND OPERATED LUBRICANT DISPENSERS 25 LITRES**

Mobile unit for viscous lubricants. 25 I capacity tank with hand pump and a 1,5 m delivery hose with angled spout.

325 000 Self contained hand operated lubricant dispenser, 25 litres.

325 010 Self contained hand operated lubricant dispenser with meter, 25 litres. Includes in line meter at pump outlet.



### **SELF CONTAINED HAND OPERATED LUBRICANT DISPENSERS 70 LITRES**

Mobile unit for viscous lubricants. 70 I capacity tank with hand pump and a 1,5 m delivery hose with angled spout.

326 000 Self contained hand operated lubricant dispenser, 70 litres.

### 326 010 Self contained hand operated lubricant dispenser with meter, 70 l

With in line meter at pump outlet.



# PUMPMASTER 4 - 3:1 RATIO OIL PUMPS

340 120



### STANDARD DUTY MEDIUM PRESSURE PUMPS

Double acting air operated medium pressure high volume pumps for dispensing lubricants in medium size installations. Pumps include height adjustable 2" BSP (M) bung adaptor for drum and tank bung mounting. Built in port for optional pressure relief valve (PN 609 007).

### FLUIDS HANDLED

- Synthetic and mineral based lubricants.
- Gear oil.
- Hydraulic oil.
- Transmission fluid.

### **MARKETS SERVED**

- Vehicle maintenance centres and auto dealers.
- Fleet service.
- Fast lube centres.
- In-plant.

MODELS					
PART No.	APPLICATION	PUMP TUBE HEIGHT	TOTAL HEIGHT	WEIGHT	
340 120	Universal stub pump	200 mm	585 mm	5,7 kg	
341 120	205 l (55 gal) drum bung mounted	910 mm	1.295 mm	7,7 kg	

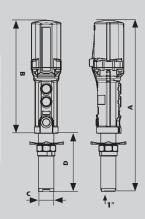
TECHNICAL DATA		
Pump pressure ratio	3:1	
Air pressure operating range	1,5 - 10 bar (20 to 140 psi)	
Air consumption <sup>(1)</sup>	285 NL/min (10 scfm)	
Maximum fluid outlet pressure	30 bar (420 psi)	
Air motor diameter	88 mm (3.5")	
Air motor effective diameter	60 mm (2.4")	
Air motor stroke	100 mm (4")	
Delivery at 85 cpm	10 l/min (2.7 US gpm)	
Maximum free flow delivery (2)	42 l/min (11.1 US gpm)	
Air inlet	3/8" NPSM (F)	
Fluid inlet (short pump only)	1" BSP (F)	
Fluid outlet	3/4" NPSM (F)	
Wetted and seal materials	Aluminium / Steel / Polyurethane / NBR / PTFE	
Noise level <sup>(3)</sup>	93 dB	

(1) Air consumption with 6 bar air inlet pressure and 10 l/min delivery.

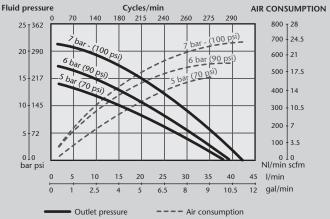
(2) Maximum free delivery at 7 bar.

(3) Maximum noise level measured at 1 m from the pump, 7 bar air pressure and free delivery.

DIMENSIONS (mm)					
340 120	341 120				
585	1.295				
385	385				
52	52				
200	910				
	<b>340 120</b> 585 385 52				



### SAE 30, 75 °F (24 °C) CAPACITY CURVE



Product specifications are subject to change without prior notice

# **PUMPMASTER 4 - 5:1 RATIO OIL PUMPS**

### STANDARD DUTY MEDIUM PRESSURE PUMPS

Double action air operated medium pressure pumps for dispensing lubricants in medium to large size installations, that include multiple outlets with simultaneous operation. Pumps include height adjustable 2" BSP (M) bung adaptor for drum and tank bung mounting. Built in port for optional pressure relief valve (PN 609 007).

### FLUIDS HANDLED

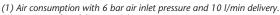
- Synthetic and mineral based lubricants.
- Gear oil.
- Hydraulic oil.
- Transmission fluid.

### **MARKETS SERVED**

- Auto and truck dealers.
- Fleet service facilities.
- Marine.
- In-plant.

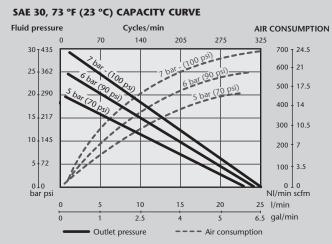
MODELS						
PART No.	APPLICATION	PUMP TUBE HEIGHT	TOTAL HEIGHT	WEIGHT		
347 120	Universal stub pump	278 mm	663 mm	5,6 kg		
348 1 <b>20</b>	205 l (55 gal) drum bung mounted	915 mm	1.300 mm	7,4 kg		

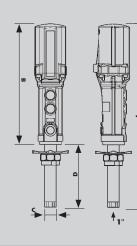
TECHNICAL DATA				
Pump pressure ratio	5:1			
Air pressure operating range	1,5 - 10 bar (20 to 140 psi)			
Air consumption <sup>(1)</sup>	400 NL/min (14 scfm)			
Maximum fluid outlet pressure	50 bar (700 psi)			
Air motor diameter	88 mm (3.5")			
Air motor effective diameter	60 mm (2.4")			
Air motor stroke	100 mm (4")			
Delivery at 125 cpm	10 l/min (2.7 US gpm)			
Maximum free flow delivery (2)	25 l/min (6.6 US gpm)			
Air inlet	3/8" NPSM (F)			
Fluid inlet (short pump only)	1" BSP (F)			
Fluid outlet	3/4" NPSM (F)			
Wetted and seal materials	Aluminium / Steel / Polyurethane / NBR / PTFE			
Noise level <sup>(3)</sup>	95 dB			



(2) Maximum free delivery at 7 bar.

(3) Maximum noise level measured at 1 m from the pump, 7 bar air pressure and free delivery.





DIMENSIONS (mm)						
MODEL	347 120	348 120				
A (mm)	663	1.300				
B (mm)	385	385				
C (mm)	42	42				
D (mm)	278	915				

SAMOA

8

11

SdWnd TIO





# PUMPMASTER 4 - 3:1 AND 5:1 OIL PUMPS INSTALLATION KITS AND ACCESSORIES

Installing an oil pump in a distribution system requires more than a bare pump. SAMOA offers a range of installation kits that include all the accessories needed to efficiently dispense or transfer lubricants. Kits can be used with 205 litre oil drums, 1.000 litre IBCs and tanks and they provide an easy solution to common applications.





	TANK MOUNTED PUMP KIT		WALL MOUNTED PUMP KIT		205 I DRUM MOUNTED PUMP KIT	
PUMP RATIO	PM4 - 3:1	PM4 - 5:1	PM4 - 3:1	PM4 - 5:1	PM4 - 3:1	PM4 - 5:1
KIT PART NUMBER	379 403	379 503	379 400	379 500	379 404	379 504
PUMP	340 120	347 120	340 120	347 120	341 120	348 120
	368 105 1.400 mm suction tube	368 105 1.400 mm suction tube	367 105	367 105	-	-
HOSE CONNECTION KIT	362 911	362 911	362 911	362 911	362 911	362 911

### **PUMP KIT ACCESSORIES**

239 004: 1/2" BSP (MM) connection adaptor

241 201: Air pressure regulator, 0-12 bar, 3/8" BSP (F) - 1/2" BSP (F)

241 501: Air filter and pressure regulator, 0-12 bar, 3/8" BSP (F) - 1/2" BSP (F)

609 007: Pressure relief valve, 1/4" BSP (M) - 60 bar approx. opening pressure. When mounted to the pump body, prevents damage in the system caused by over pressure produced by thermal expansion (1 °C increase in temperature can cause up to 10 bar increase in the system pressure). 950 303: 3/4" BSP (FF) ball valve.



360 002 Bung adaptor for PM4 - 5:1 pumps Pump tube outside diameter: 42 mm.

# **AIR ACCESSORIES**

See page 27 for air accessories.

Product specifications are subject to change without prior notice

16

# PUMPMASTER 35 - 5:1 RATIO OIL PUMPS

SAMOA

### HEAVY-DUTY MEDIUM PRESSURE PUMP

Double acting air operated medium pressure pump for oil distribution applications. Pumps include height adjustable 2" BSP (M) bung adaptor for drum and tank bung mounting. Built in port for optional pressure relief valve (PN 609 007).

### FLUIDS HANDLED

- Synthetic and mineral based oil.
- Hydraulic oil.
- Gear lube.
- Transmission fluid.

### **MARKETS SERVED**

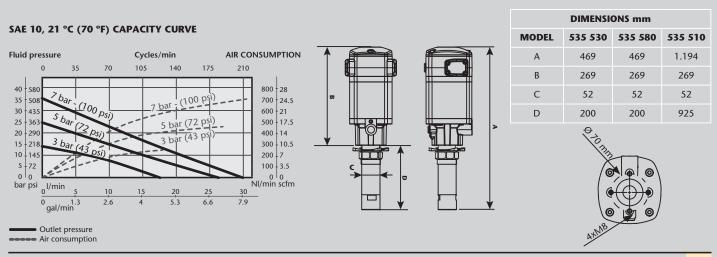
- Auto and truck dealers.
- Fleet service facilities.
- Mining and construction.
- Lube trucks.
- Railroad and mass transit maintenance.
- Marine.
- In-plant.

	MODELS						
PART No.	APPLICATION	PUMP TUBE HEIGHT	TOTAL HEIGHT	WEIGHT			
535 530	Universal stub pump with bung adaptor	200 mm	469 mm	5,6 kg			
535 580	Universal stub pump	200 mm	469 mm	5,3 kg			
535 510	205 l (55 gal) drum bung mounted	925 mm	1.194 mm	8 kg			

TECHNICAL DATA					
Pump pressure ratio	5:1				
Air pressure operating range	2 to 12 bar (30 to 175 psi)				
Air consumption (1)	350 NI/min (12.4 scfm)				
Maximum fluid outlet pressure	60 bar (875 psi)				
Air motor effective diameter	80 mm (3.15")				
Air motor stroke	80 mm (3.15")				
Delivery at 80 cpm	12 l/min (3.2 gal/min)				
Maximum free flow delivery	30 l/min (8 gal/min)				
Air inlet	3/8" BSP (F)				
Fluid inlet	1 1/2" BSP (F)				
Fluid outlet	1/2" BSP (F)				
Wetted and seal materials	Hard chromed steel / Steel / Polyurethane / NBR / Aluminium				
Noise level (2)	80 dB				



Maximum air consumption with 5 bar (72 psi) air inlet pressure and 80 cpm.
 Maximum noise level measured at 1 m (3') from the pump, 7 bar (100 psi) air pressure and free delivery.



Product specifications are subject to change without prior notice

SdWnd TIO

535 530



SAMOA

535 830

# PUMPMASTER 35 - 8:1 RATIO OIL PUMPS

### HEAVY-DUTY HIGH PRESSURE PUMP

Double acting air operated high pressure pump for oil distribution applications. Pumps include height adjustable 2" BSP (M) bung adaptor for drum and tank bung mounting. Built in port for optional pressure relief valve (PN 609 008).

### **FLUIDS HANDLED**

- Synthetic and mineral based oil.
- Hydraulic oil.
- Gear lube.
- Transmission fluid.
- Corrosion protection fluids.

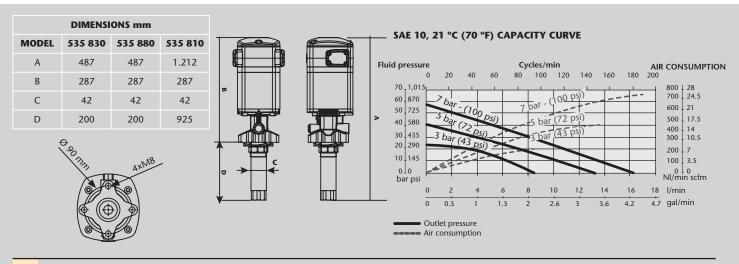
### **MARKETS SERVED**

- Vehicle maintenance centres.
- Fleet service.
- Mining and construction.
- Lube trucks.
- Railroad and mass transit maintenance.
- Marine.
- In-plant.

	MODELS						
PART No.	APPLICATION	PUMP TUBE HEIGHT	TOTAL HEIGHT	WEIGHT			
535 830	Universal stub pump with bung adaptor	200 mm	487 mm	6,8 kg			
535 880	Universal stub pump	200 mm	487 mm	6,4 kg			
535 810	205 l (55 gal) drum bung mounted	925 mm	1.212 mm	8,3 kg			

TECHNICAL DATA					
Pump pressure ratio	8:1				
Air pressure operating range	2 to 12 bar (30 to 175 psi)				
Air consumption (1)	350 NI/min (12.4 scfm)				
Maximum fluid outlet pressure	96 bar (1,400 psi)				
Air motor effective diameter	80 mm (3.15")				
Air motor stroke	80 mm (3.15")				
Delivery at 80 cpm	7 l/min (1.9 gal/min)				
Maximum free flow delivery	17 l/min (4.5 gal/min)				
Air inlet	3/8" BSP (F)				
Fluid inlet	1" BSP (F)				
Fluid outlet	1/2" BSP (F)				
Wetted and seal materials	Cast iron / Hard chromed steel / Steel / Polyurethane, NBR				
Noise level (2)	80 dB				

(1) Maximum air consumption with 5 psi (72 bar) air inlet pressure and 80 cpm.
 (2) Maximum noise level measured at 3' (1 m) from the pump, 100 psi (7 bar) air pressure and free delivery.





# PUMPMASTER 35 - 5:1 AND 8:1 OIL PUMPS INSTALLATION KITS AND ACCESSORIES



the ide

Installing an oil pump in a distribution system requires more than a bare pump. SAMOA offers a range of installation kits that include all the accessories needed to efficiently dispense or transfer lubricants. Kits can be used with 205 litre oil drums, 1.000 litre IBCs and tanks and they provide an easy solution to common applications.



	TANK MOUNTED PUMP KIT		WALL MOUNTED PUMP KIT		205 I DRUM MOUNTED PUMP KIT	
PUMP RATIO	PM35 - 5:1	PM35 - 8:1	PM35 - 5:1	PM35 - 8:1	PM35 - 5:1	PM35 - 8:1
KIT PART NUMBER	539 531	539 831	539 530	539 830	539 510	539 810
PUMP	535 530	535 830	535 530	535 830	535 510	535 810
SUCTION KIT	368 112	368 105	367 106	367 107	-	-
HOSE CONNECTION KIT	539 805	539 805	539 805	539 805	539 805	539 805

### PUMP KIT ACCESSORIES

**239 004:** 1/2" BSP (MM) connection adaptor.

241 201: Air pressure regulator, 0-12 bar, 3/8" BSP (F) - 1/2" BSP (F).

241 501: Air filter and pressure regulator, 0-12 bar, 3/8" BSP (F) - 1/2" BSP (F).

**609 007:** Pressure relief valve, 1/4" BSP (M) - 60 bar approx. opening pressure.

**609 008:** Pressure relief valve, 1/4" BSP (M) - 100 bar approx. opening pressure.

950 303: 3/4" BSP (FF) ball valve.

### PUMPMASTER 35 PUMP ACCESSORIES

### 360 139



PUMP BRACKETS 360 139 Wall bracket, bung mount pump (2" F). 360 140 Wall bracket, flange mount

pump (4 x M8).

### PRESSURE RELIEF VALVES

For protection against overpressure caused by oil thermal expansion (1 °C increase in temperature can cause 10 bar increase in system pressure). SAMOA pumps include a 1/4" plug that can be removed and replaced with a pressure relief valve. **609 007 PM35 - 5:1 Pressure relief valve** opens at approx. 60 bar. Possibility to connect either a 1/4" hose with a clamp or a hose with 1/8" BSP (F) fitting as oil return live.

**609 008 PM35** - **8:1 Pressure relief valve** Same as 609 007 but for 100 bar.



### SUCTION ASSEMBLIES AND SUCTION HOSES

Suction assemblies for wall mounted stub pumps. Assemblies include Ø 42 suction tube with foot valve, height adjustable 2" bung adaptor and 2 m x 1" rubber connection hose. **367 006 Suction assembly** for 1.000 litre IBC and 205 litre drums. 1,060 mm suction tube. **362 400, 1 m x 1" connection hose**. For connecting a PM35 pump to tank 1" BSP (M) connection on one side, with a 1" BSP (M) - 90° connection on the other side.

**945 555, 1" BSP (MM) connection adaptor.** Required for connecting the suction assemblies to a PM35 - 8:1 pump.

**945 681, 1" BSP (M) - 1 1/2" BSP (M) connection adaptor.** Required for connecting the suction assemblies to a PM35 - 5:1 pump.



### HOSE CONNECTION KIT 539 805 PM35 pump connection kit

Includes 1 m x 3/8" air hose (247 710) with elbow (239 350), quick air coupling (253 138), air nipple (259 038) and 1,5 m x 1/2" oil hose (362 101) with swivel elbow (945 736).

### AIR ACCESSORIES

See page 27 for air accessories.



# PUMPMASTER 45 - 3:1 RATIO OIL PUMP

536 330

01

**SdWnd Tio** 

### HEAVY-DUTY VOLUME TRANSFER PUMP

Double acting air operated medium pressure and high delivery pump for large volume transfer applications. Built in port for optional pressure relief valve (PN 609 007). Flange mounted pump.



### **FLUIDS HANDLED**

- Synthetic and mineral based lubricants.
- Hydraulic oil.
- Gear oil.
- Transmission fluid.

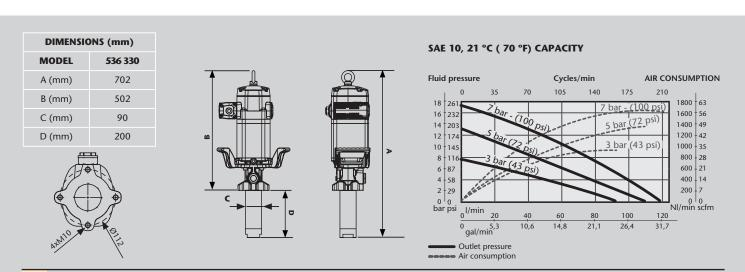
### **MARKETS SERVED**

- Construction equipment maintenance.
- Mining equipment.
- Large fleets.
- Railroad and mass transit maintenance.
- Marine.
- In plant oil distribution and transfer.

MODELS					
PART No. APPLICATION PUMP TUBE TOTAL HEIGHT WEIGHT					
536 330	Universal stub pump	200 mm	702 mm	17 kg	

TECHNICAL DATA					
Pump pressure ratio	3:1				
Air pressure operating range	1,5 to 12 bar (20 to 170 psi)				
Air consumption (1)	800 NI/min (28 scfm)				
Maximum fluid outlet pressure	36 bar (510 psi)				
Air motor effective diameter	115 mm (4 1/2")				
Air motor stroke	100 mm (4")				
Delivery at 80 cpm	45 l/min (11.88 gal/min)				
Maximum free flow delivery	120 l/min (31.70 gal/min)				
Air inlet	1/2" BSP (F)				
Fluid inlet	1 1/2" BSP (F)				
Fluid outlet	3/4" BSP (F)				
Wetted and seal materials	Cast iron / Nickel / Aluminium / Steel / Polyurethane / NBR				
Noise level (2)	80 dB				

Maximum air consumption with 5 bar air inlet pressure and 80 cpm.
 Maximum noise level measured at 1 m from the pump, 7 bar air pressure and free delivery.



Product specifications are subject to change without prior notice

### HEAVY-DUTY HIGH FLOW PUMP

Double acting air operated medium pressure for large systems with simultaneous operation outlets that require a high delivery pump. Built in port for optional pressure relief valve (PN 609 007). Flange mounted pump.

### **FLUIDS HANDLED**

- Synthetic and mineral based lubricants.
- Hydraulic oil.
- Gear oil.
- Transmission fluid.

### **MARKETS SERVED**

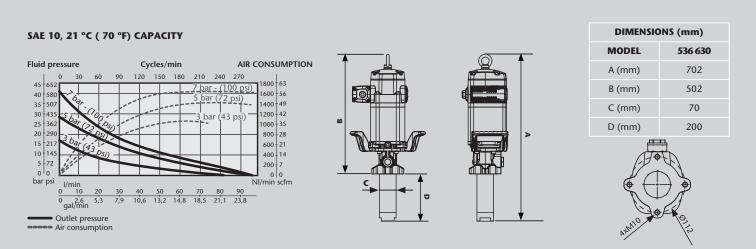
- Large auto and truck dealers.
- Construction equipment maintenance.
- Mining equipment maintenance.
- Large fleets.
- Railroad and mass transit maintenance.
- Marine.
- In plant oil distribution.

MODELS					
PART No. APPLICATION PUMP TUBE TOTAL HEIGHT WEIGHT					
536 630	Universal stub pump	200 mm	702 mm	17 kg	

TECHNICAL DATA			
Pump pressure ratio	6:1		
Air pressure operating range	1,5 to 12 bar (20 to 170 psi)		
Air consumption <sup>(1)</sup>	830 NI/min (29 scfm)		
Maximum fluid outlet pressure	72 bar (1,020 psi)		
Air motor effective diameter	115 mm (4 1/2")		
Air motor stroke	100 mm (4")		
Delivery at 80 cpm	25 l/min (6.60 gal/min)		
Maximum free flow delivery	95 l/min (25.09 gal/min)		
Air inlet	1/2" BSP (F)		
Fluid inlet	1 1/2" BSP (F)		
Fluid outlet	3/4" BSP (F)		
Wetted and seal materials	Cast iron / Hard chromed steel / Steel / Polyurethane / NBR		
Noise level (2)	80 dB		



(1) Maximum air consumption with 5 bar air inlet pressure and 80 cpm.
(2) Maximum noise level measured at 1 m from the pump, 7 bar air pressure and free delivery.



Product specifications are subject to change without prior notice

SAMOA



# SAMOA

536 010

IIIIIe/IIIIe/ 0

11111011111



### HEAVY-DUTY PRESSURE FLOW PUMPS

Double acting air operated moderate pressure pump for very large oil systems or when a low air pressure or cold temperatures would limit pump performance. Built in port for optional pressure relief valve (PN 609 007). Flange mounted pumps. Pump 536 010 can also use bung adaptor (PN 360 006) for bung mounting.

### FLUIDS HANDLED

- Synthetic and mineral based lubricants.
- Hydraulic oil.
- Gear oil.
- Transmission fluid.

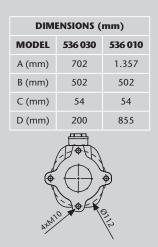
### **MARKETS SERVED**

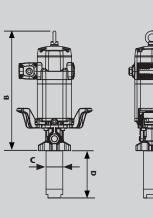
- Large auto and truck dealers.
- Construction equipment maintenance.
- Mining equipment maintenance.
- Railroad and mass transit maintenance.
- Large fleets.
- Lube trucks. • Marine.
- In plant oil distribution.

MODELS						
PART No.	ART No. APPLICATION PUMP TUBE HEIGHT WEIG					
536 030	Universal stub pump	200 mm	702 mm	16,5 kg		
536 010	205 I drum bung mounted	855 mm	1.357 mm	17 kg		

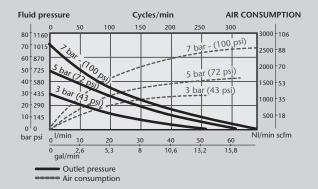
TECHN	ICAL DATA
Pump pressure ratio	10:1
Air pressure operating range	1,5 to 12 bar (20 to 170 psi)
Air consumption <sup>(1)</sup>	850 NI/min (30 scfm)
Maximum fluid outlet pressure	120 bar (1,700 psi)
Air motor effective diameter	115 mm (4 1/2")
Air motor stroke	100 mm (4")
Delivery at 80 cpm	15 l/min (4 gal/min)
Maximum free flow delivery	65 l/min (17.17 gal/min)
Air inlet	1/2" BSP (F)
Fluid inlet	1 1/2" BSP (F)
Fluid outlet	3/4" BSP (F)
Wetted and seal materials	Cast iron / Hard chromed steel / Steel / Polyurethane / NBR
Noise level (2)	80 dB

Maximum air consumption with 5 bar air inlet pressure and 80 cpm.
 Maximum noise level measured at 1 m from the pump, 7 bar air pressure and free delivery.

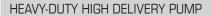




### SAE 10, 21 °C (70 °F) CAPACITY



# PUMPMASTER 60 - 6:1 RATIO OIL PUMP



Double acting air operated medium pressure and high delivery pump, for large installations with simultaneous operation outlets and applications that require large, constant delivery rates. Built in port for optional pressure relief valve (PN 609 007). Flange mounted pump.

### **FLUIDS HANDLED**

- Synthetic and mineral based lubricants.
- Hydraulic oil.
- Gear oil.
- Transmission fluid.

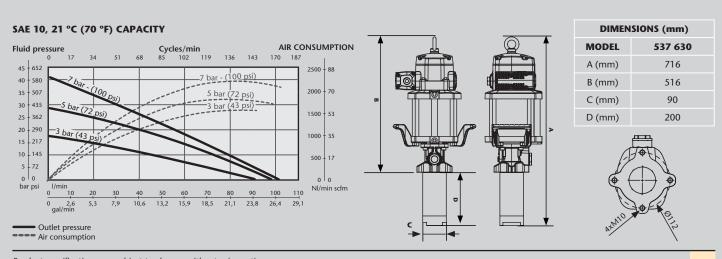
### **MARKETS SERVED**

- Very large auto and truck dealers.
- Construction equipment maintenance.
- Mining equipment maintenance.
- Large fleets.
- Railroad and mass transit maintenance.
- Marine.
- In plant oil distribution.

	MODELS				
PART No. APPLICATION PUMP TUBE TOTAL HEIGHT WEIGHT					
537 630	Universal stub pump	200 mm	716 mm	19 kg	

TECHNICAL DATA			
Pump pressure ratio	6:1		
Air pressure operating range	1,5 to 12 bar (20 to 170 psi)		
Air consumption <sup>(1)</sup>	1.100 NI (39 scfm)		
Maximum fluid outlet pressure	72 bar (1,020 psi)		
Air motor effective diameter	150 mm (6")		
Air motor stroke	100 mm (4")		
Delivery at 60 cpm	35 l/min (9.25 gal/min)		
Maximum free flow delivery	100 l/min (26.42 gal/min)		
Air inlet	1/2" BSP (F)		
Fluid inlet	1 1/2" BSP (F)		
Fluid outlet	3/4" BSP (F)		
Wetted and seal materials	Cast iron / Aluminium / Nickel / Steel / Polyurethane / NBR		
Noise level (2)	80 dB		

(1) Maximum air consumption with 5 bar air inlet pressure and 60 cpm.
 (2) Maximum noise level measured at 1 m from the pump, 7 bar air pressure and free delivery.



Product specifications are subject to change without prior notice



SdWnd 110

537 630

SAMOA



# PUMPMASTER 60 - 12:1 RATIO OIL PUMP

HEAVY-DUTY HIGH PERFORMANCE PUMP

537 130

01





- Synthetic and mineral based lubricants.
- Hydraulic oil.
- Gear oil.

3

• Transmission fluid.

### **MARKETS SERVED**

- Very large auto and truck dealers.
- Construction equipment maintenance.
- Mining equipment maintenance.
- Large fleets.
- Railroad and mass transit maintenance.
- Marine.
- In plant oil distribution.

	N	IODELS				
PART No. APPLICATION PUMP TUBE TOTAL HEIGHT WEIGHT						
537 130	Universal stub pump	200 mm	716 mm	19 kg		

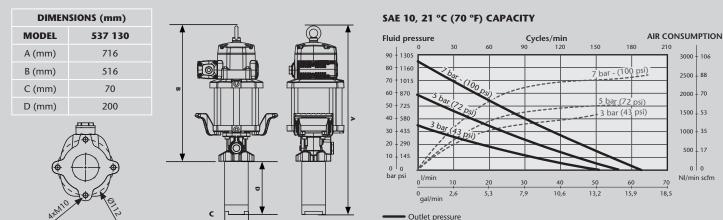
Double acting air operated moderate pressure and high delivery for very large installation with simultaneous operation outlets or when low air pressure would limit pump performances. Built in

port for optional pressure relief valve (PN 609 007). Flange mounted pump.

TECHNICAL DATA			
Pump pressure ratio	12:1		
Air pressure operating range	1,5 to 12 bar (20 to 170 psi)		
Air consumption <sup>(1)</sup>	1.150 NI (41 scfm)		
Maximum fluid outlet pressure	144 bar (2,040 psi)		
Air motor effective diameter	150 mm (6")		
Air motor stroke	100 mm (4")		
Delivery at 60 cpm	20 l/min (5.30 gal/min)		
Maximum free flow delivery	65 l/min (17 gal/min)		
Air inlet	1/2" BSP (F)		
Fluid inlet	1 1/2" BSP (F)		
Fluid outlet	3/4" BSP (F)		
Wetted and seal materials	Cast iron / Hard chromed steel / Steel / Polyurethane / NBR		
Noise level (2)	80 dB		

(1) Maximum air consumption with 5 bar air inlet pressure and 60 cpm.

(2) Maximum noise level measured at 1 m from the pump, 7 bar air pressure and free delivery.



Outlet pressure Air consumption

# **PUMPMASTER 45 AND 60 ACCESSORIES**

### HOSE CONNECTION KIT

### 539 009 Hose Connection kit for PM45 and PM60 oil pumps

Includes 1 m x 1/2" air hose (PN 248 018) with swivel elbow (PN 239 352), quick air coupler (PN 251 412), air nipple (PN 255 312), and 2 m x 3/4" oil hose (PN 362 302) with swivel elbow (PN 945 738).

PUMP BRACKETS

**360 132 Wall bracket**. For PM45 and PM60 universal stub pumps. **360 121 Floor bracket**. For PM45 and PM60 universal stub pumps.

BUNG ADAPTOR

### For use with PM45 10:1 pressure ratio pumps only

PM45 10:1 pumps are the only pumps with a 2" pump tube and therefore the only pumps that fit through 2" bung openings on drums and tanks. All other PM45 and PM60 pumps must be wall or floor mounted using an adequate bracket and suction accessories.

### 360 006 Bung adaptor

For PM45 10:1 pumps only.

### SUCTION ACCESSORIES

367 016 Suction assembly for 205 l drums and lbcs. For use with PM45 10:1 wall mounted universal stub pumps only.

It includes a 42 mm x 2 m suction tube with foot valve and 2 m x 3/4" hose.

**362 402 Suction hose 1.800 mm x 1-1/2**" **rubber connection hose.** 1-1/2" BSP (M) connection elbow on one side and 1-1/2" (M) straight connection on the other.

945 724 Connection adaptor, 1-1/2" BSP (MM).

945 737 Elbow, 1-1/2" BSP (FF).

PRESSURE RELEASE VALVES

**609 104 Bung adaptor** Adaptor for fixing tube 736 771 to a 2" bung opening.

**896 498 Suction tube** 1.000 x 1-1/2", 1-1/2" BSP (MF) connection threads.

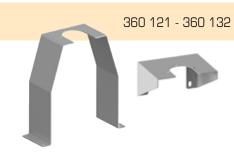
### **896 499 Suction tube** 1.250 x 1-1/2", 1-1/2" BSP (MF) connection threads.

Prevent damage caused by overpressure due to oil thermal expansion. **609 007 Pressure release valve.** Opening pressure approximate 60 bar. **609 008 Pressure release valve.** Opening pressure approximate 100 bar.



SAMOA





360 006



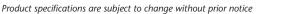
362 402

945 737

609 104

896 498 / 896 499

945 724



609 007

# SAMOA

360 120

360 108

360 132

# **OIL PUMP ACCESSORIES**

### PUMP BRACKETS

### PM2 AND PM4 PUMP BRACKETS

360 102 Wall bracket

360 120 Floor bracket

360 106 Bracket for fixing a pump and a hose reel on top of a 1.000 l IBC
Requires pump bracket 360 102 (not included).
360 107 Bracket for fixing a pump and a hose reel laterally on a 1.000 l IBC

Requires pump bracket 360 102 (not included). **360 108 Bracket for fixing a pump laterally on a 1.000 l IBC** Requires pump bracket 360 102 (not included).

### **PM35 PUMP BRACKETS**

**360 139 Wall bracket**, bung mount pump (2" F). **360 140 Wall bracket**, flange mount pump (4 x M8).

PM45 AND PM60 PUMP BRACKETS 360 132 Wall bracket 360 121 Floor bracket

### CONNECTION ADAPTERS AND VALVES

### CONNECTION ADAPTERS

**945 590**, 1/4" BSP (MM). **945 592**, 3/8" BSP (MM). **945 558**, 1/2" BSP (MM). **945 551**, 3/4" BSP (MM). **945 555**, 1" BSP (MM). **945 724**, 1 1/2" BSP (MM).

**945 681,** 1 1/2" BSP (M) - 1" BSP (M). **945 552** 1" BSP (M) - 3/4" BSP (M). **945 554,** 3/4" BSP (M) - 1/2" BSP (M). **945 557,** 1/2" BSP (M) - 3/8" BSP (M). **945 567,** 2" BSP (M) - 1 1/2" BSP (M).

**565**, 2" BSP (M) - 1" BSP (F). **513**, 1 1/4" BSP (M) - 3/4" BSP (F). **670**, 1" BSP (M) - 3/4" BSP (F). **900**, 3/4" BSP (M) - 1/2" BSP (F). **556**, 1/2" BSP (M) - 3/8" BSP (F).

**369 601**, 1/2" BSP (MM) 45° elbow. **945 572**, 3/4" BSP (MF) 90° elbow. **945 548**, 1/2" BSP (MM) 90° elbow. **945 738**, 3/4" BSP (M) - 3/4" BSP (F) elbow.

### LOW AND MEDIUM PRESSURE VALVES

**305**, 1/4" BSP (FF), 65 bar quarter turn valve. **320**, 3/8" BSP (FF), 65 bar quarter turn valve. **300**, 1/2" BSP (FF), 65 bar quarter turn valve. **303**, 3/4" BSP (FF), 40 bar quarter turn valve. **306**, 1" BSP (FF), 40 bar quarter turn valve. **312**, 1-1/2" BSP (FF), 25 bar quarter turn valve. **308**, 2" BSP (FF), 25 bar quarter turn valve.

### **HIGH PRESSURE VALVES**

**950 304**, 1/2" BSP (FF), 500 bar quarter turn valve. **950 328**, 3/4" BSP (FF), 400 bar quarter turn valve. **950 329**, 1" BSP (FF), 350 bar quarter turn valve.

### **AIR LINE SHUTOFF VALVES**

**950 302**, Needle air valve 1/4" BSP (FF). **950 321**, Air valve 1/4" BSP (FF). **950 318**, Air valve 3/8" BSP (FF). **950 319**, Air valve 1/2" BSP (FF).

### 362 104

950 302

### OIL HOSES

Manufactured in NBR with a steel reinforcement braid. With two swaged nuts and male-male adaptors on both ends.

362 100, 1 m x 1/2". Working pressure: 160 bar. Connection threads: 1/2" BSP (MM).
362 101, 1,5 m x 1/2". Working pressure: 160 bar. Connection threads: 1/2" BSP (MM).
362 102, 2 m x 1/2". Working pressure: 160 bar. Connection threads: 1/2" BSP (MM).
362 103, 3 m x 1/2". Working pressure: 160 bar. Connection threads: 1/2" BSP (MM).
362 104, 4 m x 1/2". Working pressure: 160 bar. Connection threads: 1/2" BSP (MM).

**362 300**, 1 m x 3/4". Working pressure: 100 bar. Connection threads: 3/4" BSP (MM). **362 301**, 1,5 m x 3/4". Working pressure: 100 bar. Connection threads: 3/4" BSP (MM). **362 302**, 1,8 m x 3/4". Working pressure: 100 bar. Connection threads: 3/4" BSP (MM). **362 303**, 3 m x 3/4". Working pressure: 100 bar. Connection threads: 3/4" BSP (MM).



360 102

360 139

945 557

950 306

950 304

a

# OIL PUMP ACCESSORIES

### AIR QUICK COUPLERS

### **Standard Series Quick Couplers.**

Manufactured in brass, with nickel plated body and stainless steel wear parts, Compatible with US MIL C4109 – ISO 6150 B12. Flow capacity: 1.000 I/min.

APPLICATION	THREAD	PART No.
PM2 pump	1/4" BSP (F)	253 114
PM4 and PM35 pumps	3/8" BSP(F)	253 138
PM45 and PM60 pumps	1/2" BSP (F)	253 112

### **Safety Quick Couplers**

One-step release and exhaust operation quickly vents system pressure allowing for a safe disconnect. Manufactured in stainless steel, nickel plated brass, NBR and TPE. Compatible with ISO 6150 B12. Flow capacity: 1,200 l/min.

APPLICATION	THREAD	PART No.
PM2 pump	1/4" BSP (F)	250 614
PM4 and PM35 pumps	3/8" BSP(F)	250 638
PM45 and PM60 pumps	1/2″ BSP (F)	250 612

### AIR NIPPLES

### Compatible with US MIL C4109 - ISO 6150 B12.

APPLICATION	THREAD	PART No.
PM2 pump	1/4" BSP (M)	259 014
PM4 and PM35 pumps	3/8" BSP(M)	259 038
PM45 and PM60 pumps	1/2" BSP (M)	259 012

### AIR TREATMENT UNITS

PART No.	THREAD	COMPONENT	APPLICATION
240 000	1/4" BSP (FF)	Combined air filter, regulator and lubricator	PM2 pumps
240 201		Combined air filter and regulator	
240 200		Air line regulator	
241 001	1/2" BSP (FF)	Combined air filter, regulator and lubricator	PM4 and PM35
241 501	with1/2" BSP(M) – 3/8" BSP(F) adaptors	Combined air filter and regulator	pumps
241 201		Air line regulator	
242 102	3/4" BSP (FF)	Combined air filter, regulator and lubricator	PM45 and PM60
242 302		Air filter	pumps
242 202		Air line regulator	

### AIR HOSES

PART No.	LENGTH	INT. DIAM.	CONNECTION THREADS	APPLICATION
246 006	0,6 m	1/4″ - 6 mm	1/4" BSPT (MM)	PM2 pumps
246 010	1,0 m	1/4″ - 6 mm	1/4" BSPT (MM)	
246 015	1,5 m	1/4" - 6 mm	1/4" BSPT (MM)	
247 706	0,6 m	3/8″ - 10 mm	3/8" x 1/2" BSPT (MM)	PM4 and PM35
247 710	1,0 m	3/8″ - 10 mm	3/8" x 1/2" BSPT (MM)	pumps
247 715	1,5 m	3/8″ - 10 mm	3/8" x 1/2" BSPT (MM)	
362 100	1,0 m	1/2" - 12 mm	1/2" BSPT (MM)	PM45 and PM60
362 101	1,5 m	1/2" - 12 mm	1/2" BSPT (MM)	pumps



# 240 000

246 010





253 114





# **OIL PUMP ACCESSORIES**

PUMP	PUMPM	ASTER 2	PUMPM	ASTER 4	PUMPM/	ASTER 35	PL	JMPMASTER	45	PUMPM	ASTER 60
RATIO	1:1	3:1	3:1	5:1	5:1	8:1	3:1	6:1	10:1	6:1	12:1
BUNG ADAPTOR	360 001	360 000	360 001	360 002	360 001	360 002	(1)	(1)	360 006	(1)	(1)
CONNECTION HOSE KIT	362 910	362 910	362 911	362 911	539 805	539 805	539 009	539 009	539 009	539 009	539 009
WALL MOUNTING BRACKET	360 102	360 102	360 102	360 102	360 139	360 139	360 1 32	360 132	360 132	360 132	360 132
FLOOR BRACKET	360 120	360 120	360 120	360 120	-	-	360 121	360 121	360 121	360 121	360 121
THERMAL RELIEF KIT	Not needed	609 007	609 007	609 007	609 007	609 008	609 007	609 008	609 008	609 008	609 008
AIR REGULATOR WITH GAUGE	240 200	240 200	241 201	241 201	241 201	241 201	241 201	241 201	241 201	241 201	241 201
AIR FILTER LUBRICATOR	240 500	240 500	241 501	241 501	241 501	241 501	241 501	241 501	241 501	241 501	241 501
FRL	240 000	240 000	241 001	241 001	241 001	241 001	241 001	241 001	241 001	241 001	241 001
AIRLINE SHUTOFF VALVE	950 302	950 321	950 318	950 318	950 318	950 318	950 319	950 319	950 319	950 319	950 319
FLUID SHUTOFF VALVE	950 303	950 303	950 303	950 303	950 303	950 303	950 303	950 303	950 328	950 303	950 328
SUCTION KIT (*)	367 000	367 000	367 000	367 000	367 006	367 006	(2)	(2)	367 016	(2)	(2)
QUICK AIR COUPLER	253 114	253 114	253 138	253 138	253 138	253 138	251 412	251 412	251 412	251 412	251 412
QUICK AIR CONNECTOR	259 014	259 014	259 038	259 038	259 038	259 038	255 312	255 312	255 312	255 312	255 312
AIR CONNECTION ACCESSORIES I.D.	1/4" - 6 mm	1/4" - 6 mm	3/8" - 8 mm	3/8" - 8 mm	3/8″ - 8 mm	3/8" - 8 mm	1/2" - 12 mm	1/2" - 12,5 mm	1/2" - 12,5 mm	1/2" - 12,5 mm	1/2" - 12,5 mm

OIL PUMPS MOUNTING ACCESSORIES QUICK REFERENCE CHART

(\*) Suction kit for 200 l drum. Pump bracket not included.
(1) Pump must be wall or floor mounted.
(2) SAMOA recommends using 1-1/2" x 2 m maximum length hose as suction kit. See page 25.

### PUMP INSTALLATION RECOMMENDATIONS

• Always use a ball valve between the tank outlet and the suction hose.

• Always use a ball valve between the pump outlet hose and the fluid distribution line.

SAMOA


# AIR OPERATED GREASE PUMPS AND KITS

AIR OPERATED GREASE PUMPS	30
PUMPMASTER 3 - 55:1 RATIO GREASE PUMPS	32
PUMPMASTER 35 - 60:1 RATIO GREASE PUMPS	34
PUMPMASTER 3 AND PUMPMASTER 35 ACCESSORIES	37
PUMPMASTER 45 - 25:1 RATIO GREASE PUMP	
PUMPMASTER 45 - 40:1 RATIO GREASE PUMPS	39
PUMPMASTER 45 - 70:1 RATIO GREASE PUMPS	40
PUMPMASTER 60 - 12:1 RATIO GREASE PUMP	41
PUMPMASTER 60 - 80:1 RATIO GREASE PUMPS	
PUMPMASTER 80 - 200:1 RATIO GREASE PUMPS	
PUMPMASTER 45 & 60 INSTALLATION KITS	44
SPECIALTY PUMPMASTER 60 GREASE PUMP KIT	.45
PUMPMASTER 80 - 50:1 TAIL GREASE PUMP KIT	.46
PUMPMASTER 45 & 60 GREASE PUMP KITS	
PUMPMASTER 35, 45 & 60 GREASE PUMP KITS	48
PUMPMASTER 45, 60 & 80 GREASE PUMP ACCESSORIES	49
GREASE PUMP ACCESSORIES	50









# **AIR OPERATED GREASE PUMPS**

SAMOA offers a range of high pressure and high delivery grease pumps to handle a wide variety of applications. This pump offering fits original container sizes, from small pails to drums, totes and speciality built tanks, and covers applications from mobile and portable units to large distribution systems.

SAMOA's grease pumps are designed to provide years of dependable service. The in-line balanced design assures maximum pump efficiency. All Samoa pumps have a double acting design, pumping product on both the upstroke and downstroke. An effective priming piston provides positive pump, even when used with high viscosity or tacky greases. A hardened foot valve minimizes pump damage due to dirt. A corrosion proof air motor design tolerates moisture in compressed air.

UTILITY PUMP

**HEAVY-DUTY** 

	PUMPMASTER 3 - 55:1	<b>PUMPMASTER 35 - 60:1</b>	
PUMP DESCRIPTION	Utility high pressure	Heavy-Duty high pressure	
SIMULTANEOUS OPERATION OUTLETS	1 No reels - mobile units	3	
MAX. LINE LENGTH	15 m - 50'	75 m - 250'	
APPLICATION	Agriculture Service shops Light Industrial	Heavy-Duty service shops Fleets Lube trucks Mining and construction In-plant Railroad and mass transit	

PUMP MASTER®

Maximum line length and number of simultaneous dispense points also depends on the line diameter, fluid viscosity and required delivery.



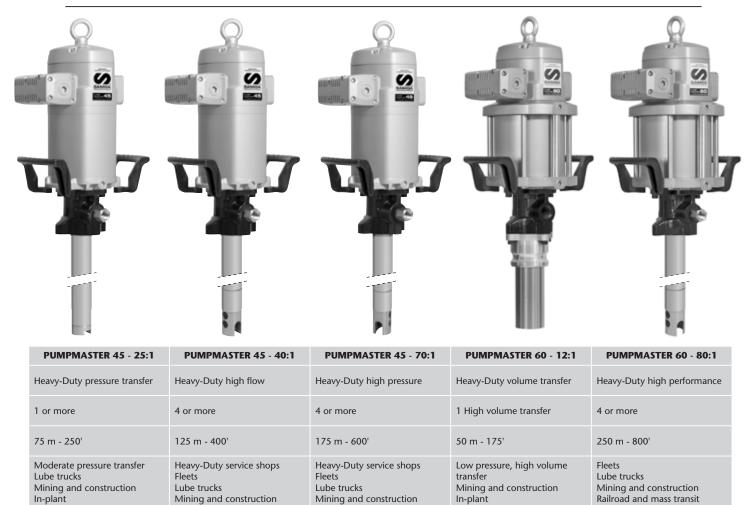


02

**GREASE PUMPS** 



**HEAVY-DUTY** 



Railroad and mass transit

In-plant

Marine

Railroad and mass transit

In-plant

Marine

Railroad and mass transit

In-plant

Marine



# PUMPMASTER 3 - 55:1 RATIO GREASE PUMPS

### 407 200

Light weight and effective high pressure delivery air operated pumps specially designed for use in mobile and portable greasing units. Pumps are available with four different suction tube lengths, to fit all commercial grease drums: 12,5 - 20 kg (35 lb), 50 kg (120 lb) and 185 kg (400 lb). They include a height adjustable 2" BSP (M) bung adaptor.



### **MARKETS SERVED**

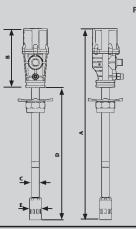
- Agriculture.
- Service shops.
- Light industrial.

MODELS							
PART No.	APPLICATION	PUMP TUBE HEIGHT	TOTAL HEIGHT	WEIGHT			
404 100	12,5 - 20 kg (40 lb) pails	410 mm	650 mm	3,5 kg			
405 100	<b>405 100</b> 50 kg (120 lb) drums		510 mm 710 mm				
407 200	<b>407 200</b> 50 kg (120 lb) drums		925 mm	4,3 kg			
409 200	185 kg (400 lb) drums	920 mm	1.120 mm	4,8 kg			
TECHNICAL DATA							
Pump pressure ratio		55:1					
Air pressure operating range		1,5 to 10 bar (20 to 14	1,5 to 10 bar (20 to 140 psi)				
Air consumption <sup>(1)</sup>		165 NL/min (5.8 scfm	165 NL/min (5.8 scfm)				
Maximum fluid outlet pressure		550 bar (7,700 psi)					
Air motor diameter		70 mm (2.75")					
Air motor stroke		35 mm (1.4")					
Delivery at 110	cpm	300 g/min (0.67 lb/m	300 g/min (0.67 lb/min)				
Maximum free	flow delivery (2)	540 g/min (1.2 lb/mir	540 g/min (1.2 lb/min)				
Air inlet		1/4" NPSM (F)	1/4" NPSM (F)				
Fluid outlet		1/4" NPSM (F)	1/4" NPSM (F)				
Wetted and seal materials		Steel / Zinc / NBR / PT	Steel / Zinc / NBR / PTFE				
Noise level (3)		92 dB	92 dB				

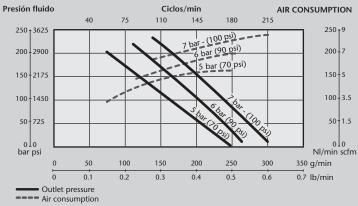
(1) Maximum air consumption with 6 bar air inlet pressure, NLGI-2 grease at 20 °C and 110 cpm.

(2) Maximum free delivery at 7 bar. NLGI-2 grease.
 (3) Maximum noise level measured at 1 m from the pump, 7 bar air pressure and free delivery.

DIMENSIONS (MM)						
MODEL	404 100	405 100	407 200	409 200		
А	610	710	925	1.120		
В	200	200	200	200		
С	26	26	26	26		
D	410	510	725	920		
E	38	38	38	38		



### NLGI-2, 68 °F (20 °C) CAPACITY CURVE



# **PUMPMASTER 3 - 55:1 RATIO GREASE PUMPS**

Mobile and portable units to fit 18, 20, 50 and 185 kg drums.



424 172 - 424 152

482 200

425 150.002

428 243

02 **GREASE PUMPS** 











Part No.	APPLICATION	PUMP	DRUM COVER	FOLLOWER PLATE	DELIVERY HOSE	GREASE GUN WITH Z-SWIVEL	TROLLEY
424 150	Mobile unit, 12,5 to 18 kg (1)	404 100	418 013	-	2 m x 1/4" 412 102	413 080	430 000
424 152	Mobile unit, 20 kg (1)	404 100	418 002	-	2 m x 1/4" 412 102	413 080	430 000
424 170	Portable unit, 12,5 to 18 kg (1)	404 100	418 013	-	2 m x 1/4" 412 102	413 080	-
424 170.800	Portable unit, 12,5 to 18 kg (1)	404 100	418 013	417 001	2 m x 1/4" 412 102	413 080	-
424 172	Portable unit, 20 kg (1)	404 100	418 002	-	2 m x 1/4" 412 102	413 080	-
424 172.710	Portable unit, 20 kg (1)	404 100	418 002	417 001	2 m x 1/4" 412 102	413 080	-
482 200	Mobile unit, 12,5 to 20 kg (2)	404 100	-	-	2 m x 1/4" 412 102	413 080	480 021
425 150	Mobile unit, 50 kg drum	407 200	418 004	-	3 m x 1/4" 412 103	413 080	431 000
425 150.002	Mobile unit, 50 kg drum	407 200	418 004	417 002	3 m x 1/4" 412 103	413 080	431 000
425 290	Mobile unit, 50 kg drum	407 200	418 004	-	2 m x 1/4" 412 102	413 080	430 000
482 500	Mobile unit, 50 kg drum (3)	407 200	-	-	3 m x 1/4" 412 103	413 080	480 050
428 243	Mobile unit, 185 kg drum	409 200	418 006	417 004	4 m x 1/4" 412 104	413 080	432 000
428 262	Stationary unit, 185 kg drum	409 200	418 006	417 004	4 m x 1/4" 412 104	413 080	-

(1) Includes carrying handle 741 602.(2) Shielded unit. Includes base with 4 castors.

(3) Shielded unit. Includes base with 2 wheels and 2 castors.

Not included options: 239 000: 1/4" BSP (MM) connection adaptor.

**240 500:** Air filter and pressure regulator, 0-12 bar, 1/4" BSP (FF). **417 001:** Follower plate 298 - 260 mm. For 12,5 and 18 kg pails.

**417 002:** Follower plate 370 - 330 mm. For 50 kg standard diameter drums. **417 003:** Follower plate 405 - 360 mm. For 50 kg large diameter drums.

- 417 005: Follower plate 340 300 mm. For 20 kg pails.

411 100: In-line grease meter for grease control gun.



# PUMPMASTER 35 - 60:1 RATIO GREASE PUMPS

### 530 610



### HEAVY-DUTY HIGH PRESSURE PUMPS

Heavy-Duty double acting pumps that combine high pressure (60:1 pressure ratio) and volume delivery. Recommended for use in distribution and greasing systems that include pipe lines, hose reels, etc. with up to 2 simultaneous use outlets even though the number of outlets in the system can be higher. Includes a height adjustable 2" BSPM bung adaptor.

**FLUIDS HANDLED** • Grease up to NLGI-2.

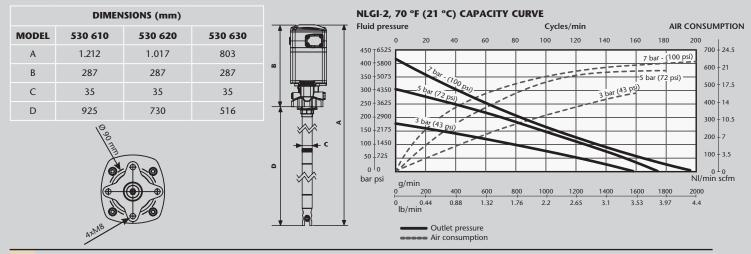
### **MARKETS SERVED**

- Heavy-Duty service shops.
- Fleet service.
- Lube trucks.
- Mining and construction. • Railroad and mass transit.
- In-plant.

MODELS						
PART No.	APPLICATION	PUMP TUBE HEIGHT	TOTAL HEIGHT	WEIGHT		
530 610	185 kg (400 lb) drum	925 mm	1.212 mm	11 kg		
530 620	50 kg (120 lb) drum	730 mm	1.017 mm	10 kg		
530 630	12,5 - 20 kg (40 lb) pails	516 mm	803 mm	9 kg		

TECHN	ICAL DATA
Pump pressure ratio	60:1
Continuous duty flow rate (1)	900 g/min (2 lb/min)
Maximum free flow	2 kg/min (4.4 lb/min)
Air pressure operating range	2 to 10 bar (20 to 145 psi)
Maximum outlet pressure	600 bar (8,700 psi)
Air motor effective diameter	80 mm (3.15")
Air motor stroke	80 mm (3.15")
Air consumption (2)	450 NI/min (15.9 scfm)
Air inlet	3/8" BSP (F)
Fluid outlet	3/8" BSP (F)
Wetted and seal materials	Cast Iron / Hard chromed steel / Steel / UHMWPE / NBR / PTFE / Viton
Noise level (3)	80 dB

(1) Delivery at 80 cycles per minute.
(2) Air consumption at 5 bar (70 psi) air pressure, NLGI-2 grease at 20 °C (68 °F) and 80 cpm.
(3) Noise level measured at 1 m (3') from the pump, 7 bar (100 psi) air pressure and free delivery.



## **PUMPMASTER 35 - 60 :1 RATIO GREASE PUMPS**





#### PUMPMASTER 35 - 60:1 RATIO PUMP KITS

**534 620 PumpMaster 35** - **60:1 ratio pump kit for 50 kg drums** Includes 60:1 ratio pump for 50 kg drums 530 620 with drum cover for 50 kg drum 418 004, follower plate for 50 kg drum 417 002 and hose connection kit 534 600.

#### 534 610 PumpMaster 35 - 60:1 ratio pump kit for 185 kg drums

Includes 60:1 ratio pump for 185 kg drums 530 610 with drum cover for 185 Kg drum 418 006, follower plate for 185 kg drums 417 004 and hose connection kit 534 600.



#### PUMPMASTER 35 - 60:1 RATIO PACKAGES FOR 185 KG, 50 KG DRUMS

	PUMP AND HOSE REEL PACKAGE FOR 185 KG DRUMS	MOBILE PACKAGE FOR 185 KG DRUMS	MOBILE PACKAGE FOR 50 KG DRUMS <sup>(1)</sup>	MOBILE PACKAGE FOR 50 KG DRUMS
PART No.	453 612	426 244	486 510	423 160
PUMP	530 610	530 610	530 620	530 620
DRUM COVER	418 006	418 006	-	418 016
FOLLOWER PLATE	417 004	417 004	-	-
HOSE CONNECTION KIT	534 600	-	-	
GREASE GUN WITH Z-SWIVEL	413 080	413 080	413 080	413 080
DELIVERY HOSE	15 m Hose reel 504 351	4 m x 3/8" 412 394	3 m x 3/8" 412 393	3 m x 1/4" 412 393
DRUM TROLLEY	-	432 000	480 050 (1)	431 000

(1) Shielded unit. Includes base with 2 wheels and 2 castors.

#### Not included options:

- **239 000:** 1/4" BSP (MM) connection adaptor.
- 240 500: Air filter and pressure regulator, 0-12 bar, 1/4" BSP (FF).
- **417 001:** Follower plate 298 260 mm. For 12,5 and 18 kg pails.
- **417 002:** Follower plate 370 330 mm. For 50 kg standard diameter drums.
- **417 003:** Follower plate 405 360 mm. For 50 kg large diameter drums.
- **417 005:** Follower plate 340 300 mm. For 20 kg pails.
- **411 100**: In-line grease meter for grease control gun.



## PUMPMASTER 35 - 60 :1 RATIO GREASE PUMPS

PUMPMASTER 35 - 60:1 RATIO PACKAGES FOR 20 & 18 KG PAILS

486 210 - 423 021



	MOBILE PACKAGE FOR 20 KG PAILS <sup>(1)</sup>	PORTABLE PACKAGE FOR 18 KG PAILS
PART No.	486 210	423 021
PUMP	530 630	530 630
DRUM COVER	-	418 013
FOLLOWER PLATE	-	417 001
HOSE CONNECTION KIT	-	-
GREASE GUN WITH Z-SWIVEL	413 080	413 080
DELIVERY HOSE	2 m x 3/8" 412 390	2 m x 3/8" 412 390
DRUM TROLLEY	480 021(1)	-

(1) Shielded unit. Includes base with 4 castors.

#### 424 062

**BREASE PUMPS** 



#### MOBILE EXTRUSION UNIT FOR 12-20 KG PAILS

Mobile unit specially designed for its use with hard to pump sticky and high viscosity greases (up to NLGI3). The pump's lower end is fixed to an inductor plate and the pump is mounted to a pneumatic piston that elevates the pump for replacing an empty pail. The pneumatic piston also acts when the pump is in use, pushing the inductor plate against the grease, aiding the pump prime, making possible to pump very high viscosity grease.

The unit includes a PM35 - 60:1 pressure ratio pump and it is mounted to a rolling base with 4 wheels, two of them with brake.

#### 424 062 Mobile extrusion unit

Includes 3 m high pressure hose and a grease control gun with Z-swivel and hydraulic nozzle. 424 063 Mobile extrusion unit

Same as model 424 062 but with no outlet hose and grease control gun.

#### Not included options:

239 001: 1/4" BSP (M) - 3/8" BSP (M) connection adaptor. 240 500: Air filter and pressure regulator, 1/4" BSP (FF). 360 111: Hose reel pivoting bracket. 360 127: Control gun holder and drip tray.

417 001: Follower plate 298 - 260 mm. For 12,5 kg and 18 Kg pails. 417 002: Follower plate 370 - 330 mm. For 50 kg standard diameter drums. 417 003: Follower plate 405 - 360 mm. For 50 kg large diameter drums. 417 005: Follower pate 340 - 300 mm. For 20 Kg pail. 411 100: In line grease meter for grease control gun.

Product specifications are subject to change without prior notice

## **PUMPMASTER 3 & 35 ACCESSORIES**



418 004 - 417 003 - 360 133

#### DRUM COVERS AND FOLLOWER PLATES

Standard duty drum covers. Very solid construction. With 2" BSP (F) bung opening.

PART No.	DRUM TYPE	DRUM EXT. Ø (MIN MAX.)
418 013	12,5 to 18 kg pails	265 - 310 mm
418 002	20 kg pails	285 - 330 mm
418 016	50 kg drums	350 - 395 mm
418 004	50 kg drums	360 - 405 mm
418 006	185 kg drums	565 - 610 mm

Standard duty follower plates eliminate air pockets and aid pump prime. Rubber flange minimizes waste. With handle for removing from empty drums.

PART No.	DRUM TYPE	DRUM EXT. Ø (MIN MAX.)
417 006	12,5 kg pails	230 - 260 mm
417 001	12,5 to 18 kg pails	260 - 298 mm
417 005	20 kg pails	300 - 340 mm
417 002	50 kg drums	330 - 370 mm
417 003	50 kg drums	360 - 405 mm
417 004	185 kg drums	550 - 590 mm

**360 133 Drum cover adaptor.** Allows to mount a bung fixed PM35 pump to a Heavy-Duty covers 418 026 and 418 017 (see page 46).

#### HOSE CONNECTION KIT

#### 534 600 Hose connection kit for Pump Master 35 grease pump only.

Includes 1 m x 3/8" air hose (PN 247 710) with 3/8" - 1/2" BSP (MM) connection threads, quick air coupler 251 438, air nipple 255 338, 1,5 m x 3/8" high pressure grease hose (412 392) with 3/8"-1/2" BSP (MM) connection threads.

AIR CONNECTION ACCESSORIES

See page 46 for air connection accessories.

DRUM TROLLEYS

**430 000 Trolley for 20 kg pails** Two wheel trolley with tubular frame for 20 and 50 kg drums.

431 000 Trolley for 50 and 20 kg drums
Four wheel trolley with tubular frame.
431 001 Trolley for 50 and 20 kg drums
Two wheel and two front rubber pads trolley with tubular frame.

480 050 Mobile protective drum cabinet, 50 kg 480 021 Mobile protective drum cabinet, 20 kg

#### 432 000 Trolley for 185 kg drum

Two solid rubber wheels and one swivelling rubber wheel with brake. A hose reel and a pump can be, mounted using optional bracket. **360 134 Pump bracket** 

For mounting a short pump to trolley 432 000. **360 135 Hose reel bracket** For mounting a hose reel to trolley 432 000.

#### 432 814 Heavy Duty trolley for 185 kg drum

Two 260 mm front tires and one swivelling solid rubber wheel with brake. A hose reel can be, mounted using optional bracket. **360 113 Hose reel bracket** 

For mounting a hose reel to trolley 432 814.







430 000 - 431 000 - 432 814 - 432 000



02

**GREASE PUMPS** 



## PUMPMASTER 45 - 25:1 RATIO GREASE PUMP

## 531 210



#### HEAVY-DUTY PRESSURE TRANSFER PUMP

Moderate pressure, high delivery double acting pumps for transfer of grease up to NLGI-2. Also recommended for use with low viscosity grease in centralized grease systems that do not require a very high pressure output and in large distribution systems of high viscosity oils.

Pumps are available with tube length to fit commercial 185 kg - 400 lb drums and they are available for cover mount to 185 kg - 400 lb open drums using a drum cover 418 017.

#### FLUIDS HANDLED

- Grease up to NLGI-2
- High viscosity oil.

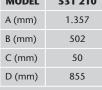
#### **MARKETS SERVED**

- Lube trucks.
- Mining and construction.
- In-plant.

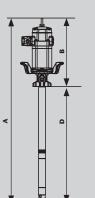
MODELS					
PART No. APPLICATION PUMP TUBE TOTAL HEIGHT HEIGHT WEIGHT					
531 210	185 kg (400 lb) drum	855 mm	1.357 mm	24 kg	
ΤΕCΗΝΙCΑΙ DΑΤΑ					

IECHNICAL DATA				
25:1				
6 kg/min (13.2 lb/min)				
16 kg/min (35.3 lb/min)				
1,5 - 14 bar (20 - 200 psi)				
350 bar (5,000 psi)				
115 mm (4.5")				
100 mm (4")				
1.340 NI/min (47 scfm)				
1/2" BSP (F)				
1/2" BSP (F)				
Cast Iron / Steel / Hard chromed steel / UHMWPE / NBR				
80 dB				

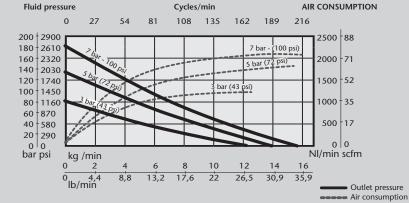
(1) Air consumption at 5 bar air pressure, NLGI-0 grease at 20 °C and 80 cpm.
(2) Noise level measured at 1 m from the pump, 7 bar air pressure and free delivery.







#### NLGI-0, 21 °C (70 °F) CAPACITY



Product specifications are subject to change without prior notice

## PUMPMASTER 45 - 40:1 RATIO GREASE PUMPS



531 410

#### HEAVY-DUTY HIGH FLOW PUMPS

High flow double acting pumps with high pressure delivery for use in lubrication systems that require a combination of high flow and pressure delivery. Pumps can be used with grease up to NLGI-2 viscosity. These pumps can be used in medium length systems that include simultaneous operation outlets.

Pumps are available for cover mount to 50 kg - 120 lb and 185 kg - 400 lb open drums and for horizontal and side mount on grease totes and bags.

#### **FLUIDS HANDLED**

• Grease up to NLGI-2.

#### **MARKETS SERVED**

- Heavy-Duty service shops.
- Fleets.
- Mining and construction.
- Railroad and mass transit.
- In-plant. • Marine.
- MODELS PUMP TUBE TOTAL APPLICATION WEIGHT PART No. HEIGHT HEIGHT 25 kg 531 410 185 kg (400 lb) drum 855 mm 1.357 mm 531 420 50 kg (120 lb) drum 650 mm 1.152 mm 22 kg 531 430\* 490 mm 992 mm Bulk tote 26 kg

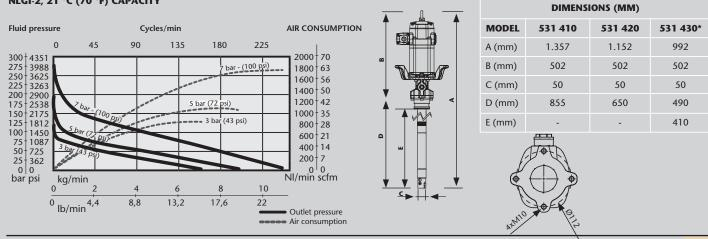
\* Includes adaptor 753 110 to fit a 3" cam-lock connector for use in totes and grease bags.

TECHNICAL DATA			
Pump pressure ratio	40:1		
Continuous duty flow rate	3,5 kg/min (7.5 lb/min)		
Maximum free flow	11 kg/min (24.3 lb/min)		
Air pressure operating range	1,5 - 14 bar (20 - 200 psi)		
Maximum outlet pressure	560 bar (8,000 psi)		
Air motor effective diameter	115 mm (4.5")		
Air motor stroke	100 mm (4")		
Air consumption <sup>(1)</sup>	750 NI/min (26.5 scfm)		
Air inlet	1/2" BSP (F)		
Fluid outlet	1/2" BSP (F)		
Wetted and seals materials	Cast Iron / Steel / Hard chromed steel / UHMW PE / NBR / PTFE		
Noise level (2)	80 dB		

(1) Air consumption at 5 bar air pressure, NLGI-2 grease at 20 °C and 80 cpm.
(2) Noise level measured at 1 m from the pump, 7 bar air pressure and free delivery.



#### NLGI-2, 21 °C (70 °F) CAPACITY





## PUMPMASTER 45 - 70:1 RATIO GREASE PUMPS

### 531 710

11111¢11111¢110

High pressure double acting pump for use in applications that require extra pressure output or when cold temperatures a low air pressure could limit pump performance. Pumps can be used with grease up to NLGI-2 viscosity. These pumps can be used in large distribution systems that include simultaneous operation outlets.

Pumps are available for cover mount to 50 kg - 120 lb and 185 kg - 400 lb open drum and for horizontal and side mount on grease totes and bags.

## **FLUIDS HANDLED**

• Grease up to NLGI-2.

#### **MARKETS SERVED**


- Heavy-Duty service shops.
- Fleets.
- Lube trucks.
- Mining and construction.
- Rail road and mass transit.
- In-plant.
- Marine.

MODELS					
PART No. APPLICATION PUMP TUBE TOTAL WEIGHT HEIGHT WEIGHT					
531 710	185 kg (400 lb) drum	855 mm	1.357 mm	25 kg	
531 720	50 kg (120 lb) drum	650 mm	1.152 mm	22 kg	
531 730*	Bulk tote	490 mm	992 mm	21 kg	

\* Includes adaptor 753 110 to fit a 3" cam-lock connector for use in totes and grease bags.

TECHNICAL DATA			
Pump pressure ratio	70:1		
Continuous duty flow rate	2 kg/min (4.5 lb/min)		
Maximum free flow	7,5 kg/min (16.5 lb/min)		
Air pressure operating range	1,5 - 7 bar (20 - 100 psi)		
Maximum outlet pressure	490 bar (7,000 psi)		
Air motor effective diameter	115 mm (4.5")		
Air motor stroke	100 mm (4")		
Air consumption <sup>(1)</sup>	925 NI/min (32.6 scfm)		
Air inlet	1/2" BSP (F)		
Fluid outlet	1/2" BSP (F)		
Wetted and seals materials	Cast Iron / Steel / Hard chromed steel / UHIMW PE / NBR / PTFE		
Noise level (2)	80 dB		

(1) Air consumption at 5 bar air pressure, NLGI-2 grease at 20 °C and and 80 cpm. (2) Noise level measured at 1 m from the pump, 7 bar air pressure and free delivery.



A (mm)

B (mm)

C (mm)

D (mm)

E (mm)

## PUMPMASTER 60 - 12:1 RATIO GREASE PUMP



532 130

#### HEAVY-DUTY VOLUME TRANSFER PUMP

Moderate pressure, very high volume double acting grease pump for use in transfer applications. These pumps can be used with all type of grease up to NLGI-2.

Pumps are available for horizontal mounting on grease totes and grease bags and they include an adaptor to fit a 3" Cam-Lock coupler. They can be used with 185 kg - 400 lb drums when mounted to air pneumatic inductor (see "Grease pump kits" section in this chapter.)

#### **FLUIDS HANDLED**

#### • Grease up to NLGI-2.

#### **MARKETS SERVED**

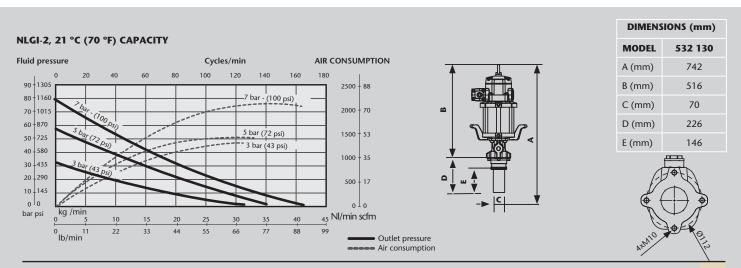
- Mining and construction.
- In-plant grease transfer.
- Rail road and mass transit.

MODELS					
PART No. APPLICATION PUMP TUBE TOTAL HEIGHT WEIGHT					
532 130*	Bulk tote	226 mm	742 mm	19 kg	
* Includes adaptor 753 110 to fit a 3" cam-lock connector for use in totes and grease bags.					

TECHNICAL DATA		
Pump pressure ratio	12:1	
Continuous duty flow rate	15 kg/min (33 lb/min)	
Maximum free flow	40 kg/min (88 lb/min)	
Air pressure operating range	1,5 - 7 bar (20 - 100 psi)	
Maximum outlet pressure	84 bar (1,200 psi)	
Air motor effective diameter	150 mm (6")	
Air motor stroke	100 mm (4")	
Air consumption <sup>(1)</sup>	1.100 NI/min (39 scfm)	
Air inlet	1/2" BSP (F)	
Fluid outlet	1" BSP (F)	
Wetted and seals materials	Cast Iron / Steel / Hard chromed steel / UHMWPE / NBR / PTFE / Polyurethane	
Noise level (2)	80 dB	



Air consumption at 5 bar air pressure, NLGI-2 grease at 20 °C and 60 cpm.
 Noise level measured at 1 m from the pump, 7 bar air pressure and free delivery.



#### Product specifications are subject to change without prior notice



## PUMPMASTER 60 - 80:1 RATIO GREASE PUMPS

Very high pressure and high volume delivery double acting pump for use in applications that require extra pressure and volume output and where cold temperatures or low air pressure could

limit pump performance. Pumps can be used with grease up to NLGI-2 viscosity. These pumps

**MARKETS SERVED** 

• In-plant.

• Fleets.

MODELS

**TECHNICAL DATA** 

80:1

• Lube trucks.

PUMP TUBE HEIGHT

855 mm

650 mm

2,5 kg/min (5.5 lb/min)

8 kg/min (17.6 lb/min) 1,5 - 7 bar (20 - 100 psi)

1.000 NI/min (35 scfm)

560 bar (8,000 psi)

150 mm (6")

100 mm (4")

1/2" BSP (F)

1/2" BSP (F)

80 dB

• Mining and construction.

• Railroad and mass transit.

TOTAL HEIGHT

1.371 mm

1.166 mm

Cast Iron / Steel / Hard chromed steel / UHMW PE / NBR / PTFE

WEIGHT

27 kg

24 kg

can be used in large distribution systems that include simultaneous operation outlets. Pumps are available for cover mount to 50 kg -120 lb and 185 kg - 400 lb open drum and for

HEAVY-DUTY HIGH PERFORMANCE PUMPS

APPLICATION

185 kg (400 lb) drum

50 kg (120 lb) drum

(1) Air consumption at 5 bar air pressure, NLGI-2 grease at 20 °C and 60 cpm.
 (2) Noise level measured at 1 m from the pump, 7 bar air pressure and free delivery.

side mount on grease totes.

**FLUIDS HANDLED** 

PART No.

532 820

Pump pressure ratio

Maximum free flow

Air motor stroke

Air inlet Fluid outlet

Noise level (2)

Air consumption (1)

Continuous duty flow rate

Air pressure operating range Maximum outlet pressure

Air motor effective diameter

Wetted and seals materials

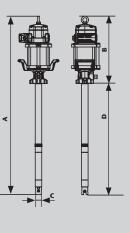
• Grease up to NLGI-2.

### 532 810

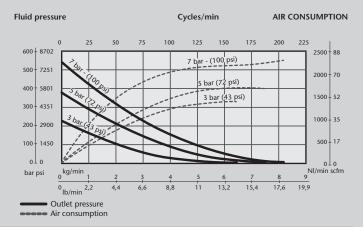


#### **DIMENSIONS (MM)** MODEL 532 810 532 820 A (mm) 1.371 1.166 B (mm) 516 516 50 C (mm) 50 D (mm) 855 650





#### NLGI-2, 21 °C (70 °F) CAPACITY



## 02 010

## PUMPMASTER 80 - 200:1 RATIO ULTRA HIGH PRESSURE GREASE PUMPS



6

6

533 911

#### HEAVY-DUTY ULTRA HIGH PRESSURE PUMP

Ultra high pressure double acting pump. 200:1 pressure ratio pump designed for use in oil and gas wells in wireline and plug valve applications.

- In wireline applications, these pumps are used to seal against the well external pressure, preventing the tube from collapsing as the well is perforated.
- In plug valve applications, these pumps pump heavy grease into "christmas tree valves", sealing any gas leak.

**FEATURES** 

#### **MARKETS SERVED**

**FLUIDS HANDLED** 

• Oil and gas.

### • 8" air motor effective diameter for maximum power.

- Well proven, no stall and no ice forming air motor.
- Reinforced construction, to stand up to 1.200 bar pressure.
- Special greases and sealants.
- Reliable fluid seals.Divorced designed with steel covers to protect pump rod from tough environment.

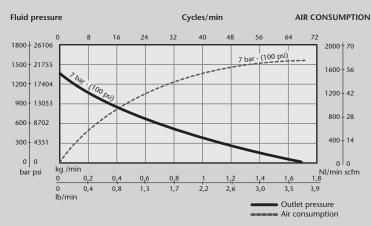
MODELS				
PART No. APPLICATION PUMP TUBE TOTAL WEIGHT HEIGHT WEIGHT				
533 911	185 kg (400 lb) drum. NPT connection.	855 mm	1.539 mm	59 kg
533 921	50 kg (120 lb) drum. NPT connection.	700 mm	1.384 mm	55 kg

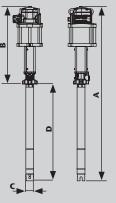
TECHNICAL DATA			
Pump pressure ratio	200:1		
Maximum free flow	1,7 kg/min (3,8 lb/min)		
Air pressure operating range	2 - 6 bar (30 - 90 psi)		
Maximum outlet pressure	1.200 bar (18,000 psi)		
Air motor effective diameter	200 mm (8")		
Air motor stroke	100 mm (4")		
Air consumption (1)	1.300 NI/min (46 scfm)		
Air inlet	3/4" NPT (F)		
Fluid outlet	Autoclave Engineers Medium Pressure Port for 9/16" Tube,13/16 - 16 Thread		
Wetted and seals materials	Carbon Steel / Cast Iron / Bronze / PEEK / Teflon®		
Noise level (2)	80 dB		

(1) Air consumption at 5 bar air pressure, NLGI-2 grease at 20 °C and 40 cpm.
 (2) Noise level measured at 1 m from the pump, 6 bar air pressure and free delivery.

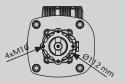
**WARNING:** SAMOA 8" 200:1 pumps deliver pressures up to 1.200 bar (18,000 psi) which is in excess of the rated capacity of the accessories normally used with lubrication equipment. These 200:1 pumps can only be used in permanently installed systems where the pump is connected directly to the piping with a proper rating for the application.

#### NLGI-2, 21 °C (70 °F) CAPACITY





DIMENSIONS (MM)				
MODEL 533 911 533 921				
A (mm)	1.540	1.390		
B (mm)	684	684		
C (mm)	70	70		
D (mm)	855	700		





## **PUMPMASTER 45 & 60 INSTALLATION KITS**

534 710

02

**GREASE PUMPS** 

### PUMPMASTER 45 INSTALLATION KITS

PM45 pump kits for 50 kg and 185 kg drums, totes and grease bins.

	KIT PART No.	PUMP	RATIO	COVER	FOLLOWER PLATE	CONNECTION KIT	CAMLOCK FEMALE	CAMLOCK MALE
50 KG DRUM MOUNTED	534 420	531 420	40:1	418 017	(1)	534 103	-	-
PUMP KIT	534 720	531 720	70:1	418 017	(1)	534 103	-	-
185 KG DRUM	534 410	531 410	40:1	418 026	417 009	534 103	-	-
MOUNTED PUMP KIT	534 710	531 710	70:1	418 026	417 009	534 103	-	-
	534 210	531 210	25:1	418 026	417 009	534 103	-	-
TANK SIDE	534 240	531 210	25:1	-	-	534 103	950 358	753 110
MOUNTED PUMP KIT	534 440	531 410	40:1	-	-	534 103	950 358	753 110
	534 740	531 710	70:1	-	-	534 103	950 358	753 110
TANK HORIZONTAL	534 441	531 430	40:1	-	-	534 103	950 358	(2)
MOUNTED PUMP KIT	534 741	531 730	70:1	-	-	534 103	950 358	(2)

(1) Use follower plate 417 010 or 417 011 as required. Follower plate not included. (2) Included with pump.

SAMOA recommends using an air filter and pressure regulator at the pump air inlet and a high pressure needle valve between the grease delivery hose and the grease distribution line.

#### PUMPMASTER 60 INSTALLATION KITS

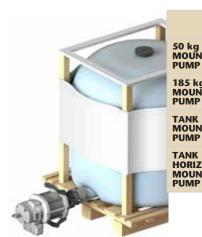
PM60 pump kits for 50 kg and 185 kg drums, totes and grease bins.

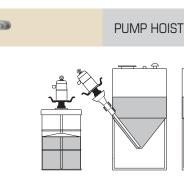
	KIT PART No.	PUMP	RATIO	COVER	FOLLOWER PLATE	CONNECTION KIT	CAMLOCK FEMALE	CAMLOCK MALE
DRUM NTED P KIT	534 820	532 820	80:1	418 017	(1)	534 103	-	-
kg DRUM NTED P KIT	534 810	532 810	80:1	418 026	417 009	534 103	-	-
K SIDE NTED P KIT	534 840	532 810	80:1	-	-	534 103	950 358	753 110
ZONTAL NTED P KIT	534 141	532 130	12:1	-	-	539 009	950 358	(2)

(1) Use follower plate 417 010 or 417 011 as required. Follower plate not included. (2) Included with pump.

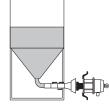
SAMOA recommends using an air filter and pressure regulator at the pump air inlet and a high pressure needle valve between the grease delivery hose and the grease distribution line.

534 141





DRUM MOUNTED PUMP



TANK SIDE TANK MOUNT HORIZONTAL MOUNT PUMP PUMP

Ģ

#### 391 022 Pump Hoist

Maximum utility air operated hoist lifts and lowers pumps, making drum changes easier, faster and safer. Hoist arm adjusts to fit different pump heights and swings a full 360°, serving one or more pumps. It can be used with 185 kg - 400 lb and 50 kg - 120 lb drums.

Maximum height raised: 2.630 mm. Minimum height lowered: 1.630 mm.

391 022

## **SPECIALTY PUMPMASTER 60 GREASE PUMP KIT**



#### PUMP SYSTEM WITH PNEUMATIC INDUCTOR FOR 185 KG DRUMS

534 321

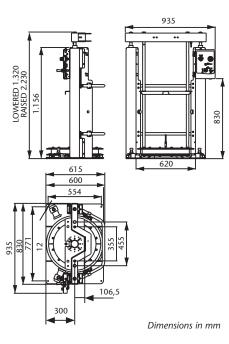


#### PumpMaster 60 - 3:1 pump system with pneumatic inductor for 185 kg drums

3:1 pressure ratio pump with a PM60 air motor for very high volume of grease through short hoses with a minimum I.D. of 1 1/2". Pump is mounted to an air operated double post inductor allowing the end user to empty a 185 kg drum in less than three minutes (NLGI-2 grease at 20 °C, 7 bar air inlet pressure and a 2" delivery hose).

The air operated inductor includes: A follower plate with double Buna-N lip seals, guide rods and drum retainers; On/Off control of the pump; Up/ Down control of the RAM for easy drum exchange; two independent air pressure regulators (one for the pump and the other one for the cylinders); Pump/Ram independent air pressure gauge; automatic empty drum pump shut-off safety feature; automatic vacuum release.

TECHNICAL DATA				
Pump + Power Ram assembly Part No.	534 321			
Pump pressure ratio	3:1			
Maximum free flow	150 Kg/min (330 lb/min)			
Continuous duty flow rate at 80 cpm	60 Kg/min (132 lb/min)			
Air pressure operating range	2 to 7 bar (30 to 100 psi)			
Maximum outlet pressure	21 bar (300 psi)			
Air motor effective diameter	150 mm (6")			
Air motor stroke	100 mm (4")			
Air consumption (1)	1.250 NI/min (44 scfm)			
Air inlet	1/2" BSP (F)			
Fluid outlet	2" BSP (F)			
Wetted and seal materials	Steel / Hard chromed steel / Zinc plated steel / Aluminum / PTFE / NBR / FKM / PU / Nickel plated aluminum			



(1) Air consumption at 5 bar air pressure, NLGI-2 grease at 20 °C and 60 cpm.

SAMOA recommends using an air filter and air pressure regulator at the pump air inlet. Use 1/2" air accessories to obtain pump maximum performance. For higher delivery, always use the shortest possible delivery hose with the largest i.d. possible.



## **PUMPMASTER 80 - 50:1 TAIL GREASE PUMP KIT**

544 950



#### Dimensions in mm

PUMP SYSTEM WITH PNEUMATIC INDUCTOR FOR 185 KG DRUMS

#### PumpMaster 80 - 50:1 pump system with pneumatic inductor for 185 kg drums

Air operated piston pump specially designed for pumping tail grease in tunnel boring machines.

#### MAIN FEATURES:

8" air motor diameter with 6" stroke

Maximum power for efficient material delivery. No stall, no ice formation, reliable air motor.

#### Long life seals

UHMWPE seals provide long life and trouble free operation

#### **Cast Iron pump body**

Maximum resistance against high pressure

#### Dynamic primer pump design

Divorced pump has a primer rod, provides positive priming of the heaviest pumpable materials.

#### Pump mounted on an air operated power ram.

Contributes to keep pump primed, minimizes waste and makes easier replacing empty drum

#### Power Ram includes:

- Double seal inductor plate
- On / Off control of the pump
- Up / Down control of the inductor plate
- Two independent air pressure regulators, one for the pump and the other for the inductor plate air cylinders.
- Pump / Inductor independent air pressure gauges
- Automatic empty drum shut off
- Automatic vacuum release when raising the inductor plate

TECHNICAL DATA				
Pump + Power Ram assembly Part No.	544 950			
Pump pressure ratio	50:1			
Maximum free flow	6 Kg/min (13.2 lb / min)			
Air pressure operating range	3 to 7 bar (40 to 100 psi)			
Maximum outlet pressure	350 bar (5,000 psi)			
Air motor effective diameter	200 mm (8")			
Air motor stroke	150 mm (6")			
Air consumption <sup>(1)</sup>	1.500 NI/min (53 scfm)			
Air inlet	3/4" BSP (F)			
Fluid outlet	1″ BSP (F)			
Wetted and seal materials	Carbon steel or zinc plating steel, Polyurethane, PTFE, Copper, Cast iron, UHMWPE			

(1) Air consumption at 7 bar air pressure, with tail sealing grease at 18 °C and 25 cpm.



Product specifications are subject to change without prior notice

## **PUMPMASTER 45 AND 60 GREASE PUMP KITS**



#### PUMP SYSTEMS WITH PNEUMATIC INDUCTOR FOR 185 KG DRUMS



PumpMaster 45 and PumpMaster 60 grease pumps mounted onto an air operated inductor plate for use with high viscosity, hard to pump greases directly from 185 kg drum.

When the double lip inductor plate is attached to the lower end of the pump tube, it exerts pneumatic, weight and atmospheric pressure on the material forcing pump priming. The inductor plate also serves as protection against contaminants and eliminates material waste.

There are two Power Ram models. The **BASIC Power Ram** includes:

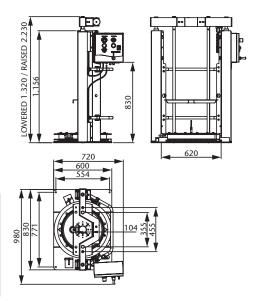
- Follower plate with double Buna-N lip seals guide rods
- Platform base with drum retainers.
- Controls for raising and lowering the inductor plate with pressure regulator.
- Ball valve for releasing the vacuum manually when the plate is removed from an empty drum.
- Pump adapter for fixing the pump to the follower plate

Pump air connection accessories are not included.

The AUTOMATIC Power Ram includes the same features as the Basic model plus:

- Pump air connection accessories.
- On / Off control of the pump.
- Up / Down control of the ram for easy drum exchange.
- Two independent air pressure regulators, one for the pump and the other for the power ram cylinders.
- Pump / Ram independent air pressure gauge.
- Automatic empty drum pump shut-off safety feature.
- Automatic Vacuum release.

PART No. BASIC POWER RAM	PART No. AUTOMATIC POWER RAM	PUMP
534 421.001	534 421	531 420 (PM45 - 40:1)
534 721.001	534 721	531 720 (PM45 - 70:1)
534 121.001	534 121	532 130 (PM60 - 12:1)
534 821.001	534 821	532 820 (PM60 - 80:1)







#### 534 611



## **PUMPMASTER 35, 45 AND 60 GREASE PUMP KITS**

PUMP SYSTEMS WITH PNEUMATIC PUMP HOIST AND GRAVITY INDUCTOR FOR 185 KG DRUMS

PumpMaster 35, PumpMaster 45 and PumpMaster 60 grease pumps mounted onto a gravity fed follower plate and an air operated pump hoist for use with 185 kg drums.

The air operated pump hoist lifts and lowers the pump, making drums changes easier, faster and safer. The pump lower end is rigidly fixed to a follower plate with a single rubber lip. The weight of the pump, pump bracket and follower plate plus the atmospheric pressure push the assembly against the fluid eliminating channelling and air pocket, keeping lubricant free from contaminants, minimizing waste and aiding pump priming.

#### 534 611

PM35 - 60:1 pump system with pump hoist and gravity follower plate for 185 kg drums. Includes pump 530 620 and hose connection kit Part No. 534 612.

#### 534 411

PM45 - 40:1 pump system with air operated double post inductor for 185 kg drums. Includes pump 531 410 and hose connection kit Part No. 534 414.

#### 534 711

PM45 - 70:1 pump system with air operated double post inductor for 185 kg drums. Includes pump 531 710 and hose connection kit Part No. 534 414.

#### 534 811

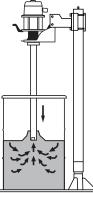
PM60 - 80:1 pump system with air operated double post inductor for 185 kg drums. Includes pump 532 810 and hose connection kit Part No. 534 414.



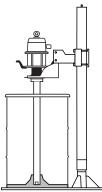
## **Option:** 399 101 Steel mounting plate for 185 kg drums

Includes drum retainers. Needs to be secured to the floor. Dimensions: 800 x 900 x 36 mm.

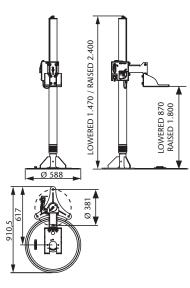




With inductor plate.



Inductor plates aid to minimize waste left in the drum.



Dimensions in mm

No inductor. Air pockets and channels can be formed.

Pump is permanently primed.



## PUMPMASTER 45, 60 & 80 GREASE PUMP ACCESSORIES AIR ACCESSORIES FOR GREASE PUMPS



### HEAVY DUTY DRUM COVERS



Covers are made from heavy steel gauge to withstand hard usage. Cover flange provides rigidity and maintains solid position on drum. Grease pump mounts in centre of cover with four screws.

PART No.	APPLICATION	MAX MIN. DRUM DIAMETER
FOR PM45 & PM60 PUMPS		
418 026	185 kg - 400 lb	620 - 580 mm
418 017	50 kg - 120 lb	395 - 350 mm
	FOR PM80 200:1	PUMPS
418 018	50 kg - 120 lb	395 - 350 mm
418 026	185 kg - 400 lb	620 - 580 mm

HEAVY DUTY FOLLOWER PLATES



Follower plates eliminate channeling and air pockets, keep lubricant free from contaminants, remove all grease from the drum and aid pump prime. HD follower plates are manufactured in galvanized steel and has a central part in aluminum that adjusts to the pump tube using O'ring to create a perfect seal.

PART No.	APPLICATION	MAX MIN. DRUM Ø
	/IPS	
417 009	185 Kg - 400 lb drums	590 - 550 mm
417 010	50 Kg - 120 lb drums	360 - 305 mm
<b>417 011</b> 50 Kg - 120 lb drums		370 - 330 mm
	PS	
417 016	50 Kg - 120 lb drums	370 - 330 mm
417 015	185 Kg - 400 lb drums	590 - 550 mm

#### AIR ACCESSORIES

PART No.	THREAD	COMPONENT	APPLICATION
	AIR TR	EATEMENT UNITS	
241 001	1/2" BSP (FF) with1/2" BSP(M) - 3/8" BSP(F) adaptors	Combined air filter, regulator and lubricator	
241 501		Combined air filter and regulator	PM35 pumps
241 201		Air line regulator	
242 102		Combined air filter, regulator and lubricator	PM45 & PM60
242 302	3/4" BSP (FF)	Air filter	pumps
242 202		Air line regulator	

PART No.	THREAD	APPLICATION			
	STANDARD SERIES QUICK COUPLERS				
253 138	3/8" BSP(F)	PM35 pumps			
253 112	1/2" BSP (F)	PM45 & PM60 pumps			
	SAFETY QUICK COUPLERS				
250 638	3/8" BSP(F)	PM35 pumps			
250 612	1/2" BSP (F)	PM45 & PM60 pumps			

PART No.	THREAD	APPLICATION	
AIR NIPPLES			
259 038	3/8" BSP(M)	PM35 pumps	
259 012	1/2" BSP (M)	PM45 & PM60 pumps	

FOR PM80 ACCESSORIES, PLEASE CONTACT YOUR AUHORISED DISTRIBUTOR.

-	240 000
Å,	1
1	117
Y	





259 012





- plate, d drum 02

**GREASE PUMPS** 

Allow to fix a 185 kg or a 50 kg drum to a lube truck bed when used together with drum covers 418 026 and 418 017.

#### 741 604 Hold down kit for 185 kg - 400 lb drums

For use with drum cover 418 026. 741 605 Hold down kit for 50 kg - 129 lb drums

For use with drum cover 418 017.

#### AIR AND GREASE CONNECTION KITS



**534 103** Includes 1 m x 3/8" air hose (PN 247 710) with 3/8" - 1/2" BSP (MM) connection threads, quick air coupler 251 438, air nipple 255 338, 1,5 m x 3/8" high pressure grease hose (412 392) with 3/8"-1/2" BSP (MM) connection threads. For use with all PM45 and PM60 grease pumps except with pump PM60 12:1 ratio grease pump.



Allow to fix a pump horizontally or vertically to grease bags, totes and other type of containers. **753 110 Male Cam-Lock adaptor** Fixes to the bottom end of the grease pump body. Fits any standard 3" female Cam-Lock connector. **950 358 Female Cam-Lock connector** 

**950 358 Female Cam-Lock connec** Connection thread 3" BSP (F).



## **OTHER GREASE PUMP ACCESSORIES GREASE PUMP ACCESSORIES RECAP**

#### **GREASE HOSES**

Manufactured in NBR with a high density steel reinforcement braid. With two swaged nuts and male-male adaptors on both ends.

412 101, 1 m x 1/4". Working pressure: 400 bar. Connection threads: 1/4" BSP (MM). 412 190, 1,5 m x 1/4". Working pressure: 400 bar. Connection threads: 1/4" BSP (MM). 412 102, 2 m x 1/4". Working pressure: 400 bar. Connection threads: 1/4" BSP (MM). 412 103, 3 m x 1/4". Working pressure: 400 bar. Connection threads: 1/4" BSP (MM). 412 104, 4 m x 1/4". Working pressure: 400 bar. Connection threads: 1/4" BSP (MM).

**412 391**, 1,5 m x 3/8". Working pressure: 330 bar. Connection threads: 1/4" - 3/8" BSP (MM). 412 392, 1,5 m x 3/8". Working pressure: 330 bar. Connection threads: 3/8" -1/2" BSP (MM). 412 390, 2 m x 3/8". Working pressure: 330 bar. Connection threads: 1/4" - 3/8" BSP (MM). 412 393, 3 m x 3/8". Working pressure: 330 bar. Connection threads: 1/4" - 3/8" BSP (MM). 412 394, 4 m x 3/8". Working pressure: 330 bar. Connection threads: 1/4" - 3/8" BSP (MM).

412 202, 1,8 m x 1/2". Working pressure: 275 bar. Connection threads: 1/2" BSP (MM). 412 203, 3 m x 1/2". Working pressure: 275 bar. Connection threads: 1/2" BSP (MM).

950 304	VALVES		
	The state of the s		AIR LINE SHUTOFF VALVES
	0	950 318	Air valve, 3/8" BSP (FF)
		950 319	Air valve, 1/2" BSP (FF)
	LOW AND MEDIUM PRESSURE VALVES		HIGH PRESSURE VALVES
950 305	1/4" BSP (FF), 65 bar quarter turn valve	950 304	1/2" BSP (FF), 500 bar quarter turn valve
950 320	3/8" BSP (FF), 65 bar quarter turn valve	950 328	3/4" BSP (FF), 400 bar quarter turn valve
950 300	1/2" BSP (FF), 65 bar quarter turn valve	950 329	1" BSP (FF), 350 bar quarter turn valve

#### GREASE PUMP MOUNTING ACCESSORIES QUICK REFERENCE CHART

PUMP	PUMPMASTER 3	PUMPMASTER 35		PUMPMASTER 45		PUMPMA	STER 60 <sup>(1)</sup>
RATIO	55:1	60:1	25:1	40:1	70:1	12:1	80:1
BUNG ADAPTOR	410 000	410 001	(2)	(2)	(2)	(2)	(2)
CONNECTION HOSE KIT	412 910	534 600	534 103	534 103	534 103	539 009	534 103
DRUM COVER 185 KG	418 006	418 006	418 026	418 026	418 026	N/A	418 026
DRUM COVER 50 KG	418 004	418 004	N/A	418 017	418 017	N/A	418 017
FOLLOWER PLATE 185 KG	417 004	417 004	417 009	417 009	417 009	N/A	417 009
FOLLOWER PLATE 50 KG	417 002	417 002	N/A	417 011	417 011	N/A	417 011
CAM-LOCK ADAPTOR	N/A	N/A	N/A	753 110 <sup>(3)</sup>	753 110 <sup>(3)</sup>	753 110 <sup>(3)</sup>	753 110(4)
CAM-LOCK CONNECTOR	N/A	N/A	N/A	950 358	950 358	950 358	N/A
AIR REGULATOR WITH GAUGE	240 200	241 201	241 201	241 201	241 201	241 201	241 201
AIR FILTER LUBRICATOR	240 500	241 501	241 501	241 501	241 501	241 501	241 501
FRL	240 000	241 001	241 001	241 001	241 001	241 001	241 001
AIRLINE SHUTOFF VALVE	950 321	950 319	950 319	950 319	950 319	950 319	950 319
FLUID SHUTOFF VALVE	950 304	950 304	950 328	950 304	950 304	950 328	950 304
AIR QUICK COUPLER	253 114	255 338	251 412	251 412	251 412	251 412	251 412
AIR QUICK CONNECTOR	259 014	251 438	255 312	255 312	255 312	255 312	255 312
AIR CONNECTION ACCESSORIES I.D.	1/4" - 6 mm	3/8" - 9,5 mm	1/2" - 12,5 mm	1/2" - 12,5 mm	1/2" - 12,5 mm	1/2" - 12,5 mm	1/2" - 12,5 mm

(1) PM60, 12:1 pump is only available for horizontal mount on tanks, totes and grease bags.

(2) Flange mounted pumps. No bung adaptor for fixing a pump to a cover.

(3) Included in short pumps for horizontal mount on tanks, totes and grease bags. Required for vertical mount on grease tanks (long pumps).

(4) For vertical mount on grease tanks only (long pumps).

412 103

12

**BREASE PUMPS** 

# AIR OPERATED PUMPS FOR OTHER SERVICE FLUIDS

DIAPHRAGM PUMP INTRODUCTION.	.52
DIRECTFLO® PUMP RANGE COMPARATIVE CHART	.53
DIRECTFLO® CUSTOM SERIES	54
DIRECTFLO® FUNCTION SERIES	.55
DIRECTFLO® PERFORMER SERIES	.59
DIAPHRAGM PUMPS ACCESSORIES.	.60
AIR OPERATED PISTON PUMPS FOR FLUIDS.	62









# INNOVATIVE TECHNOLOGIES CREATE THE DIFFERENCE

Conventional air operated diaphragm pumps pump the fluid around the outside of the pump and compressed air acts on the inside face of the diaphragms. In Directflo® pumps the fluid is pumped through the centre of the pump and compressed air acts on the outside face of the diaphragms.





#### Central flow technology

#### Α

#### FRICTIONLESS PIVOTING AIR VALVE

- High operational reliability.
- Variable flow rate and pressure by adjusting the air pressure.
- No stalling.
- No icing.
- Self-cleaning.
- Extremely fast switching between strokes reduces air consumption and minimizes pulsations.
- Enables a short stroke pump design, for long diaphragm life.
- Tolerates dry, damp, dirty or oily air.

#### В

#### BALL CHECK VALVES ADIACENT TO DIAPHRAGMS

- Very fast valve action, even with viscous fluids. Together with the high speed frictionless pivoting air valve, this enables a short stroke pump design, for long diaphragm life.
- Enables superior pump suction and thus improves overall pump performance.

## SUPERIOR ALL-ROUND **PUMPING PERFORMANCE**

- Significant dry suction lift eliminates self-priming issues.
- Discharge fluids at up to 8 bar (115 psi), to pump medium viscosity fluids even over long pipe runs and up to significant heights.
- Efficient compressed air usage.

#### С

#### **STRESS FREE DIAPHRAGM COUPLINGS**

- Nonrigid sliding couplings between push rod and diaphragms prevent diaphragm and push rod stress.
- Long leak free diaphragm life.
- Fast and easy diaphragm service.

#### D

#### SINGLE PART MOULDED PUMP BODY

- Minimizes energy losses within the pump.
- No leaks.
- Compact.

#### **FLANGE FASTENING PLATES**

- Pumps with plastic central bodies are fitted with load spreading stainless steel flange fastening plates.
- Reduces the risk of damage to plastic bodies when flange bolts are over tightened.
- Enhances sealing in the areas between flange bolts and so reduces the risk of flange leaks.



## **DIRECTFLO® PUMP RANGE COMPARATIVE CHART**

#### **FLUIDS HANDLED**

- Lubricants.
- Antifreeze.
- Windshield wash.
- Diesel.
- AdBlue<sup>®</sup> / DEF.
- Water.
- Waste fluids.
- Car and truck dealers.
- Construction, mining.
- Rail and mass transit.
- Lube trucks.
- Fleets.
- In-plant.
- Quick lubes.



POLYPROPYLENE PUMPS					
DIRECTFLO <sup>®</sup> SERIES	DC20	DF30	DF50	DF100	DP200
PUMP PRESSURE RATIO	1:1	1:1	1:1	1:1	1:1
MAXIMUM FREE DELIVERY <sup>(1)</sup>	20 l/min	38 l/min	50 l/min	100 l/min	200 l/min
DELIVERY PER STROKE APPROX.(1)	0,03 litres	0,07 litres	0,1 litres	0,25	0,50
DELIVERY PER CYCLE (2 X STROKES) <sup>(1)</sup>	0,06 litres	0,14 litres	0,20 litres	0,50	11
AIR PRESSURE OPERATING RANGE	1,5 to 7 bar	1,5 to 8 bar	1,5 to 8 bar	1,5 to 8 bar	1,5 to 8 bar
SOLIDS IN SUSPENSION MAXIMUM SIZE	2 mm	3 mm	3 mm	4 mm	6 mm
MAXIMUM DRY SUCTION HEAD <sup>(1)</sup>	2 m	4 m	6 m	4.5 m	5 m
MAXIMUM WET SUCTION HEAD <sup>(1)</sup>	7 m	8 m	8 m	7 m	8 m
WEIGHT	1,2 kg	1,9 kg	2,2 kg	5,1 kg	10,5 kg
FLUID INLET CONNECTION	Int.: 1/4" BSPP (F) Ext.: 3/4" NPT (M)	DF30: 1/2" BSP (F) DF30T: 2 x 3/8" BSP (F)	DF50: 1/2" BSP (F) DF50T: 2 x 3/8" BSP (F)	1" BSP (F)	DIN DN 25 and 1" ANSI flange
FLUID OUTLET CONNECTION	Int.: 1/4" BSPP (F) Ext.: 3/4" NPT (M)	1/2" BSP (F)	1/2" BSP (F)	1" BSP (F)	DIN DN 25 and 1" ANSI flange
AIR INLET CONNECTION	3/8" NPSM (F)	3/8" NPSM (F)	3/8" NPSM (F)	3/8" NPSM (F)	3/8" NPSM (F)

0

(1) Data measured with water, air inlet pressure 7 bar (100 psi), 20 °C (68 °F).



**ALUMINIUM PUMPS** 

	-	9		
DIRECTFLO <sup>®</sup> SERIES	DF50	DF100	DP200	DF250
PUMP PRESSURE RATIO	1:1	1:1	1:1	1:1
MAXIMUM FREE DELIVERY <sup>(1)</sup>	50 l/min	100 l/min	200 l/min	250 l/min
DELIVERY PER STROKE APPROX.(1)	0,1 litres	0,25	0,50	0,6
DELIVERY PER CYCLE (2 X STROKES) <sup>(1)</sup>	0,2 litres	0,5	11	1,2
AIR PRESSURE OPERATING RANGE	1,5 to 8 bar			
SOLIDS IN SUSPENSION MAXIMUM SIZE	3 mm	4 mm	6 mm	6 mm
MAXIMUM DRY SUCTION HEAD <sup>(1)</sup>	6 m	4,5 m	5 m	5 m
MAXIMUM WET SUCTION HEAD <sup>(1)</sup>	8 m	7 m	8 m	8 m
WEIGHT	3,5 kg	7,2 kg	11,5 kg	20 kg
FLUID INLET CONNECTION	1/2" NPSM (F)	1" BSP (F)	1" BSPP (F)	1 1/2" BSP (F) and DIN PN-10 flange
FLUID OUTLET CONNECTION	1/2" BSP (F)	1" BSP (F)	1" BSPP (F)	1 1/2" BSP (F) and DIN PN-10 flange
AIR INLET CONNECTION	3/8" NPSM (F)	3/8" NPSM (F)	3/8" NPSM (F)	1/2" NPSM (F)

(1) Data measured with water. air inlet pressure 7 bar (100 psi), 20 °C (68 °F).



556 115

## **DIRECTFLO® CUSTOM SERIES**

#### DC20 POLYPROPYLENE DIAPHRAGM PUMP. 20 L/MIN

Very compact and reliable polypropylene diaphragm pump for small volume transfer (20 l/min max.), dosing and spraying a variety of fluids. Polypropylene body and air motor, and PTFE diaphragms and check valve balls for wider chemical compatibility.

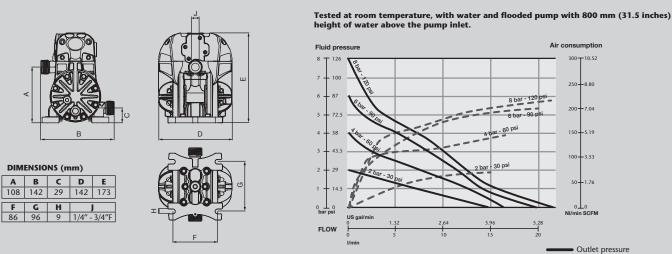
## FLUIDS HANDLED

- Antifreeze and antifreeze solutions
- Windshield wash solutions
- Detergents
- AdBlue<sup>®</sup>/DEF

#### **MARKETS SERVED**

- Service shops
- Car dealers
- In plant
- Agriculture

	MODELS									
PART No.	PUMP BODY	DIAPHRAGMS	BALLS	SEATS	OTHER WETTED MATERIAL	APPLICATIONS				
556 115	Polypropylene	PTFE	PTFE	Polypropylene	Viton®	Antifreeze and windshield wash solutions, detergents, AdBlue®/DEF				



Air consumption

Product specifications are subject to change without prior notice

03 OTHER FLUIDS PUMPS

54

## **DIRECTFLO® FUNCTION SERIES**



553 164 / 553 124

#### DF30 POLYPROPYLENE DIAPHRAGM PUMPS. 38 L/MIN

Very compact and reliable polypropylene diaphragm pumps for medium to small volume transfer (38 I/min max.), dosing, spraying and dispensing a variety of fluids.

Typical applications are transferring and dispensing windshield wash and antifreeze solutions, pure windshield wash and AdBlue<sup>®</sup>/DEF. ATEX approved pumps are available for use in potential explosive environments and with flammable fluids, like pure ethanol.

They can be used as stand-alone pumps for transfer applications or as systems pumps in small distribution systems that include hose reels.

Pumps with dual inlet are available for 1:1 ratio mixing of fluids with similar viscosities, like windshield wash or antifreeze with water. All dual inlet pumps have  $2 \times 3/8^{"}$  BSP (F) inlet.

#### FLUIDS HANDLED

- Antifreeze and antifreeze solutions
- Windshield wash and wind shield wash solutions
- Detergents
- AdBlue®/DEF
- Pure windshield wash and ethanol

#### **MARKETS SERVED**

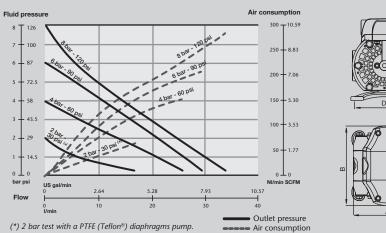
- Service shops
- Car and truck dealersIn plant
- Agriculture
- righteure

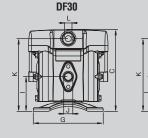


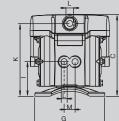
03

	MODELS										
PART No.	PUMP BODY	DIAPHRAGMS	BALLS	SEATS	OTHER WETTED MATERIAL	APPLICATIONS					
553 164	Polypropylene	Hytrel®	Hytrel®	Stainless steel	Viton®	Antifreeze and windshield wash solutions, AdBlue®/DEF					
553 162	Conductive Polypropylene	PTFE	PTFE	Stainless steel	Viton®	$\langle \widehat{\textbf{Ex}} \rangle$ ATEX pump for pure ethanol, pure windshield wash, detergents					
553 124	Polypropylene Dual inlet body	Hytrel®	PTFE	Stainless steel	Viton®	1:1 ratio water/windshield or antifreeze solutions					

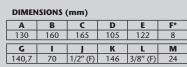
Tested at room temperature, with water and flooded pump with 800 mm (31.5 inches) height of water above the pump inlet.







DF30T



\* Diameter of the holes for fasteners in each of the four pump feet.

Product specifications are subject to change without prior notice



552 164 / 552 030

03

OTHER FLUIDS PUMPS



## **DIRECTFLO® FUNCTION SERIES**

#### DF50 POLYPROPYLENE AND ALUMINIUM DIAPHRAGM PUMPS. 50 L/MIN

Very compact and reliable diaphragm pumps for medium volume transfer (50 l/min max.), dosing, spraying and dispensing a variety of fluids.

POLYPROPYLENE PUMPS have a polypropylene air motor. Typical applications for these pumps are transferring and dispensing of windshield wash and antifreeze solutions, pure windshield wash and AdBlue®/DEF. ATEX approved pumps are available for use in potential explosive environments and with flammable fluids like pure ethanol.

ALUMINIUM PUMPS have an aluminium air motor. Typical applications for these pumps are transferring and dispensing of windshield wash and antifreeze solutions; lubricants and diesel; and waste oil evacuation.

They can be used as stand-alone pumps for transfer applications or as systems pumps in distribution systems that include hose reels.

Pumps with dual inlet are available for 1:1 ratio mixing of fluids with similar viscosities, like windshield wash or antifreeze with water. All dual inlet pumps have 2 x 3/8" BSP (F) inlet.

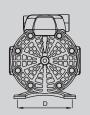
#### **FLUIDS HANDLED**

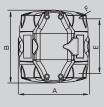
- Antifreeze and antifreeze solutions
- Windshield wash and wind shield wash solutions
- Pure windshield wash and ethanol
- Detergents
- AdBlue<sup>®</sup>/DEF
- Lubricants
- Waste oil

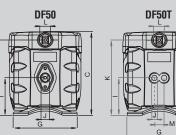
#### **MARKETS SERVED**

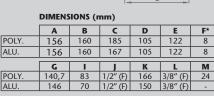
- Service shops
- Car and truck dealers
- In plant
- Agriculture • Lube trucks

	MODELS										
PART No.	PUMP BODY	DIAPHRAGMS	BALLS	SEATS	OTHER WETTED MATERIAL	APPLICATIONS					
552 164	Polypropylene	Hytrel®	Hytrel®	Stainless steel	Viton®	Antifreeze and windshield wash solutions, AdBlue®/DEF					
552 162	Conductive Polypropylene	PTFE	PTFE	Stainless steel	Viton®	$\langle \widehat{\textbf{Ex}} \rangle$ ATEX pump for pure ethanol, pure windshield wash, detergents					
552 124	Polypropylene Dual Inlet body	Hytrel®	PTFE	Stainless steel	Viton®	1:1 ratio water/windshield or antifreeze solutions					
552 010	Aluminium	Hytrel®	Acetal	Stainless steel	Viton®	Antifreeze and windshield wash solutions					
552 030	Aluminium	Buna-N	Buna-N	Stainless steel	-	Antifreeze solutions, lubricants, waste oil evacuation and transfer					



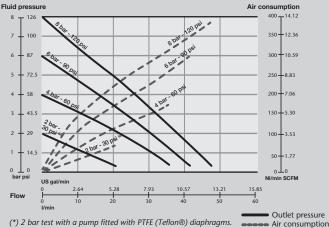






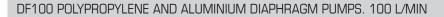
\* Diameter of the holes for fasteners in each of the four pump feet

## Tested at room temperature, with water and flooded pump with 800 mm (31.5 inches) height of water above the pump inlet.



Product specifications are subject to change without prior notice

## **DIRECTFLO® FUNCTION SERIES**



Very compact and reliable diaphragm pumps for medium to large volume transfer (100 l/min max.), dosing, spraying and dispensing a variety of fluids.

POLYPROPYLENE PUMPS have a polypropylene air motor. Typical applications for these pumps are transferring and dispensing of windshield wash and antifreeze solutions, pure windshield wash and AdBlue<sup>®</sup>/DEF. ATEX approved pumps are available for use in potential explosive environments and with flammable fluids like pure ethanol.

ALUMINIUM PUMPS have an aluminium air motor. Typical applications for these pumps are transferring and dispensing of windshield wash and antifreeze solutions; lubricants and diesel; and waste oil evacuation.

They can be used as stand-alone pumps for transfer applications or as systems pumps in distribution systems that include hose reels.

#### **FLUIDS HANDLED**

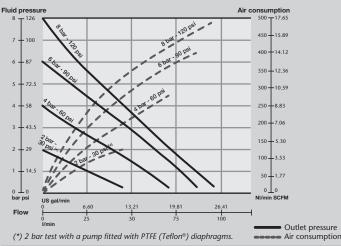
- Antifreeze and antifreeze solutions
- Windshield wash and wind shield wash solutions
- Pure windshield wash and ethanol
- Detergents
- AdBlue<sup>®</sup>/DEF
- Lubricants
- Waste oil
- Diesel

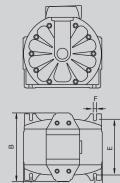
- MARKETS SERVED
- Service shops
- Car and truck dealers
- In plant
- Agriculture
- Lube trucks
- Mining and construction
- Railroad and mass transit

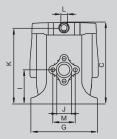


			e			
PART No.	PUMP BODY	DIAPHRAGMS	BALLS	SEATS	OTHER WETTED MATERIAL	APPLICATIONS
551 164	Polypropylene	Hytrel®	Hytrel®	Stainless steel	Viton®	Antifreeze and windshield wash solutions, AdBlue®/DEF
551 162	Conductive Polypropylene	PTFE	PTFE	Stainless steel	Viton®	$\langle Ex \rangle$ ATEX pump for pure ethanol, pure windshield wash, detergents
551 010	Aluminium	Hytrel®	Acetal	Stainless steel	Viton®	Antifreeze and windshield wash solutions
551 030	Aluminium	Buna-N	Buna-N	Stainless steel	-	Antifreeze solutions, lubricants, diesel, waste oil evacuation and transfer

## Tested at room temperature, with water and flooded pump with 800 mm (31.5 inches) height of water above the pump inlet.







#### DIMENSIONS (mm)

	Α	В	C	D	E	F*
POLY.	216	218	230	175	154	8
ALU.	216	189	227	175	154	9
	G	I	J	к	L	м
POLY.	184	94,5	1″ (F)	211,5	3/8" (F)	62
ALU.	184	94.5	1″ (F)	210	3/8″ (F)	62**

\* Diameter of the holes for fasteners in each of the four pump feet. \*\* Flange connection: 2 bolts - M 5 (41 mm between centres).

Product specifications are subject to change without prior notice

551 164 / 551 030



554 010

## **DIRECTFLO® FUNCTION SERIES**

#### DF250 ALUMINIUM DIAPHRAGM PUMPS. 250 L/MIN

Very reliable diaphragm aluminium pumps for large volume transfer (250 l/min max.), dispensing and evacuating a variety of fluids.

These pumps have an aluminium air motor. Typical applications for these pumps are transferring and dispensing of antifreeze solutions, lubricants and diesel, and waste oil evacuation.

They can be used as stand-alone pumps for transfer applications or as systems pumps in distribution systems that include hose reels.

# DIALER FLUIDS PUMPS

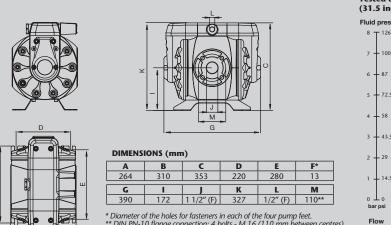
#### **FLUIDS HANDLED**

- Antifreeze and antifreeze solutions
- Lubricants
- Waste oilDiesel

#### **MARKETS SERVED**

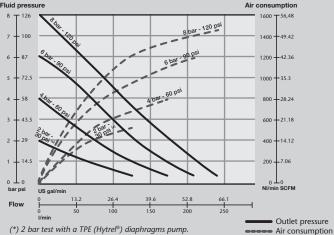
- Service shopsCar and truck dealers
- In plant
- Agriculture
- Lube trucks
- Mining and construction
- Railroad and mass transit

	MODELS										
PART No.	PUMP BODY	DIAPHRAGMS	BALLS	SEATS	OTHER WETTED MATERIAL	APPLICATIONS					
554 010	Aluminium	Hytrel®	Acetal	Stainless steel	Viton®	Antifreeze solutions					
554 030	Aluminium	Buna-N	Buna-N	Stainless steel	-	Antifreeze solutions, lubricants, diesel, waste oil evacuation and transfer					



Diameter of the holes for fasteners in each of the four pump feet.
 DIN PN-10 flange connection: 4 bolts - M 16 (110 mm between centres).
 ANSI B16.5 150 lb flange connection: 4 bolts - UNC 1/2" - 13 (98,4 mm between centres).

Tested at room temperature, with water and flooded pump with 800 mm (31.5 inches) height of water above the pump inlet.

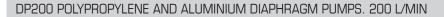


Product specifications are subject to change without prior notice



۵

## **DIRECTFLO® PERFORMER SERIES**



Very reliable diaphragm polypropylene or aluminium pumps for large volume transfer (200 l/min max.), dosing, and dispensing a variety of fluids.

POLYPROPYLENE PUMPS have a polypropylene air motor. Typical applications for these pumps are transferring and dispensing of windshield wash and antifreeze solutions and AdBlue®/DEF.

ALUMINIUM PUMPS have an aluminium air motor. Typical applications for these pumps are transferring and dispensing of antifreeze solutions, lubricants and diesel, and waste oil evacuation.

They can be used as stand-alone pumps for transfer applications or as systems pumps in distribution systems that include hose reels.

Pump inlet and outlet ports can be mounted in different positions for increased installation versatility.

#### **FLUIDS HANDLED**

- Antifreeze and antifreeze solutions
- AdBlue® / DEF

555 030

- Lubricants
- Waste oil
- Diesel

- **MARKETS SERVED**
- Service shops
- Car and truck dealers
- In plant • Agriculture
- Lube trucks
- Mining and construction • Railroad and mass transit

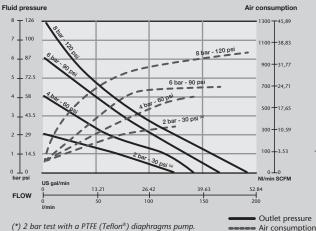
Buna-N

Acetal

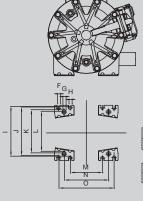
MODELS OTHER WETTED MATERIALS PART No. PUMP BODY DIAPHRAGMS BALLS SEATS **APPLICATIONS** Viton<sup>®</sup>, Hytrel® 555 164 Antifreeze and windshield wash solutions, Ad Blue<sup>®</sup>/DEF. Polypropylene PTFE Polypropylene Stainless steel Viton<sup>®</sup>, Stainless steel Antifreeze solutions 555 010 Aluminium Hytrel® Hytrel® Acetal

## Tested at room temperature, with water and flooded pump with 800 mm (31.5 inches) height of water above the pump inlet.

Buna-N

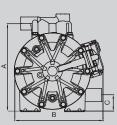


(\*) 2 bar test with a PTFE (Teflon®) diaphragms pump.



Stainless steel

Lubricants, diesel, waste oil evacuation and transfer



DIMENSIONS (mm)

	Α	В	С	D	E	F	G/H
POLY.	311	320	60	295	364	9	
ALU.	278	280	52	281	308	9	10
	1		K	L	M	N	0
POLY.	1	J	К	L 154	M	<b>N</b> 175	0

# 555 164 / 555 030

Product specifications are subject to change without prior notice

Aluminium





## **DIAPHRAGM PUMP ACCESSORIES**

#### DIAPHRAGM PUMP WALL BRACKETS



360 101

## **360 100** Wall bracket for DF30 and DF50 pumps.

360 101 Wall bracket for DF100 pumps.

360 142 Wall bracket for DP200 pumps.

**360 144** Wall bracket for DF250 pumps.

### DIAPHRAGM PUMP SUCTION KITS FOR WATER BASED FLUIDS



For use with 205 l drums or 1.000 l IBCs. Not for use with lubricants.

#### 367 020 Suction kit for DF30 and DF50

**pumps.** Includes  $1,5 \text{ m} \times 1/2^{"}$  EPDM suction hose, foot valve with filter and two  $1/2^{"}$  BSP (M) hose barb connector with clips.

#### 367 021 Suction kit for DF100 and DP200

**pumps.** Includes 1,5 m x 1" EPDM suction hose, foot valve with filter and two 1" BSP (M) hose barb connector with clips.



558 338



#### 558 338 Pump silencer.

When placed at the pump air exhaust port instead of the standard air muffler, it reduces the pump noise level below 70 dB.



For use with 205 l drums or 1.000 l IBCs.

#### 367 005. Suction kit for DF100 and DF50 pumps.

Includes metal suction tube with foot valve and bung adaptor. 1,20 m suction tube and 2 m suction hose. Includes a  $3/4" \times 1"$  MM and a  $3/4" \times 1/2"$  MM connection adaptor for connecting to a DF100 or a DF50 pump.

DIAPHRAGM PUMP SUCTION KITS FOR LUBRICANTS

#### 367 007 Suction kit for DF250 and DP200 pumps.

Includes 1,20 m x 1" metal suction tube with foot valve and bung adaptor and elbow for connecting to a 2 m x 1" M suction hose.

#### DIAPHRAGM PUMP SUCTION KITS FOR WASTE FLUIDS



#### 367 022 Suction kit for DF50 pumps.

Includes 3/4" hydraulic connector,  $1.5 \text{ m} \times 3/4"$  suction hose, Y-strainer and connecting adaptors for mounting the assembly to a DF50 aluminium pump.

#### 367 023 Suction kit for DF100 and DP200 pumps.

Includes 3/4" hydraulic connector, 1,5 m x 1" suction hose, Y-strainer and connecting adaptors for mounting the assembly to a DF100 or a DP200 aluminium pump.



#### PRESSURE RELIEF VALVES

362 925

When connected to the pump outlet, it helps to prevent damage in the pump and in the distribution line caused by overpressure due to thermal expansion of the fluid.

**362 925, 1/2" Pressure relief valve.** For DF30 and DF50 diaphragm pumps. Opens at approx. 18 bar. Includes valve, 1 m x 1/4" transparent hose and 1/2" adaptor.

**362 927, 1" Pressure relief valve.** For DF100, DF250 and DP200 diaphragm pumps. Opens at approx. 10 bar. Includes valve, 1 m x 1/4" transparent hose and 1" adaptor.

## **DIAPHRAGM PUMP ACCESSORIES**



## DIAPHRAGM PUMP AIR CONNECTION KITS



Air connection kits include an air pressure regulator for adjusting pump speed.

PART No.	362 920	362 921	362 928	
APPLICATION	DF30, DF50, DF100	DP200	DF250	
AIR QUICK COUPLER	1/4″ BSP (F)	3/8″ BSP (F)	3/8" BSP (F)	
	253 114	253 138	253 138	
AIR QUICK NIPPLE	3/8″ BSP (M)	3/8" BSP(M)	1/2" BSP (M)	
	259 038	259 038	259 012	
AIR HOSE	1 m x 1/4″	1 m x 3/8″	1 m x 3/8″	
	246 010	247 710	247 710	
AIR PRESSURE REGULATOR	1/4" BSP (FF)	1/2″ BSP (FF)	1/2" BSP (FF)	
	240 200	240 201	240 201	
CONNECTION ADAPTOR	1/4" x 3/8" BSP (MM)	1/2" x 3/8" BSP (MM)	1/2" x 3/8" BSP (MM)	
	239 001	239 003	239 003	
AIR VALVE	3/8″ BSP (FF)	3/8″ BSP (FF)	3/8" BSP (FF)	
	950 318	950 318	950 318	

### AIR BLEEDING VALVES

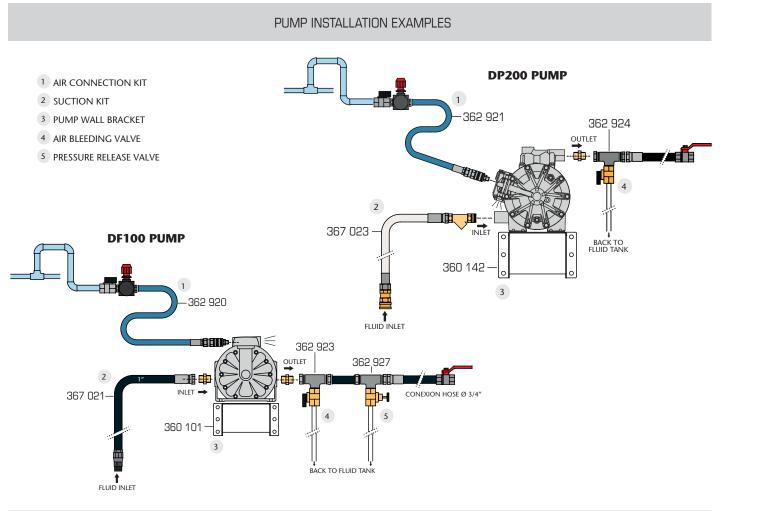


When connected to the pump outlet, it helps to eliminate the air trapped in the pump and in the suction line aiding pump prime.

**362 922, 1/2" Air bleeding valve.** For DF30 and DF50 diaphragm pumps.

**362 923, 3/4" Air bleeding valve.** For DF100 diaphragm pumps.

**362 924, 1" Air bleeding valve.** For DF250 and DP200 diaphragm pumps.



DTHER | PUMPS



## **AIR OPERATED PISTON PUMPS FOR FLUIDS**

S HAN

2







PUMP MASTER®

	PUMPMAST	PUMPMASTER 4	
	NICKEL PROTECTED PUMP	STAINLESS STEEL PUMP	STAINLESS STEEL PUMP
PART NO.	332 120	331 120	333 120
РИМР ТҮРЕ	Universal stub pump	Universal stub pump; divorced	Universal stub pump; divorced
PUMP PRESSURE RATIO	1:1	1:1	3:1
EFFECTIVE AIR PISTON DIAMETER	35 mm (1 1/2" )	35 mm (1 1/2" )	60 mm (2 1/2" )
PISTON STROKE	75 mm (3" )	75 mm (3" )	75 mm (3" )
AIR PRESSURE OPERATING RANGE	1,5 to 10 bar (20 to 145 psi)	1,5 to 10 bar (20 to 145 psi)	1,5 to 10 bar (20 to 145 psi)
AIR INLET	1/4" BSP (F)	1/4" BSP (F)	3/8" BSP (F)
FLUID INLET	1" BSP (F)	1" BSP (F)	1" BSP (F)
FLUID OUTLET	3/4" BSP (F)	3/4" BSP (F)	3/4" BSP (F)
<b>DELIVERY AT 100 CYCLES PER MINUTE</b>	13,5 l/min - 3.6 gal/min	25 l/min - 6.6 gal/min	25 l/min - 6.6 gal/min
MAXIMUM FREE DELIVERY	55 l/min - 14.5 gal/min	38 l/min - 10 gal/min	40 l/min - 10.6 gal/min
WETTED MATERIALS	Nickel coated aluminium and steel, stainless steel, acetal, NBR, polyurethane	PTFE, Viton®, stainless steel	PTFE, Viton®, stainless steel
HEIGHT ADJUSTABLE BUNG ADAPTOR	Included	Included	Included

Air Operated Piston Pumps for Fluids accessory: P.N. **331 110.002**, PVC suction tube for 205 l drums.


#### 351 121

#### SPECIALITY PUMP

**351 121 PumpMaster 2, 1:1 pressure ratio suction pump** PumpMaster pump with 1:1 ratio with a modified air valve to allow a lower upward movement of the piston to improve pump suction capacity and avoid pump cavitation when suctioning fluids like waste oil through small diameter suction canes.

# HOSE REELS

HOSE REEL MOUNTING RECOMMENDATIONS	34
RM-12 DOUBLE PEDESTAL DOUBLE ARM HOSE REELS.	35
RM-12S SINGLE ARM ALUMINIUM HOSE REELS	36
RM-12CLX ENCLOSED HOSE REELS	37
RM-12CL INDIVIDUALLY ENCLOSED HOSE REELS	38
RM-12L HEAVY DUTY HOSE REELS 6	
RM-34 HEAVY DUTY HOSE REELS	70
RM-100 HEAVY DUTY LARGE CAPACITY HOSE REELS	71
RM-150 HEAVY DUTY LARGE DELIVERY HOSE REELS	72
COMPACT REELS FOR AIR AND CABLE	
HOSE REEL ACCESSORIES	74





SAMOA hose reels, used around the world, are designed to be premium quality fluid reels. Hose reels are adaptable to wall, floor or ceiling mounting, individually or in banks. They are available for high, medium and low pressure applications. Different hose capacities for maximum flexibility in selecting a hose reel assembly to match any specific need. SAMOA hose reels are designed with non-restrictive fluid passages and the right hose diameter for each application to provide the quickest material delivery.

SAMOA hose reels are spring-powered and self-retracting; a latch locks the reel at desired length and a slight pull releases latch, and the hose retracts smoothly onto reel. Hose guide arm can be placed in different positions to accommodate any method of mounting and allow hose to be automatically removed or retracted without kinking, reducing strain on hose and minimizing the possibility of hose damage.



COMPRESSED AIR • WATER • DIESEL • LUBRICANTS • ANTIFREEZE • WINDSHIELD WASH • GREASE • AdBlue®

## ADVANTAGES OF THE USE OF HOSE REELS

- Increased productivity.
- Reduced wear and increased life of hoses.
- Simple hose handling and storage.
- Lower risk of accidents as hose reels keep hoses out of the floor.
- Work environment improvement.

### **ALL SAMOA REELS HAVE**

- Superior power spring life. Special fatigue resistant steel spring guarantees long life and trouble free operation and provides even tension at every point, when pulling or retracting hose.
- Heavy duty ratchet, with large effective radial latching area for an easier and user-friendly operation.
- Metal arms, enclosures, base and spool are epoxy powder coated for increased wear resistance.
- SAMOA only uses high quality hoses, specially formulated for use in hose reels.

## **HOSE SPECIFICATIONS**

**Compressed air, low pressure water** - SBR black rubber with single textile reinforcement braid and zinc plated fittings.

**Oil, antifreeze solutions** - NBR black rubber with single steel reinforcement steel braid and zinc plated fittings.

**High pressure grease** - NBR black rubber with single steel reinforcement high density braid and zinc plated fittings.

Windshield wash solutions, AdBlue®/DEF - EPDM hose with single textile reinforcement braid and stainless steel fittings.

High pressure water: SBR black rubber with single steel reinforcement braid and zinc plated fittings.

## **HOSE REEL MOUNTING RECOMMENDATIONS**

- Install reels as high as possible when mounted to wall or ceiling. Minimum height from the lowest reel point to the floor must be 2,5 m (8').
- Always avoid lateral pulls of hose. In case they cannot be avoided, and for single reel installations, use a pivoting bracket.
- Hose reels allow positioning the hose outlet in different positions. Always choose the one that allows a tangential unwind of the hose.
- A shut off valve shall be installed at the inlet hose to allow the isolation of each reel for service purposes.

Π4



#### **10 METERS MAXIMUM HOSE CAPACITY**

501 200

#### Full metal hose reels, can handle up to 10 m x 1/2" hose.

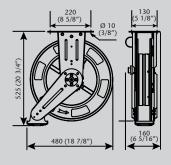
- **FLUIDS HANDLED** • Air.
- Water.
- Antifreeze Solutions.
- Synthetic and Mineral Oils.
- Grease.

#### **MARKETS / APPLICATIONS**

- Car and truck dealers.
- Service shops.
- General manufacturing.
- Service stations.
- Quick lubes.

#### MOUNTING

- Floor.
- Wall.
- · Ceiling.
- Tank.



Dimensions mm (inches)



- Fatigue resistant steel spring for years of durable performance and even load when pulling and recoiling the hose.
- Full metal double pedestal arm construction, epoxy powder coated for increased wear resistance.
- Forged brass shaft ensures a leak free operation.
- Hose reels with hose include 0,8 m inlet hose.

PART No.	BARE REEL	HOSE IN Ø	HOSE LENGTH	CONNECTING HOSE INLET	DELIVERY HOSE OUTLET	PRESSURE RATING	WEIGHT (With hose)				
	AIR / WATER / ANTIFREEZE SOLUTIONS										
501 100	501 198	3/8"	10 m	1/2" BSP (M)	1/4" BSPT (M)	15 bar	17,9 kg				
		I	MINERAL A	ND SYNTHETIC LU	BRICANTS						
501 200	501 298	1/2"	10 m	1/2" BSP (M)	1/2" BSP (M)	160 bar	20 kg				
GREASE											
501 300	501 398	1/4"	10 m	1/2" BSP (M)	1/4" BSP (M)	350 bar	19,2 kg				

Bare reels include hose stopper, swivel and connection adaptors.



Reel with arms in ceiling mounting position.



## **RM-12S SINGLE ARM ALUMINIUM HOSE REELS**

#### 506 202

#### **15 METERS MAXIMUM HOSE CAPACITY**

Aluminium base and arms with composite spool hose reels, can handle up to 15 m x 1/2" hose.



- Aluminium base and guide arm provide the rigidity to withstand the most demanding applications while offering a reduced weight for easy installation.
- Fatigue resistant steel spring for years of durable performance and even load when pulling and recoiling the hose.
- Full port shaft and swivel for no restrictions.
- Spool mounted on two permanent lubricated and sealed ball bearings to reduce torgue load on spring for smooth retraction and longer life.
- Large effective radial latching area for easier operation.
- Six roller guide outlet prevents hose pinching and reduces friction.
- Hose guide arm can be placed in different positions to accommodate any method of mounting.
- Hose reels with hose include 0,8 m inlet hose.



Reel with arms in ceiling mounting position.

#### **FLUIDS HANDLED**

- Air.
- Water.
- Antifreeze and Windshield Wash Solutions.
- High Pressure Hot Water.
- Synthetic and Mineral Oils.
- AdBlue<sup>®</sup> / DEF.
- Grease.

#### **MARKETS / APPLICATIONS**

- Car and truck dealers.
- Service shops.
- Fleets.
- General manufacturing.
- Service stations.
- Lube trucks.
- Quick lubes.

#### MOUNTING

- Floor.
- Wall. • Ceiling.
- Tank.
- 220 (8 5/8" 480 (19")

Dimensions mm (inches)

PART No.	BARE REEL	HOSE IN Ø	HOSE LENGTH	CONNECTING HOSE INLET	DELIVERY HOSE OUTLET	PRESSURE RATING	WEIGHT (With hose)			
AIR / WATER / ANTIFREEZE SOLUTIONS										
506 101	506 910	3/8"	10 m	3/8" BSP (M)	3/8" BSP (M)	15 bar	12,1 kg			
506 121	506 912	3/8"	15 m	3/8" BSP (M)	3/8" BSP (M)	15 bar	14,2 kg			
506 122	506 919	1/2"	15 m	1/2" BSP (M)	1/2" BSP (M)	15 bar	14,9 kg			
wi	NDSHIELD AND	WINDSH	ELD WASH	SOLUTIONS / A	dBlue® - DEF /	DETERGEN	тs			
506 762	506 976	1/2"	10 m	1/2" BSP (M)	1/2" BSP (M)	20 bar	13 kg			
506 782	506 982	1/2"	15 m	1/2" BSP (M)	1/2" BSP (M)	20 bar	15,5 kg			
		SY	NTHETIC A	ND MINERAL OI	LS					
506 202	506 920	1/2"	10 m	1/2" BSP (M)	1/2" BSP (M)	160 bar	12,6 kg			
506 222	506 922	1/2"	15 m	1/2" BSP (M)	1/2" BSP (M)	160 bar	14,9 kg			
506 212*	506 921	1/2"	15 + 3 m	1/2" BSP (M)	1/2" BSP (M)	160 bar	15,7 kg			
			WASTE	OIL SUCTION						
506 503	506 950	5/8"	6 m	1/2" BSP (M)	1/2" BSP (M)	Vacuum	13,3 kg			
		GR	EASE AND	HYDRAULIC FLU	IID					
506 300	506 930	1/4"	10 m	1/4" BSP (M)	1/4" BSP (M)	350 bar	12,4 kg			
506 301	506 934	3/8"	10 m	3/8" BSP (M)	1/4" BSP (M)	280 bar	12,9 kg			
506 321	506 936	3/8"	15 m	3/8" BSP (M)	1/4" BSP (M)	280 bar	16 kg			
506 311*	506 935	3/8"	15 + 3 m	3/8" BSP (M)	1/4" BSP (M)	280 bar	17 kg			
		HIGH PR	ESSURE HO	T WATER (UP TO	0 100 °C)					
506 421	506 942	3/8"	15 m	3/8" BSP (M)	1/4" BSP (M)	170 bar	15,1 kg			

\*15 + 3 m models shall be need in installations allowing a minimum of 3 m of hose hanging from the reel.

66

## **RM-12CLX ENCLOSED HOSE REELS**



#### **15 METERS MAXIMUM HOSE CAPACITY**

502 252

#### FLUIDS HANDLED

### • Air.

- Water.
- Antifreeze and Windshield Wash Solutions.
- Synthetic and Mineral Oils.
- Grease.

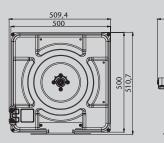
#### **MARKETS / APPLICATIONS**

#### Car and truck dealers

- Service shops
- Fleets
- General manufacturing
- Service stations
- Lube trucks
- Quick lubes.

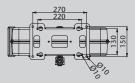
#### MOUNTING

- Floor.
- Wall.
- Ceiling.
- Tank.



196.

140



Dimensions mm (inches)



Aluminium enclosure with composite spool hose reels, can handle up to 15 m x 1/2" hose.

- Totally enclosed reel in steel plate finished in polyester resin.
- Positionable mounting bracket in steel plate with 2 drill patterns: 220 x 130 mm and 270 x 150 mm.
- Ratchet system in polymer to reduce noise.
- Large service panel allows hose reel maintenance without dismounting it.
- Wide hose outlet aids rolling, reduces piling up and premature wear of the hose.
- Fatigue resistant steel spring for years of durable performance and even load when pulling and recoiling the hose.
- Spool mounted on two permanent lubricated and sealed ball bearings to reduce torque load on spring for smooth retraction and longer life..
- Hose reels with hose include 0,8 m inlet hose.

PART No.	BARE REEL	HOSE IN Ø	HOSE LENGTH	CONNECTING HOSE INLET	DELIVERY HOSE OUTLET	PRESSURE RATING	WEIGHT (WITH HOSE)			
AIR / WATER										
502 151	502 159	3/8"	10 m	3/8" BSP (M)	3/8" BSP (M)	15 bar	18,7 Kg			
502 156	502 159	3/8"	15 m	3/8" BSP (M)	3/8" BSP (M)	15 bar	19,7 Kg			
502 157	502 159	1/2"	15 m	1/2" BSP (M)	1/2" BSP (M)	15 bar	20,6 Kg			
				OIL						
502 252	502 259	1/2"	10 m	1/2" BSP (M)	1/2" BSP (M)	20 bar	20,9 Kg			
502 257	502 259	1/2"	15 m	1/2" BSP (M)	1/2" BSP (M)	20 bar	23 Kg			
		G	RAISSE AN	D HYDRAULIC	FLUIDS					
502 350	502 359	1/4"	10 m	1/4" BSP(M)	1/4" BSP(M)	160 bar	20,4 Kg			
502 351	502 359	3/8"	10 m	3/8" BSP(M)	1/4" BSP(M)	160 bar	21,9 Kg			
502 356	502 359	3/8″	15 m	3/8" BSP(M)	1/4" BSP(M)	160 bar	24,45 Kg			



Reel with arms in ceiling mounting position.



## **RM-12CL INDIVIDUALLY ENCLOSED HOSE REELS**

#### 507 202

#### **15 METERS MAXIMUM HOSE CAPACITY**

#### Aluminium enclosure with composite spool hose reels, can handle up to 15 m x 1/2" hose.



#### FLUIDS HANDLED

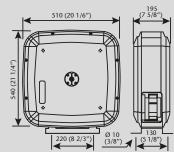
- Air. • Water.
- Antifreeze and Windshield Wash Solutions.
- High Pressure Hot Water.
- Synthetic and Mineral Oils.
- AdBlue<sup>®</sup> / DEF.
- Grease.

#### **MARKETS / APPLICATIONS**

- Car and truck dealers.
- Service shops.
- Fleets.
- General manufacturing.
- Service stations.
- Lube trucks.
- Quick lubes.

#### MOUNTING

- Floor.
- Wall. • Ceiling.
- Tank.



Dimensions mm (inches)

- Corrosion resistant aluminium enclosure form a very rigid and stable structure, with light weight and attractive design.
- Fatigue resistant steel spring for years of durable performance and even load when pulling and recoiling the hose.
- Full port shaft and swivel for no restrictions.
- Spool mounted on two permanent lubricated and sealed ball bearings to reduce torque load on spring for smooth retraction and longer life.
- Large effective radial latching area for easier operation.
- Positionable mounting brackets to accommodate any method of mounting.
- Two large lateral service windows facilitate common maintenance operations.
- Hose reels with hose include 0,8 m inlet hose.



Reel with arms in ceiling mounting position.

PART No.	BARE REEL	HOSE IN Ø	HOSE LENGTH	CONNECTING HOSE INLET	DELIVERY HOSE OUTLET	PRESSURE RATING	WEIGHT (With hose)				
AIR / WATER / ANTIFREEZE SOLUTIONS											
507 101	507 910	3/8"	10 m	3/8" BSP (M)	3/8" BSP (M)	15 bar	18,4 kg				
507 121	507 912	3/8"	15 m	3/8" BSP (M)	3/8" BSP (M)	15 bar	20,7 kg				
507122	507 919	1/2"	15 m	1/2" BSP (M)	1/2" BSP (M)	15 bar	21,4 kg				
w	NDSHIELD AND	WINDSH	IELD WASH	SOLUTIONS / A	dBlue <sup>®</sup> - DEF ,	/ DETERGEN	тs				
507 762	507 976	1/2"	10 m	1/2" BSP (M)	1/2" BSP (M)	20 bar	19 kg				
507 782	507 978	1/2"	15 m	1/2" BSP (M)	1/2" BSP (M)	20 bar	20,5 kg				
		51	NTHETIC A	ND MINERAL O	LS						
507 202	507 920	1/2"	10 m	1/2" BSP (M)	1/2" BSP (M)	160 bar	18,9 kg				
507 222	507 922	1/2"	15 m	1/2" BSP (M)	1/2" BSP (M)	160 bar	21,4 kg				
507 212*	507 921	1/2"	15 + 3 m	1/2" BSP (M)	1/2" BSP (M)	160 bar	22,2 kg				
			WASTE	OIL SUCTION							
507 503	507 950	5/8"	6 m	1/2" BSP (M)	1/2" BSP (M)	Vacuum	19,1 kg				
		GF	REASE AND	HYDRAULIC FLU	JID						
507 300	507 930	1/4"	10 m	1/4" BSP (M)	1/4" BSP (M)	350 bar	18,8 kg				
507 301	507 934	3/8"	10 m	3/8" BSP (M)	1/4" BSP (M)	280 bar	19,5 kg				
507 321	507 936	3/8"	15 m	3/8" BSP (M)	1/4" BSP (M)	280 bar	22,6 kg				
507 311*	507 935	3/8"	15 + 3 m	3/8" BSP (M)	1/4" BSP (M)	280 bar	23,6 kg				
		HIGH PR	ESSURE HO	T WATER (UP TO	D 100 °C)						
507 421	507 942	3/8"	15 m	3/8" BSP (M)	1/4" BSP (M)	170 bar	22,2 kg				

68

## **RM-12L HEAVY DUTY HOSE REELS**



#### **15 METERS MAXIMUM HOSE CAPACITY**

#### FLUIDS HANDLED

#### • Air. • Water.

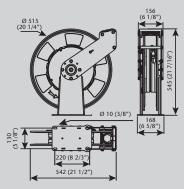
- Antifreeze and Windshield Wash Solutions. • High Pressure Hot Water.
- Synthetic and Mineral Oils.
- Grease.

#### **MARKETS / APPLICATIONS**

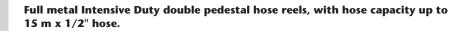
- Car and truck dealers.
- Service shops.
- Fleets.
- Lube trucks.
- Mining and construction.
- Railroad and mass transit.
- General manufacturing.

#### MOUNTING

- Floor.
- Wall.
- Ceiling.
- Tank.



Dimensions mm (inches)



504 250



- Very tough construction able to stand regular use and abuse in Intensive Duty applications.
- Fatigue resistant steel spring for years of durable performance and even load when pulling and recoiling the hose.
- Full port shaft and swivel for no restrictions.
- Spool mounted on two permanent lubricated and sealed ball bearings to reduce torque load on spring for smooth retraction and longer life.
- Large effective radial latching area for easier operation.
- Hose guide arm can be placed in different positions to accommodate any method of mounting.
- Narrow footprint allows accommodating more reels on the same surface.
- Hose reels with hose include 0,8 m inlet hose.

PART No.	BARE REEL	HOSE IN Ø	HOSE LENGTH	CONNECTING HOSE INLET	DELIVERY HOSE OUTLET	PRESSURE RATING	WEIGHT (With hose)			
	AIR / WATER / ANTIFREEZE SOLUTIONS									
504 150	504 159	1/2"	15 m	1/2" BSP (M)	1/2" BSP (M)	15 bar	24 kg			
	SYNTHETIC AND MINERAL OILS									
504 250	504 259	1/2"	15 m	1/2" BSP (M)	1/2" BSP (M)	160 bar	24 kg			
		G	REASE AND	HYDRAULIC FLU	DIC					
504 350	504 359.001	1/4"	15 m	1/4" BSP (M)	1/4" BSP (M)	350 bar	27,5 kg			
504 351	504 359	3/8"	15 m	3/8" BSP (M)	1/4" BSP (M)	280 bar	26 kg			
HIGH PRESSURE HOT WATER (UP TO 100 °C)										
504 450	504 459	3/8"	15 m	3/8" BSP (M)	1/4" BSP (M)	170 bar	26 kg			



Reel with arms in ceiling mounting position.

\*15 + 3 m models shall be need in installations allowing a minimum of 3 m of hose hanging from the reel.



## **RM-34 HEAVY DUTY HOSE REELS**

#### 505 224

#### 15 AND 20 METERS MAXIMUM HOSE CAPACITY

Full metal, Intensive Duty double pedestal hose reels with hose capacity up to  $15 \text{ m} \times 3/4$ " and 20 m x 1/2" hose.



- Very tough construction able to stand regular use and abuse in Intensive Duty applications.
- Fatigue resistant steel spring for years of durable performance and even load when pulling and recoiling the hose.
- Full port shaft and swivel for no restrictions.
- Spool mounted on two permanent lubricated and sealed ball bearings to reduce torque load on spring for smooth retraction and longer life.
- Large effective radial latching area for easier operation.
- Hose guide arm can be placed in different positions to accommodate any method of mounting.
- Narrow footprint allows accommodating more reels on the same surface.
- Hose reels with hose include 0,8 m inlet hose.

#### FLUIDS HANDLED

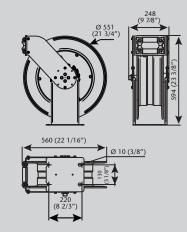
- Air.
- Water.
- Antifreeze and windshield wash solutions.
- Synthetic and mineral oils.
- AdBlue® / DEF.
- Waste Oil Evacuation.
- Diesel.
- Grease.

#### **MARKETS / APPLICATIONS**

- Truck dealers.
- Service shops.
- Fleets.
- Lube trucks.
- Mining and construction.
- Railroad and mass transit.
- General manufacturing.

#### MOUNTING

- Floor.
- Wall.
- Ceiling.
- Tank.



Dimensions mm (inches)

PART	BARE	HOSE	HOSE	CONNECTING	DELIVERY HOSE	PRESSURE	WEIGHT			
No.	REEL	IN Ø	LENGTH	HOSE INLET	OUTLET	RATING	(With hose)			
AIR / WATER / ANTIFREEZE SOLUTIONS / DIESEL / LUBRICANTS										
505 232	505 932	1/2"	20 m	1/2" BSP (M)	1/2" BSP (M)	160 bar	36 kg			
505 224	505 924	3/4"	15 m	3/4" BSP (M)	3/4" BSP (M)	105 bar	38 kg			
	<b>ADBLUE</b> <sup>®</sup>	- DEF / W	INDSHIELD	WASH SOLUTION	S / WASHING	SOLUTIONS				
505 524	505 529	3/4"	15 m	3/4" BSP (F)	3/4" BSP (F)	20 bar	39 kg			
GREASE AND HYDRAULIC FLUID										
505 332	505 339	1/2"	20 m	1/2" BSP (M)	1/2" BSP (M)	275 bar	39 kg			

## **RM-100 HEAVY DUTY LARGE CAPACITY HOSE REELS**



508 225

04

REELS

15, 20, 25 AND 30 METERS MAXIMUM HOSE CAPACITY

#### **FLUIDS HANDLED**

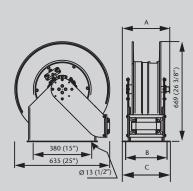
- Air.
- Water.
- Antifreeze solutions.
- Synthetic and mineral oils.
- Waste Oil Evacuation.
- Diesel.

#### **MARKETS / APPLICATIONS**

- Fleets.
- Lube trucks.
- Mining and construction.
- Railroad and mass transit.
- General manufacturing.

#### MOUNTING

- Floor.
- Tank.



Dimensions mm (inches)

DIMENSIONS mm (inches)			
PART No.	ART No. 508 925 508 942 508 944		
А	315 (12 3/8")	349 (13 3/4")	
В	290 (11 3/8")	320 (12 5/16")	
С	320 (12 5/16")	353 (13 15/16")	

Full metal, Intensive Duty, double pedestal hose reels, with hose capacity up to 15 m x 1", 20 m or 25 m x 3/4" hose and 30 m x 1/2" hose.



- Very tough construction large capacity reels, able to stand regular use and abuse in Intensive Duty applications.
- Fatigue resistant steel spring for years of durable performance and even load when pulling and recoiling the hose.
- Full port shaft and swivel for no restrictions.
- Spool mounted on two permanent lubricated and sealed ball bearings to reduce torque load on spring for smooth retraction and longer life.
- Large effective radial latching area for easier operation.
- Hose guide arm can be placed in different positions to accommodate any method of mounting.
- Narrow footprint allows accommodating more reels on the same surface.
- Reels with longer hose capacity include a dual spring for effective hose retraction.
- Hose reels with hose include 0,8 m inlet hose.

PART No.	BARE REEL	HOSE IN Ø	HOSE LENGTH	CONNECTING HOSE INLET	DELIVERY HOSE OUTLET	PRESSURE RATING	WEIGHT (With hose)
AIR / V	AIR / WATER / ANTIFREEZE SOLUTIONS / DIESEL / LUBRICANTS / WASTE OIL EVACUATION						
508 225	508 925	1"	15 m	1" BSP (M)	1" BSP (M)	90 bar	56 kg
508 234	508 944	3/4"	20 m	3/4" BSP (M)	3/4" BSP (M)	90 bar	55 kg
508 244	508 944	3/4"	25 m	3/4" BSP (M)	3/4" BSP (M)	90 bar	57 kg
508 252	508 942	1/2"	30 m	1" BSP (M)	1/2" BSP (M)	90 bar	55 kg



## **RM-150 HEAVY DUTY LARGE DELIVERY HOSE REELS**

#### 508 810

#### 15 METERS MAXIMUM HOSE CAPACITY

#### Full metal, Intensive Duty, hose reel with hose capacity up to 15 m x 1-1/2" hose.



- Very tough construction large delivery reels, able to stand regular use and abuse in Intensive Duty applications.
- Fatigue resistant steel spring for years of durable performance and even load when pulling and recoiling the hose.
- Full port shaft and swivel for no restrictions.
- Spool mounted on two permanent lubricated and sealed ball bearings to reduce torque load on spring for smooth retraction and longer life.
- Large effective radial latching area for easier operation.
- Hose guide arm can be placed in two different positions to accommodate any method of mounting.
- Narrow footprint allows accommodating more reels on the same surface.

PART No.	BARE REEL	HOSE IN Ø	HOSE LENGTH	CONNECTING HOSE INLET	DELIVERY HOSE OUTLET	PRESSURE RATING	<b>WEIGHT</b> (With hose)
WATER / DIESEL							
508 810	508 890	1-1/2"	15 m	1-1/2" BSP (F)	1-1/2" BSP (F)	20 bar	87 kg

#### FLUIDS HANDLED

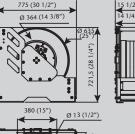
- Water.
- Diesel.

#### **MARKETS / APPLICATIONS**

- Fleets.
- Lube trucks.
- Mining and construction.
- Railroad and mass transit.
- General manufacturing.

#### MOUNTING









Dimensions mm (inches)

## **COMPACT REELS FOR AIR AND CABLE**



500 115

#### COMPACT REELS FOR AIR - RM-38 SERIES

Compact enclosed reels for compressed air, manufactured in steel. All reels include pivoting wall bracket for an easy and convenient installation. Reels are supplied with PVC hose and they have a maximum working pressure of 15 bar (285 psi).

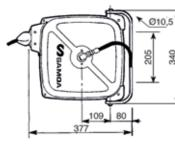
#### 500 115 Compact hose reel for air 15 m x 8 mm hose

Compact reel for air with 15 m x 8 mm hose. Includes 0.8 m inlet hose and pivoting bracket. Inlet thread: 3/8" BSP (M). Outlet thread: 1/4" BSP (M).

#### 500 116 Compact hose reel for air 12 m x 10 mm hose

Compact reel for air with 12 m x 10 mm hose. Includes 0.8 m inlet hose and pivoting bracket. Inlet thread: 3/8" BSP (M). Outlet thread: 3/8" BSP (M).





#### CABLE REELS - RM-POWER SERIES

Compact reels with high resistance thermoplastic enclosure. Compact design, with wide outlet for a comfortable and friction free cable extension. All reels include pivoting bracket, cable specified for each model, and cable overload breaker. For use with 230 V – 50 Hz only.



612 400 - 230 V, 50 Hz cable reel with 230 V AC to 24 V DC transformer with LED lamp. 15 m H05RN-F 2x1 mm<sup>2</sup> cable hose reel. Includes a 230 V AC to 24 V DC transformer and a 900 LUMEN LED light.

#### 612 100 - 230 V, 50 Hz cable reel

Includes 15 m H05VV-F 3x1,5 mm<sup>2</sup> cable, 230 V - 50 Hz. Maximum power: 800 W with the cable coiled and 2.000 W with the cable fully extended because of heat dissipation.

#### 612 200 - 230 V, 50 Hz cable reel with 230 V AC to 24 V DC transformer

Includes 15 m H05VV-F 2x1 mm<sup>2</sup> cable. Maximum power: 60 W Includes a 230 V AC to 24 V DC transformer. For use with an E27 24 V - DC lamp (lamp not included).

#### 612 300 - 230 V, 50 Hz cable reel with 230 V AC to 12 V DC transformer

Includes 15 m H05VV-F 2x1 mm<sup>2</sup> cable. Maximum power: 60 W Includes a 230 V AC to 12 V DC transformer. For use with an E27 12 V - DC lamp (inspection lamp included, bulb not included).





## **HOSE REEL ACCESSORIES**

360 117

#### SINGLE REEL BRAKETS



360 111 Pivoting wall mount bracket. Use with RM12S, RM12CL,

360 116 I-beam mounting bracket. Includes a pair of brackets and hardware. Eliminates the need to drill column or beam when mounting an individual reel to beam flange. Use with RM12S, RM12CL, RM12 and RM12L series reels.

360 135 Bracket for mounting a RM12S, RM12CL, RM12 or **RM12L** Series reel to a drum trolley (432 000).

360 113 One reel bracket for 432 814 trolley Use with RM12S, RM12CL, RM12, and RM12L reels.

360 119 Fast mount bracket. Facilitates mounting a reel to a wall or ceiling. Use with RM12S, RM12CL, RM12, RM12L and RM34 reels.



RM12, RM12L and RM34 Series reels.

#### Dimensions: 550 x 308 x 75 mm. 360 115 Holds up to three reels. Dimensions: 825 x 308 x 75 mm. This bracket can also hold 2 x RM34 Series reels. 360 117 Holds up to five reels.

360 114 Holds up to two reels.

Dimensions: 1.375 x 308 x 75 mm. This bracket can also hold 3 x RM34 Series reels.

**REEL STANDS** 

MULTIPLE REEL BRACKETS

Hose reel mounting channels for use with RM12S, RM12CL, RM12, and RM12L series hose reels in a bank. Channels are pre-drilled to allow individual mounting of reel. Nuts, screws and washers included.





360 161 Two hose reel stand For use with any pair of RM-12 hose reels. Height: 2.375 mm.

#### 360 162 Three hose reel stand

For use with all RM-12 models, includes drip tray. Dimensions: 1.200 x 400 x 2.220 mm.

ΠΔ

Gun holder for hose reels. Part No. 360 127


Wall mount drip pocket and gun holder.

## **HOSE REEL ACCESSORIES**

360 163



360 160



SIX HOSE REEL STANDS ACCESSORIES

For use with 360 160 and 360 165 stands as mentioned.

360 164 Height extension kit

The kit allows rising 500 mm the stand height. For use with 360 160 and 360 165 stands.

#### 360 166 Additional bracket for two hose reel

The additional bracket allows mounting two additional hose reels on one side of a six reel stand 360 160 and 360 165.

#### 360 168 Additional drip tray

For use on one side of a six reel stand 360 160 and 360 165 when equipped with the 360 166 additional bracket.

#### 736 229 Drawers kit

The kit allows mounting two drawers with lock to the six reel stand 360 160.

**JSE REELS** 

# FLUID DISPENSE VALVES AND METERS

CONTROL VALVES FOR DISPENSING OIL AND OTHER FLUIDS	. 78
ELECTRONIC METERED CONTROL VALVES FOR DISPENSING OIL AND OTHER FLUIDS	. 80
MECHANICAL METERED CONTROL VALVES FOR OIL AND OTHER FLUIDS (ROTARY PISTON)	82
MECHANICAL METERED PRESET CONTROL VALVES FOR OIL AND OTHER FLUIDS (ROTARY PISTON)	83
MECHANICAL METERED CONTROL VALVES FOR OIL AND OTHER FLUIDS (OVAL GEAR)	. 84
IN-LINE METERS	85
PULSE TRANSMITTERS	86
OTHER METERS AND ACCESSORIES	. 87
GREASE GUNS AND ACCESSORIES	. 88
OIL BARS, SPIGOT VALVES AND OTHER FLUID DISPENSE GUNS	. 89





#### 363 115



## **CONTROL VALVES FOR DISPENSING OIL AND OTHER FLUIDS**

#### PA40 - OIL CONTROL VALVE, 40 L/MIN

SAMOA control valves are used at the end of hose assembly to dispense lubricants and antifreeze solutions.

#### FLUIDS HANDLED

- Synthetic and mineral based lubricants.
- Gear Oil.
- Hydraulic oil and fluids.
- ATF.
- Antifreeze solutions.

#### **MARKETS SERVED**

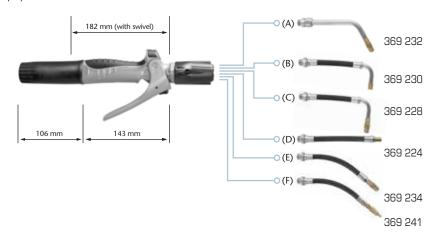
- Car and truck dealerships.
- Fast lube and maintenance shops.
- Fleet service.
- Mining and construction.
- Lube trucks.
- **DURABILITY AND PERFORMANCE**
- Extensively and rigorously field tested. Reliable performance.
- Aluminium body with light weight ergonomic design. Soft grip valve for comfort.
- Cam and piston valve design for minimum flow resistance.
- Large inlet swivel and inlet filter with large screen surface.
- Swivel and outlet covers.
- Safety latch must be depressed before product can be dispensed. Trigger can be locked open for dispensing large volumes.
- Wide selection of outlets available.

TECHNICAL DATA			
Maximum flow rate	40 l/min (11 gal/min)		
Maximum working pressure	100 bar (1,450 psi)		
Operating temperature range	-10 °C to 70 °C (14 to 160 °F)		
Fluid inlet	1/2" BSP (F)		
Fluid outlet	1/2" BSP (F)		
Wetted parts	Aluminium / Zinc plated steel / TPU / Polyamide		
Fluid compatibility	Lubricants, ATF, antifreeze (Glycol) and antifreeze water solutions		
Weight	470 g (1 lb)		

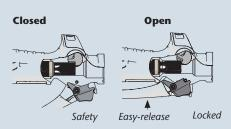
#### ORDERING INFORMATION

PART No.	OUTLET NOZZLE TYPE	INCLUDED OUTLET PART No.	
363 100	No outlet	-	
363 116	60° rigid outlet and quarter turn non-drip tip	369 232	(A)
363 115	Flexible outlet with 90° tube and automatic non-drip tip	369 230	(B)
363 114	Flexible outlet with 90° tube and quarter turn non-drip tip	369 228	(C)
363 112	Flexible outlet and automatic non-drip tip	369 224	(D)
363 117	Formable outlet and quarter turn non-drip	369 234	(E)
363 118	Formable outlet and quarter turn narrow non-drip (Ø 8 mm)	369 241	(F)

Non-drip tips are manufactured in brass.



**REGISTERED DESIGN** 



The new cam actuated piston-valve is designed for unrestricted flow and superb control. It incorporates an ergonomic trigger with safety, locking and easy-release functions.

## CONTROL VALVES FOR DISPENSING OIL AND OTHER FLUIDS



363 053

#### PA70 - HIGH FLOW OIL CONTROL VALVE, 70 L/MIN

SAMOA large delivery control valves are used at the end of hose assembly to dispense large volumes of lubricants and antifreeze solutions.

#### FLUIDS HANDLED

- Synthetic and mineral based lubricants.
- Gear Oil.
- Hydraulic oil and fluids.
- ATF.
- Antifreeze solutions.

#### **MARKETS SERVED**

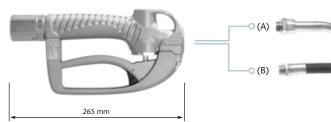
- Truck dealerships.
- Fleet service.
- Mining and construction.
- Lube trucks.
- Railroad and mass transit vehicles.

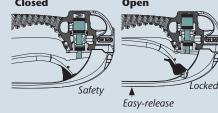
#### **DURABILITY AND HIGH FLOW PERFORMANCE**

- Extensively and rigorously field tested. Reliable performance.
- Heavy Duty aluminium pressure cast body to withstand the toughest working conditions.
- High flow pressure balanced valve for comfortable use.
- Large port inlet swivel (1" and 3/4"). Inlet filter with large screen surface.
  Safety guard avoids accidental openings.
- Trigger can be locked open for dispensing large volumes.
- Outlets have 3/4" BSP (M) connection thread and use a bonded seal washer to assure a leak free operation.

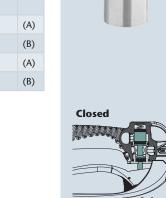
TECHNICAL DATA			
Maximum flow rate	90 l/min (24 gal/min)		
Maximum working pressure	100 bar (1,450 psi)		
Operating temperature range	-10 °C to 70 °C (14 to 160 °F)		
Fluid inlet	3/4" BSP (F) or 1" BSP (F)		
Fluid outlet	3/4" BSP (F)		
Wetted parts	Aluminium / Zinc plated steel and brass / NBR		
Fluid compatibility	All type of synthetic and mineral oils, antifreeze solutions, hydraulic fluid		
Weight	2,05 kg (4.5 lb)		

ORDERING INFORMATION					
PART No.	OUTLET NOZZLE TYPE	INLET SWIVEL THREAD			
363 053	30° rigid with semiautomatic non-drip tip	3/4" BSP (F)	(A)		
363 054	Flexible outlet with semiautomatic non-drip tip	3/4" BSP (F)	(B)		
363 055	30° rigid with semiautomatic non-drip tip	1" BSP (F)	(A)		
363 056	Flexible outlet with semiautomatic non-drip tip	1" BSP (F)	(B)		





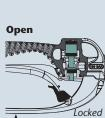
The new pressure balanced spool valve is designed for unrestricted flow, superb control and comfortable use. The control valve incorporates hand-guard for safety and an ergonomic trigger with locking function.



369 237

of the local division of the

369 236



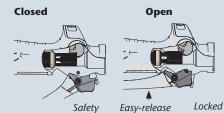
**REGISTERED DESIGN** 



#### 365 534



#### **REGISTERED DESIGN**



The new cam actuated piston-valve is designed for unrestricted flow and superb control. It incorporates an ergonomic trigger with safety, locking and easy-release functions.

## ELECTRONIC METERED CONTROL VALVES FOR DISPENSING OIL AND OTHER FLUIDS

#### EC30 - OVAL GEAR WITH DIGITAL DISPLAY HAND HELD METER, 30 L/MIN

SAMOA metered control valves are used at the end of hose assembly for measured dispensing of lubricants and antifreeze solutions.

#### FLUIDS HANDLED

- Synthetic and mineral based lubricants.
- Gear Oil.
- Hydraulic oil and fluids.
- ATF.
- Antifreeze solutions.

#### **MARKETS SERVED**

- Car and truck dealerships.
- Fast lube and maintenance shops.
- Fleet service.
- Mining and construction.
- Lube trucks.

#### ACCURACY, DURABILITY AND HIGHER FLOW PERFORMANCE

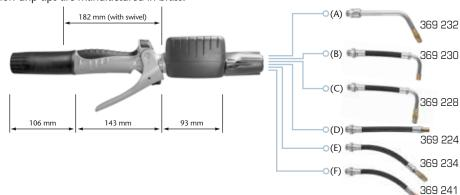
- Extensively and rigorously field tested. Reliable performance.
- High precision machined measuring chamber with tight tolerances, quality gears and stainless steel shafts eliminate the need of calibration to adjust for fluid viscosity.
- Sealed battery compartment and isolated electronic register for extended life.
- Easy to read large character display, with batch, trip (resettable totalizer) and totalizer functions.
- Rough TPE boot surrounds the entire meter for even greater durability.
- Replaceable AAA batteries.

TECHNICAL DATA			
Maximum flow rate	30 l/min (8 gal/min)		
Accuracy	+/- 0,5 %		
Maximum working pressure	100 bar (1,450 psi)		
Operating temperature range	-10 °C to 60 °C (14 to 140 °F)		
Fluid inlet	1/2" BSP (F)		
Fluid outlet	1/2" BSP (F)		
Wetted parts	Acetal / Aluminium / Stainless steel / NBR / Zinc plated steel / TPU / Polyamide		
Fluid compatibility	Lubricants, ATF, antifreeze (Glycol) and antifreeze - water solutions		
Weight	1,30 kg (2.86 lb)		

#### **ORDERING INFORMATION**

HOSE END METER PART No.	OUTLET NOZZLE TYPE	OUTLET NOZZLE PART No.	
365 521	Hose end meter with no outlet	-	
365 536	60° rigid with quarter turn non-drip tip	369 232	(A)
365 535	Flexible outlet with 90° angled nozzle with automatic non-drip tip	369 230	(B)
365 534	Flexible outlet with 90° angled nozzle with quarter turn non-drip tip	369 228	(C)
365 532	Flexible outlet with automatic non-drip tip	369 224	(D)
365 537	Formable outlet with quarter turn non-drip tip	369 234	(E)
365 538	Formable outlet with quarter turn narrow non-drip tip (Ø 8 mm)	369 241	(F)

Non-drip tips are manufactured in brass.



Product specifications are subject to change without prior notice

## ELECTRONIC METERED CONTROL VALVES FOR DISPENSING OIL AND OTHER FLUIDS



365 655

#### EC70 - OVAL GEAR WITH DIGITAL DISPLAY HAND HELD HIGH FLOW METER, 70 L/MIN

SAMOA High Flow metered control valves are used at the end of hose assembly for measured dispensing of large volume of lubricants and antifreeze solutions done at high flow rates.

#### FLUIDS HANDLED

- Synthetic and mineral based lubricants.
- Gear Oil.
- Hydraulic oil and fluids.
- ATF.
- Antifreeze solutions.

#### **MARKETS SERVED**

- Truck dealerships.
- Fleet service.
- Mining and construction.
- Lube trucks.
- Railroad and Mass Transit Vehicles.

#### ACCURACY, DURABILITY AND HIGH FLOW PERFORMANCE

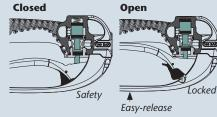
- Extensively and rigorously field tested. Reliable performance.
- High precision machined measuring chamber with tight tolerances, quality gears and stainless steel shaft eliminate the need of calibration to adjust for fluid viscosity.
- Sealed battery compartment and isolated electronic register for extended life.
- Easy to read large character display, with batch, trip (resettable totalizer) and totalizer functions.
- Rough TPE boot surrounds the entire meter for even greater durability.
- Replaceable AAA batteries.

TECHNICAL DATA			
Maximum flow rate	70 l/min (19 gal/min)		
Accuracy	+/- 0,5%		
Maximum working pressure	100 bar (1,450 psi)		
Operating temperature range	-10 °C to 60 °C (14 to 140 °F)		
Fluid inlet	3/4" BSP (F) or 1" BSP (F)		
Fluid outlet	3/4" BSP (F)		
Wetted parts	Acetal / Aluminium / Stainless steel / Zinc plated steel and brass / NBR		
Fluid compatibility	Oil		
Weight	2,85 kg (6.30 lb)		

ORDERING INFORMATION			
HOSE END METER PART No.	OUTLET NOZZLE TYPE	INLET SWIVEL THREAD	
365 655	30° rigid with semiautomatic non-drip tip	3/4" BSP (F)	(A)
365 654	Flexible outlet with semiautomatic non-drip tip	3/4" BSP (F)	(B)
365 657	30° rigid with semiautomatic non-drip tip	1" BSP (F)	(A)
365 656	Flexible outlet with semiautomatic non-drip tip	1" BSP (F)	(B)

\_\_\_\_\_





369 237

A STREET

369 236

## REGISTERED DESIGN

The new pressure balanced spool valve is designed for unrestricted flow, superb control and comfortable use. The control valve incorporates hand-guard for safety and an ergonomic trigger with locking function.



365 803

## MECHANICAL METERED CONTROL VALVES FOR DISPENSING OIL AND OTHER FLUIDS (ROTARY PISTON)

#### MC30 - ROTARY PISTON HAND HELD METER, 30 L/MIN

SAMOA mechanical metered control valves are used at the end of hose assembly for measured dispensing of lubricants and antifreeze solutions in tough, intensive use applications.

**MARKETS SERVED** 

• Fleet service.

• Lube trucks.

• Car and truck dealerships. • Fast lube and maintenance shops.

• Mining and construction.

#### **FLUIDS HANDLED**

- Synthetic and mineral based lubricants.
- Gear Oil.
- Hydraulic oil and fluids.
- ATF

- Antifreeze solutions.
- Special model for antifreeze solutions available. Railroad and Mass Transit Vehicles.

#### 33.2

#### ACCURACY AND DURABILITY WITH PROVEN PERFORMANCE

- Extensively and rigorously field tested. Reliable performance.
- No calibration required. High accuracy within a large viscosity range.
- One piece polycarbonate based integral register housing and single molded pointer knob guarantee maximum integrity of the meter against drops and impacts and provide superb protection against humidity.
- Fully mechanical register.
- Simple and easy to read dial includes 5-digit totalizer.
- Very tough metal construction, the meter is ideal for intensive use and outdoor applications.
- PA40 control valve is flange coupled to eliminate the use of adaptors and eliminate leaks.

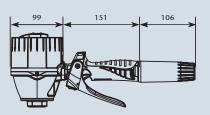
TECHNICAL DATA				
Maximum flow rate	30 l/min (8 gal/min)			
Accuracy	+/- 0,65 %			
Maximum working pressure	100 bar (1,450 psi)			
Operating temperature range	-10 °C to 60°C (-14 to 140 °F)			
Fluid inlet	1/2" BSP (F) 1/2" BSP (F) Aluminium / Zinc alloy / Stainless steel / NBR / Brass / Steel / TPU / Polyamide			
Fluid outlet				
Wetted parts				
Fluid compatibility	Synthetic and mineral oils, ATF, Antifreeze, Gear oils			
Weight	1,7 kg (3.74 lb)			

#### **ORDERING INFORMATION**

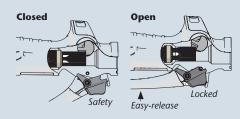
HOSE END METER PART No.	OUTLET NOZZLE PART No.				
	METRIC METERS. 0 - 10 Litres dial, Totalizer in Litres - Lubrica	nts			
365 801	With no outlet. Includes inlet swivel with shroud	-			
365 803	Flexible outlet with automatic non-drip tip 369 224				
<b>365 804</b> Formable outlet with quarter turn non-drip tip					
METRIC METERS. 0 - 10 Litres dial, Totalizer in Litres - Antifreeze					
365 824	369 234				
QUA	RTS/GALLONS METERS. 4 - 16 Quarts dial, Totalizer in Gallons - L	ubricants			
365 802	With no outlet. Includes inlet swivel with shroud	-			
365 805	Flexible outlet with automatic non-drip tip 369 224				
365 806	<b>365 806</b> Formable outlet with quarter turn non-drip tip369 234				
QUARTS/GALLONS METERS. 4 - 16 Quarts dial, Totalizer in Gallons - Antifreeze					
365 826	Formable outlet with quarter turn non-drip tip	369 234			

Non-drip tips are manufactured in brass.

All models include inlet swivel with shroud and the outlet listed for each model.



Dimensions (mm)



The new cam actuated piston-valve is designed for unrestricted flow and superb control. It incorporates an ergonomic trigger with safety, locking and easy-release functions.

## MECHANICAL METERED PRESET CONTROL VALVES FOR DISPENSING OIL AND OTHER FLUIDS (ROTARY PISTON)

#### MP30 - ROTARY PISTON HAND HELD PRESET METER, 30 L/MIN

SAMOA mechanical preset metered control valves allow automatic filling of large crankcases, engines and other lubricant reservoirs. For automatic operation, set the dial pointer to the quantity needed and actuate the trigger for automatic latching. The valve will deliver exactly the volume required and then shut off.

#### FLUIDS HANDLED

- Synthetic and mineral based lubricants.
- Gear Oil.
- Hydraulic oil and fluids.
- ATF.

#### MARKETS SERVED

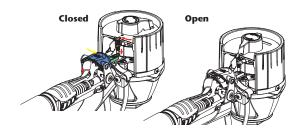
- Truck dealerships.
- Fleet service.
  - Mining and construction.
  - Lube trucks.
- Railroad and Mass Transit Vehicles.

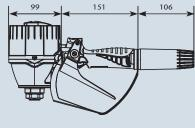
#### ACCURACY, DURABILITY AND EXTRA PERFORMANCE

- Extensively and rigorously field tested. Reliable performance.
- No calibration required. High accuracy within a large viscosity range.
- One piece polycarbonate based integral register housing and single molded pointer knob guarantee maximum integrity of the meter against drops and impacts and provide superb protection against humidity.
- The reset mechanism incorporates a safety clutch for preserving the preset mechanism in case the knob is turned in the wrong direction.
- High wear and stress resistant shut off mechanism.
- Simple and easy to read dial includes 5-digit totalizer.
- Very tough metal construction, the meter is ideal for intensive use and outdoor applications.
- PA40 Control valve is flange coupled to eliminate the use of adaptors and eliminate leaks.

TECHNICAL DATA				
Maximum flow rate	30 l/min (8 gal/min)			
Accuracy	+/- 0,65 %			
Maximum working pressure	100 bar (1,450 psi)			
Operating temperature range	-10 °C to 60 °C (14 to 140 °F)			
Fluid inlet	1/2" BSP (F)			
Fluid outlet	1/2" BSP (F)			
Wetted parts	Aluminium / Zinc alloy / Stainless steel / NBR / Brass / Steel / TPU / Polyamide			
Fluid compatibility	Synthetic and mineral oils, ATF			
Weight	2 kg (4.40 lb)			

ORDERING INFORMATION					
HOSE END METER PART No.	OUTLET NOZZLE PART No.				
	METRIC METERS. 0 - 60 litres dial, totalizer in litres				
<b>365 811</b> Rigid outlet with semiautomatic non-drip tip369 244					
QUARTS/GALLONS METERS. 0 - 60 quarts dial, totalizer in gallons					
<b>365 812</b> Rigid outlet with semiautomatic non-drip tip369 244					
QUARTS/GALLONS METERS. 0 - 60 gallons dial, totalizer in gallons					
<b>365 813</b> Rigid outlet with semiautomatic non-drip tip369 244					





Dimensions (mm)



365 811

VALVES AND Meters

05



#### 365 864



MC30 OG - OVAL GEAR WITH MECHANICAL DISPLAY HAND HELD METER, 30 L/MIN

SAMOA mechanical metered control valves are used at the end of hose assembly for measured dispensing of lubricants and antifreeze solutions in tough, intensive use applications.

#### **FLUIDS HANDLED**

- Synthetic and mineral based lubricants.
- Gear Oil.
- Hydraulic oil and fluids.
- ATF.
- Antifreeze solutions.

#### **MARKETS SERVED**

- Fleet service.
- Mining and construction.
- Lube trucks.
- Car and truck dealerships.
- Fast lube and maintenance shops.

#### ACCURACY, DURABILITY AND HIGHER FLOW PERFORMANCE

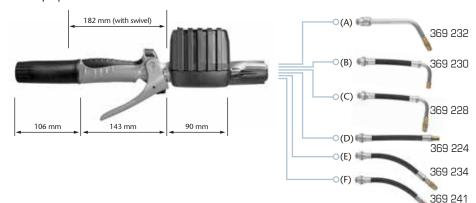
- Extensively and rigorously field tested. Reliable performance.
- High precision machined measuring chamber with tight tolerances, quality gears and stainless steel shafts eliminate the need of calibration to adjust for fluid viscosity.
- Rough TPE boot surrounds the entire meter for even greater durability.
- Resetable partial reading up to 999,9 l and non- resetable 6 digit totalizer.
- Meters are factory calibrated for maximum accuracy.

TECHNICAL DATA				
Maximum flow rate	30 l/min (8 gal/min)			
Accuracy	+/- 1 %			
Maximum working pressure	70 bar (1,000 psi)			
Operating temperature range	-10 °C to 60 °C (14 to 140 °F)			
Fluid inlet	1/2" BSP (F)			
Fluid outlet	1/2" BSP (F)			
Wetted parts	Acetal / Aluminium / Stainless steel / NBR / Zinc plated steel / TPU / Polyamide			
Fluid compatibility	Lubricants, ATF, antifreeze (Glycol) and antifreeze - water solutions			
Weight	1,43 kg (3 lb)			

#### **ORDERING INFORMATION**

HOSE END METER PART No.	OUTLET NOZZLE TYPE	OUTLET NOZZLE PART No.	
365 861	Hose end meter with no outlet	-	
365 866	60° rigid with quarter turn non-drip tip	369 232	(A)
365 865	Flexible outlet with 90° angled nozzle with automatic non-drip tip	369 230	(B)
365 864	Flexible outlet with $90^{\circ}$ angled nozzle with quarter turn non-drip tip	369 228	(C)
365 862	Flexible outlet with automatic non-drip tip	369 224	(D)
365 867	Formable outlet with quarter turn non-drip tip	369 234	(E)
365 868	Formable outlet with quarter turn narrow non-drip tip (Ø 8 mm)	369 241	(F)

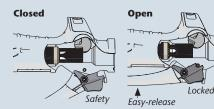
Non-drip tips are manufactured in brass.



VALVES AND METERS



#### **REGISTERED DESIGN**



The new cam actuated piston-valve is designed for unrestricted flow and superb control. It incorporates an ergonomic trigger with safety, locking and easy-release functions.

## **IN-LINE METERS**

SAMOA

366 000 - 366 010 - 366 020

#### 1/2" IN-LINE METERS C30, 30 - 50 L/MIN

Oval gear meters for use as in-line meters with oil, DEF / AdBlue<sup>®</sup>, windshield wash solution or antifreeze solution, depending on the meter wetted materials. They can be wall mounted in the fluid line or at the pump outlet. Meters include an electronic register controlled by wetted magnets and powered with two AAA alkaline batteries. It is shock proof and isolated from the fluid handled. Meter display is multi-function, showing the volume dispensed per delivery, and has a permanent and a resettable (trip function) totalizers. The display can be programmed to show delivery in litres, quarts, pints and US gallons. The assembly is enclosed in TPE moulded shroud.

MODELS AND TECHNICAL DATA					
	366 000	366 010	366 020		
Wetted parts	<b>ALUMINIUM</b> , LCP, AISI 316 stainless steel, NBR	<b>PVC</b> , LCP, AISI 316 stainless steel, Viton <sup>®</sup>	AISI 316 STAINLESS STEEL, LCP, Viton®		
Applications	Medium pressure dispense of lubricants up to 5.000 mPa	Low pressure dispense of DEF / AdBlue <sup>®</sup> , windshield wash and antifreeze solutions	Medium pressure dispense of DEF / AdBlue <sup>®</sup> , windshield wash and antifreeze solutions		
Connection threads	1/2" BSP (F)	1/2" BSP (F)	1/2" BSP (F)		
Flow range	1 - 30 l/min	1 - 50 l/min	1 - 50 l/min		
Pulses per litre	164 ppl	150 ppl	164 ppl		
Accuracy	+/- 0.5 %	+/- 0.5 %	+/- 0.5 %		
Maximum operating pressure	100 bar	30 bar	100 bar		
Temperature range (fluid)	-10 °C to 60 °C	-10 °C to 60 °C	-10 °C to 70 °C		
Calibration	Can be calibrated	Can be calibrated	Can be calibrated		
Weight	0,53 kg	0,50 kg	0,85 kg		



**REGISTERED DESIGN** 

#### 3/4" HIGH VOLUME IN-LINE METER C70, 80 L/MIN

Oval gear meter for use as in-line meters with oil or diesel. It can be wall mounted in the fluid line or at the pump outlet. Meter includes an electronic register controlled by wetted magnets and powered with two AAA alkaline batteries. It is shock proof and isolated from the fluid handled and the display is multi-function, showing the volume dispense per delivery and has a permanent and a resettable (trip function) totalizers. The display can be programmed to show delivery in litres, quarts, pints and US gallons. The assembly is enclosed in TPE moulded shroud. It can also be set to show the flow rate in units of measure per minute.

TECHNICAL DATA				
	366060			
Wetted parts	ALUMINIUM, LCP, AISI 316 stainless steel, NBR			
Applications	Medium pressure dispense of diesel and lubricants up to 5.000 mPa			
Connection threads	3/4" BSP (F)			
Flow range	8 - 80 l/min			
Pulses per litre	109 ppl			
Accuracy	+/- 0.5 %			
Maximum operating pressure	100 bar			
Temperature range (fluid)	-10 °C to 60 °C Can be calibrated			
Calibration				
Weight	0,80 kg			

#### OVAL GEAR IN LINE OIL METER WITH MECHANICAL DISPLAY

Oval gear meter with mechanical odometer style register for use with lubricants up to SAE 140. Resettable partial reading up to 999.9 litres and non-resettable totalizer. Meters are factory calibrated for maximum accuracy and include protective rubber shroud.

Maximum working pressure: 70 bar (1,000 psi). Oil flow range: 1 to 27 lpm (0.26 to 7.1 US gpm). Fluid inlet and outlet threads: 1/2'' BSP (F). Rough TPE boot surrounds the entire meter for even greater durability. Accuracy:  $\pm 1\%$ .

366 855 Oval gear in-line meter. With mechanical register in litres.
366 856 Oval gear in-line meter. With mechanical register in quarts / US gallons.



**REGISTERED DESIGN** 

BAMDA 602019 ---torta 0000-----

366 855

**REGISTERED DESIGN** 

366 060

05



## **PULSE TRANSMITTERS**

### 366 050 - 366 053 - 366 055







**REGISTERED DESIGN** 

366 057

05



**REGISTERED DESIGN** 

#### 1/2" PULSE TRANSMITTERS, 30 - 50 L/MIN

Oval gear meters for use as in-line meters for oil, DEF / AdBlue®, windshield wash solution or antifreeze solution lines depending on the meter wetted materials. They can be wall mounted in the fluid line or at the pump outlet.

Meters are shock proof and isolated from the fluid handled and the assembly is enclosed in a TPE moulded shroud.

Meter has a led light that indicates when the solenoid valve linked with the meter is open when used in an Inventory Management System.

MODELS AND TECHNICAL DATA					
	366 050	366 053	366 055		
Wetted parts	ALUMINIUM, LCP, AISI 316 stainless steel, NBR	<b>PVC</b> , LCP, AISI 316 stainless steel, Viton <sup>®</sup>	AISI 316 STAINLESS STEEL, LCP, Viton®		
Applications	Medium pressure dispense of lubricants up to 5.000 mPa	Low pressure dispense of DEF / AdBlue <sup>®</sup> , windshield wash and antifreeze solutions	Medium pressure dispense of DEF / AdBlue®, windshield wash and antifreeze solutions		
Connection threads	1/2" BSP (F)	1/2" BSP (F)	1/2" BSP (F)		
Flow range	1 - 30 l/min	1 - 50 l/min	1 - 50 l/min		
Pulses per litre	328 ppl	320 ppl	320 ppl		
Accuracy	+/- 0.5 %	+/- 0.5 %	+/- 0.5 %		
Maximum operating pressure	100 bar	30 bar	100 bar		
Temperature range (fluid)	-10 °C to 60 °C	-10 °C to 60 °C	-10 °C to 70 °C		

#### 3/4" HIGH VOLUME PULSE TRANSMITTER, 80 L/MIN

Oval gear meter for use as in-line meters for oil and diesel. It can be wall mounted in the fluid line or at the pump outlet. Double reed switch circuit board makes possible detecting when meter counts backwards.

Meters are shock proof and isolated from the fluid handled and the assembly is enclosed in a TPE moulded shroud.

Meter has a led light that indicates when the solenoid valve linked with the meter is open when used in an Inventory Management System.

MODELS AND TECHNICAL DATA				
	366 057			
Wetted parts	ALUMINIUM, LCP, AISI 316 stainless steel, NBR			
Applications	Medium pressure dispense of diesel and lubricants up to 5.000 mPa			
Connection threads	3/4" BSP (F)			
Flow range	8 - 80 l/min			
Pulses per litre	109 ppl			
Accuracy	+/- 0.5 %			
Maximum operating pressure	100 bar			
Temperature range (fluid)	-10 °C to 60 °C			

## **OTHER METERS AND ACCESSORIES**





#### PRESET DIGITAL METER

#### 365 300 Preset digital meter

Oval gear hose end meter with preset function. Preset mode dispensing allows hands off operation as the meter automatically shuts off once the preset volume is delivered. Meter with digital display, works with four easy to replace 1,5 V AAA alkaline batteries. Includes inlet swivel and rigid outlet with non-drip nozzle.

#### HOSE END METER FOR WATER **BASED FLUIDS**

#### 365 575 Hose end meter for water based fluids

Oval gear hose end meter with electronic display for measured delivery of windshield washer, coolant and antifreeze solutions. Display is powered with two easy to replace 1,5 V AAA alkaline batteries. Meter can measure in litres, quarts, pints and US gallons. The meter is flange coupled delivery gun 186 300. Fluid inlet: 1/2" BSP (F). Maximum flow: 30 l/min. Maximum working pressure: 30 bar. Operating temperature range: 10 to 60 °C (14 to 140 °F).

#### DELIVERY GUN FOR WATER **BASED FLUIDS**

#### 186 300 Delivery gun for water based fluids

Delivery gun with reinforced polyamide body and stainless steel valve mechanism for use with fluids like windshield wash solutions, glycol solution (anti-freeze) and other water based solutions. Includes brass inlet swivel with 1/2" BSP (F) connection thread and flexible outlet with 90° angled nozzle with quarter turn opening / closing non-drip tip.





They fit all metered and non-metered oil guns EC30, PA40, MC30, MP30 and MC30 OG. Connection thread: 1/2" BSP (M). Non-drip tips are manufactured in brass.

- **369 224** Flexible outlet with automatic opening / closing non-drip tip.
- 369 228 Flexible outlet with 90° angled nozzle with quarter turn opening / closing non-drip tip.
- **369 230** Flexible outlet with 90° angled nozzle with automatic opening / closing non-drip tip
- 369 232, 60° rigid outlet with quarter turn opening / closing non-drip tip.
- 369 234 Formable outlet with quarter turn opening / closing non-drip tip.
- 369 241 Formable outlet with quarter turn opening / closing narrow (Ø 8 mm) non-drip tip.
- 369 244 Rigid straight outlet with semiautomatic non-drip tip. For MP30 mechanical preset meter.

369 606 Pack of four color coded protectors. For mounting at the EC30 and MC30 OG meters and PA40 oil gun outlets.



369 236 - 369 237



ACCESSORIES 3/4" CONNECTION THREAD OUTLETS

They fit all EC70 and PA70 metered and non-metered guns. Connection thread: 3/4" BSP (M) and bonded washer seal.

369 236 Flexible outlet with semiautomatic non-drip tip. 369 237, 30° angled rigid outlet with semiautomatic non-drip tip.



## GREASE GUNS AND ACCESSORIES

413 077

415 002



#### 415 000 High pressure grease electronic-metered control gun Includes:

Z-swivel, with no outlet accessories.

High pressure grease control guns with ergonomic body and trigger designed to reduce operator hand fatigue. Manufactured in aluminium with steel insert for high pressure. Maximum working pressure: 500 bar (7,150 psi). Inlet thread: 1/4" BSP (F). Outlet thread: 1/8" BSP (F).

#### 414 300 - 414 100



#### **GREASE CONTROL GUN SWIVELS**

Equipped with ball bearings for easy articulation even at high pressure. For best results, use a straight swivel between the pump and distribution hose and Z swivel between the hose and grease control gun. Maximum working pressure: 500 bar (7,150 psi).

414 100 Straight grease swivel. 1/4" BSP (MF). 414 200 "L" grease swivel. 1/4" BSP (MF). 414 300 "Z" grease swivel. 1/4" BSP (MF).

Grease control gun with z-swivel (PN 414 300), rigid outlet and 3 jaw connector assembly (PN 741 300).

#### 413 081 Grease control gun

Grease control gun with 450 mm double steel braid reinforced rubber hose (PN 140 050) with 3 jaw connector (PN 121 050).

#### 413 082 Grease control gun with z-swivel

Grease control gun with z-swivel (PN 414 300) and 450 mm double steel braid reinforced rubber hose (PN 140 050) with 3 jaw connector (PN 121 050).

140 050 - 741 300

GREASE CONTROL GUN OUTLETS

741 306 Rigid outlet with hydraulic grease

741 300 Rigid outlet with 3 jaw hydraulic

140 050 Double steel braid reinforced grease

grease connector (121 050).

connector.

hose, 450 mm.

741 304 Rigid outlet.

#### 411 100



#### OVAL GEAR IN LINE GREASE METER WITH ELECTRONIC DIGITAL DISPLAY

#### 411 100 In line grease meter

High pressure oval gear meter with digital display. Batch display in grams (up to 9999 g) and permanent totalizer in kilograms (up to 999999 kg).

Works with two 1,5 V AAA alkaline batteries. Maximum pressure: 500 bar (7,140 psi). Maximum flow range: up to 1 kg/min (2.2 lb/min). Accuracy:  $\pm$  3,0 %. Inlet and outlet connections: 1/8" BSP (F).

NF

## **OIL BARS, SPIGOT VALVES AND OTHER FLUID DISPENSE GUNS**



361 200 - 361 100



#### OIL BAR AND SPIGOT VALVE

#### 361 200 Oil bar

Oil bar to dispense up to four products. Delivered with one outlet, up to three additional outlets can be mounted. **361 110 Additional outlet for oil bars 366 550 In-line meter kit for oil bars 361 100 Oil spigot valve** 

For connecting to pumps outlet. Connection thread 3/4" BSP (M).



#### WATER GUNS

For use only with water and antifreeze solutions.

186 000 Water gun
Maximum working pressure 10 bar, connection thread 1/4" BSP (F).
186 010 Water bib
Maximum working pressure 10 bar,

connection thread 1/4" BSP (F). **185 001 Wash gun** 

Maximum working pressure 30 bar, connection thread 1/2" BSP (F).



187 000 - 187 001

SPRAY GUNS

#### 187 000 Spray gun

Min. - max. pressure: 3 to 10 bar, connection thread 1/4" BSP (F). Aluminium gun body and 1 litre aluminium container.

#### 187 001 Spray gun

Min. - max. pressure: 3 to 10 bar, connection thread 1/4" BSP (F). Aluminium gun body, metal outlet and 1 litre plastic container.

#### 184 000 Spray gun

Min. - max. pressure: 4 to 10 bar, connection thread 1/4" BSP (F). Plastic gun body, metal outlet and 0.75 litre plastic container.

#### 184 050 Spray gun

Min.- max. pressure: 4 to 10 bar, connection thread 1/4" BSP (F). Plastic gun body, plastic outlet and 0,75 litre plastic container.

199 800

188 000 - 188 100



#### INDUSTRIAL QUALITY BLOW GUNS

Aluminium blow guns with anti-slide grip. High air flow and wide range of accessories. Maximum minimum pressure: 3 to 8 bar, connection thread: 1/4" BSP (F). Includes extra-quite nozzle.

188 000 Heavy Duty blow gun 188 100 Compact blow gun

Blow guns accessories:
180 801 High flow nozzle
180 802 Extra-quite nozzle (standard in Industrial Quality blow guns).
180 803 Anti splash protection
180 800, 150 mm extension tube
Two or more tubes can be combined for getting an extra large tube. 184 200 - 184 201



#### THERMOPLASTIC BLOW GUNS

184 200 Thermoplastic blow gun 1/4" BSP (F).
184 201 Thermoplastic blow gun with flow regulator 1/4" BSP (F).



#### TIRE INFLATOR GUNS

**195 100 Approved tire inflator** Tire inflator approved following 86 / 217 CEE directive. 500 mm rubber hose with connecting clip. Connection thread: 1/4" BSP (F). **199 800 Standard tire inflator** 650 mm rubber hose with connecting clip. Connection thread: 1/4" BSP (F). 05

ALVES

# FLUID MANAGEMENT SYSTEM

NEX·U·® NEW GENERATION FLUID MANAGEMENT SYSTEM.	92
NEX-U-® CONNECTABILITY	98







## **NEX·U·® NEW GENERATION FLUID MANAGEMENT SYSTEM**





## THE GOOD HAS JUST GOTTEN BETTER

After years of field proven reliable performance with the AMS system, SAMOA is proud to introduce NEX-U- $^{\circ}$  Fluid Management System. NEX-U- $^{\circ}$  is a hybrid system that combines wireless flexibility with hard wired reliability.

#### WIRELESS FLEXIBILITY

- Data can be transmitted wirelessly among the different system components, avoiding long and expensive cable runs.
- Easy to add new components as required as your maintenance needs grow.
- System uses existing Wi-Fi® networks, simplifying its installation. No need for special, custom made, network components.

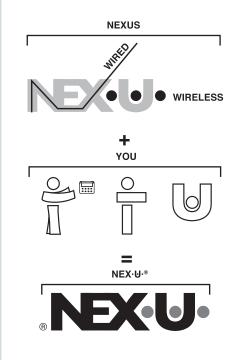
#### HARD WIRED RELIABILITY

- Constant and reliable power source always present for reliable energizing of solenoid valves.
- No empty batteries to let you down.
- Hard-wired data transmission to avoid interferences and other obstacles which can make difficult wireless data transmission.

**NEX-U.**<sup>®</sup> has been conceived with the user in mind, making fluid management and fluid inventory control an easy, trouble free activity. **NEX-U.**<sup>®</sup> contributes to increase maintenance operations profitability and productivity:

- Provides total control and record of each and every fluid dispense.
- Secures access to fluids only to authorized technicians.
- Provides accurate, real time fluid inventory information.

## NEXUS + YOU = NEX·U·®



NEX·U<sup>.®</sup> name combines the Latin word "NEXUS", which means connection, with "U" (You), the system User, the Human.

06

MANAGEMENT Systems

#### CENTRAL PROCESSING UNIT

#### U∙net

U-net is the key NEX-U-<sup>®</sup> component. Using a powerful 2,4 Ghz processor, 4 Gb RAM and with 64 Gb storage capacity, it controls all the system functions and manages the wired and wireless communication among the NEX-U-<sup>®</sup> components.

U-net also includes the U-track software. U-track can be available through an existing or a new network and in any licensed terminal. It can also be available as a stand alone system, with access through the U-dat keypads.

Unet has the following communication parts.

- USB and RS232 for connecting peripheral accessories (ticket printer, RFID card reader, etc.).
- Ethernet port, to connect NEX·U·<sup>®</sup> to the workshop network using a router or a PC.
- Can-Bus in and out parts; for Hard-wired connection with other system components.

#### PC SOFTWARE

#### U∙track

A powerful software package that gives you full control of fluid usage and inventory. It is a web based software that allows multiuser applications. All PCs or tablets under the same network can have access to U-track (multiple user licenses required). U-track can work using Windows or Linux operating systems.

U-track allows a simple, intuitive, system set-up and simplifies regular maintenance tasks like adding and deleting users, keeping fluid inventory and generating powerful reports. Thanks to U-track you will be able to:

- Simple and intuitive system set-up
- Simplified system maintenance (manage users, fluid inventory, etc.).
- Manage all the system hard-wired and wireless communication.
- Generate a wide variety of reports, which can be easily exported in Excel format.
- Record and manage Validated Preset Transactions (required for operating with U-Vision<sup>+</sup>)
   Transform any PC or any other terminal device in the workshop in a NEX-U.<sup>®</sup> virtual keypad

(multiple user licenses required).

#### U·track also contributes to increase your operations efficiency and profitability:

• Keeps control of every drop of fluid dispensed in the system.

• Improves inventory accuracy, generating automatic warnings and email notifications for reordering and critical predefined inventory levels.

• Generates a variety of reports, to help you to track dispense information such as date and time, technician, work order, fluid dispensed, volume delivered, etc.

U-track makes also possible communicating with most workshop DMS systems.

U·track can operate using a PC connected to U·net and within a Wi-Fi<sup>®</sup> network, or as a stand alone component. In this case, access to U·track is done using the U·dat keypad.

#### Product specifications are subject to change without prior notice

⊌track







NF







NEXU

SAMOA

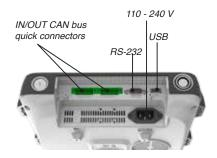
⊌dat

## SYSTEM ACCESS KEYPAD. CONTROL HANDLE WITH A DISPLAY AND ACCESS KEYPAD

#### SYSTEM ACCESS KEYPAD

System Access Keypad includes a 7" full color graphics display and a complete QWERTY keypad. U-dat allows system access to technicians either though a PIN code or using a RFID card.

**U-dat** supports Can-bus cable communications, that transmits data and the power to open the solenoid valves in the system. Cabling is easy using "plug-and-play" type connectors. U-dat includes the transformer required to simultaneously open up to 8 solenoid valves. U-dat also supports Wi-Fi<sup>®</sup> data communication with other system components. U-dat requires 110 - 240 V power supply.



U·dat connection panel. All wired connections can be done fast and easy without requiring to open U·dat.

⊌vision<sup>+</sup>

#### CONTROL HANDLE WITH A DISPLAY AND ACCESS KEYPAD

#### U.vision+

The backlight display is connected using Bluetooth<sup>®</sup> with a U·valve, U·meter<sup>+</sup> or U·count module and it displays the following parameters:

- Hose reel (fluid outlet number and fluid dispensed type).
- Battery life and Bluetooth® signal strength.
- Volume delivered and operation progress.
- U-valve solenoid valve open or closed.

U-vision<sup>+</sup> includes a six-buttons keypad and it can replace the U-dat keypad for data entry in the system as it allows the following operations:

- User PIN enter.
- Scroll through existing open job orders to select the one corresponding to each operation.
- Enter the volume of fluid to be dispensed.
- Confirm fluid type and transaction.





PIN number



Enter / select

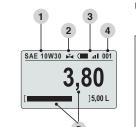
job order number

Enter / select volume to deliver

navigation buttons

 $U{\cdot}vision^+$  is powered with 4 AA 1,5 V alkaline batteries.

- 1 Fluid dispensed type.
- **2** Solenoid valve open or close.
- **3** Battery life and Bluetooth<sup>®</sup> signal.
- 4 Hose reel / fluid outlet number.
- 5 Volume delivered and operation progress.



## NEX-U-® FLOW CONTROL COMPONENTS



NEX·U·<sup>®</sup> offers multiple options for controlling fluids flow. All of them are based in a pulse meter and a 24 DC solenoid valve using a constant and reliable power source for dependable and accurate flow control. All NEX·U·<sup>®</sup> flow meters include a double reed switch. This allows detecting changes in the flow direction.

#### FLOW VALVE

**U-valve** combines in a compact unit a high accuracy pulse meter, a solenoid valve and a large and cleanable fluid screen filter with the electronics required to control the meter and valve operation and to communicate with other system components. Reduces installation time and eliminates the risk of leak when using separate components. It has a large, high visibility LED display showing the U-valve number assigned in the system, four colored LED lights that show the U-valve operation for diagnosis and two buttons for system configuration. U-valve supports Can-bus cable communication that transmits data and the electric power required to open the solenoid valve. It also supports Bluetooth<sup>®</sup> communications for connecting with a U-vision or a U-vision+ fluid handle with display. Requires 24 V DC supplied by a U-dat or a U-power module.

#### U.valve<sup>+</sup>

Same as the U-valve it also supports Wi-Fi® to communicate with other system components.

U-valve and U-valve+ wired connections use fast connection in/out Can-bus terminals.

Component	Pulse meter	Solenoid valve	Communication module	<b>Bluetooth</b> <sup>®</sup>	₩i-Fi®	Materials and Inlet / outlet ports available
U∙valve	Yes	Yes	Yes	Yes	-	Aluminum 1/2"
U∙valve <sup>+</sup>	Yes	Yes	Yes	Yes	Yes	Aluminum 1/2"

## Uvalve Uvalve<sup>+</sup>



# 06

#### FLOW METER

#### U∙meter

High accuracy pulse meter that includes, in a compact unit, the electronics required to control the meter and valve operation and communication with other system components through a Can-bus connection. It has an LED display showing the U-meter number assigned in the system, four colored LED lights that show the U-meter operation for diagnosis and two buttons for system configuration. Equipped with fast connection in/out Can-bus terminals. Available in different materials and sizes to match different applications. Only for connection with U-dat, an adjacent U-meter, U-valve or U-valve<sup>+</sup>. Requires a 24 V DC solenoid valve (U-dat or U-power).

#### U∙meter+

Same as the U·meter, it also supports Bluetooth<sup>®</sup> communication for connecting it to a U·vision or U·vision<sup>+</sup> delivery handle.

Component	Pulse meter	Solenoid valve	Communication module	<b>Bluetooth</b> ®	₩i-Fi®	Materials and Inlet / outlet ports available
U∙meter	Yes	-	Yes	-	-	Aluminum 1/2" and 3/4"
U∙meter <sup>+</sup>	Yes	-	Yes	Yes	-	PVC & SS 1/2"



⊌meter ⊌meter<sup>+</sup>

U·meter in stainless steel (windshield wash, DEF, antifreeze).



U·meter<sup>+</sup> in aluminum (lubricants, antifreeze solutions).



## NEX·U·® FLOW CONTROL COMPONENTS. NEX·U·® ACCESSORIES

## Upulser Upulser<sup>+</sup>



3/4" aluminum. U·pulser for high volume lubricants and diesel.



1/2" aluminum. U·pulser+

## ⊌count<sup>+</sup>



Stainless steel U·pulser and solenoid valve controlled using a U·count<sup>+</sup> module.

## PULSE METER

#### **U**·pulser

High accuracy line pulse meter. Equipped with connection terminal and valve open indication light. Only for connection to a U-count module. This meter does not have a display or function buttons. Available in different materials and sizes to match different applications. Requires a 24 V DC solenoid valve.

#### U.pulser+

High accuracy line pulse meter module combined with a 24 V solenoid valve to start and stop fluid flow and an inlet filter screen. Reduces installation time and eliminates the risk of leak when using separate components. Equipped with fast connection in/out Can-bus terminals. Only for connection to a U-count module. This meter does not have a display or function buttons.

Component	Pulse meter	Solenoid valve	Communication module	<b>Bluetooth</b> ®	₩i-Fi®	Materials and Inlet / outlet ports available
U∙pulser	Yes	-	-	-	-	Aluminum 1/2" and 3/4" PVC & SS 1/2"
U·pulser+	Yes	Yes	-	-	-	Aluminum 1/2"

#### FLUID CONTROL MODULE

#### U.count+

Fluid control module that includes a high visibility LED display and the software required for controlling any U-pulser or U-pulser<sup>+</sup> and solenoid valve combination with the rest of the NEX-U.<sup>®</sup> system components. The LED display shows the U-valve number assigned in the system and four colored LED lights show the operation of the valve for diagnosis and two buttons for system configuration. U-count supports Can-bus hard wired communication that transmits data and power required to open the solenoid valve, Wi-Fi<sup>®</sup> for data communication with other system components and Bluetooth<sup>®</sup> to communicate with a U-Vision or U-Vision<sup>+</sup> handle.

Component	Pulse meter	Solenoid valve	Communication module	<b>Bluetooth</b> *	₩i-Fi®	Materials and Inlet / outlet ports available
U∙count <sup>+</sup>	-	-	Yes	Yes	Yes	N/A

Air solenoid valve

to the pump.

to control air supply



U-pulser with solenoid valve and y-strainer assembly for lubricants.

## NEX-U ACCESSORIES

#### Solenoid valves

NEX·U<sup>®</sup> requires 24 V DC, normally closed solenoid valves to operate. U·valve, U·valve<sup>+</sup> and U·pulser<sup>+</sup> include a solenoid valve. For other metering elements, a solenoid valve compatible with the fluid and the application requirements must be used. SAMOA offers a complete offering of solenoid valves in different materials and sizes to meet your demands.

#### **U**·power

Supply module for energizing solenoid valves when a U-dat keypad is not used. 110- 240 V AC input; 24 V DC output. Two models available:

U power (75 w) can be used to energize a maximum of 2 solenoid valves.

U-power<sup>+</sup> can (300 w) be used to energize a maximum of 8 solenoid valves.

## NEX-U-® REMOTE DISPLAYS - INVENTORY CONTROL MODULE

#### REMOTE LED DISPLAY

#### U∙view

Is a remote, high visibility, LED display that shows the volume delivered through various U-valves (no simultaneous operation supported). U-view supports Wi-Fi<sup>®</sup> and hard wired communication. U-view requires hard-wired connection (data and power) to a U-dat keypad or to a 110 - 240 V AC power supply using a 24 V DC external transformer.

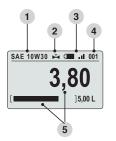
#### CONTROL HANDLE WITH BACKLIGHT DISPLAY

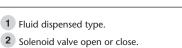
#### U∙vision

Is a control handle with backlight display. It is connected to a U-valve, U-meter<sup>+</sup> or U-count by Bluetooth<sup>®</sup>.

U-vision displays the hose reel (fluid outlet) number, the type of fluid delivered, the battery life and Bluetooth<sup>®</sup> signal strength, the solenoid valve (open or closed) status, the volume delivered and delivery progress.

U-vision is powered with 4 AA 1,5 V alkaline batteries.





- 3 Battery life and Bluetooth<sup>®</sup> signal.
- 4 Hose reel / fluid outlet number.
- 5 Volume delivered and operation progress.

#### TANK LEVEL MONITOR MODULE

Tank level monitor module to control two tanks. When mounted in a NEX-U.<sup>®</sup> system it keeps real time inventory and increases operation safety preventing air entering into pumps when the tank is empty and overflow during clean oil delivery and in waste oil storage tanks. It can also be used to control the general air supply to the pumps.

**U**-tank has two independent graphic displays and level bars, each of them shows the inventory available in each tank. It also has a set-up keypad for inventory adjustment if required<sup>(1)</sup>.

The number of input and output ports are:

- One analogical input per tank for a probe (pressure or ultrasonic probe) with 4-20 mA or 0-10V
- Three digital inputs per tank for a low, intermediate or high level probe<sup>(1)</sup>.
- One output per tank for a solenoid valve to control air supply to each pump.
- One output per tank for an electro-pneumatic valve to prevent tank overfill

• One output for controlling an air solenoid valve to stop the air supply to all pumps during the time the workshop is closed.

U-tank supports Can-bus wired and Wi-Fi® wireless communication with other NEX-U-® system components. It requires a 110 -240 V AC supply.

(1) The use of digital probes does not allow real time inventory monitoring. NEX-U.<sup>®</sup> will use declining balance for inventory control and will require manual inventory adjustment.

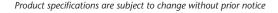


Uvision

**SAMOA** 



# Utank

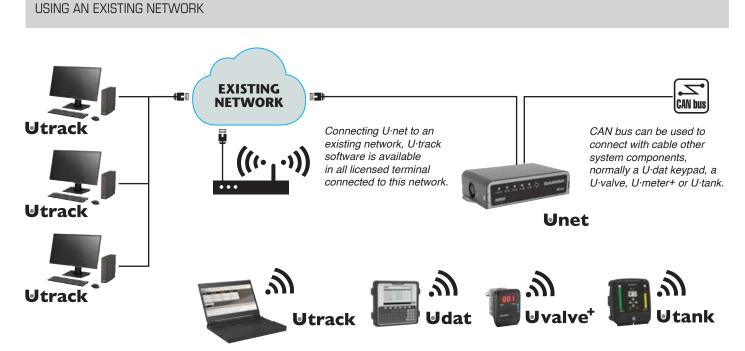




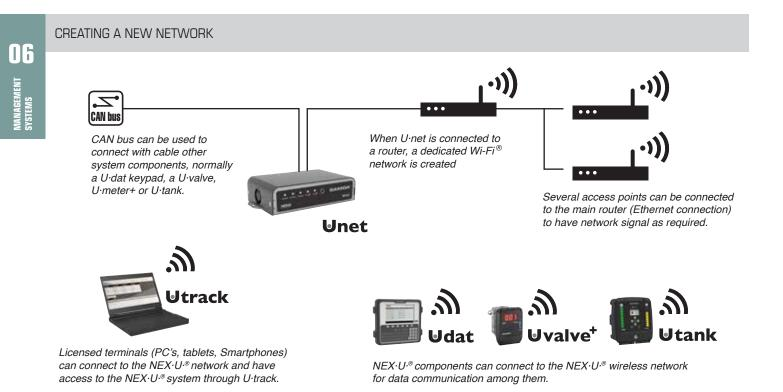
## **CREATING A WIRELESS NETWORK**

There are two possibilities of creating a wireless network:

- Using an existing Wi-Fi<sup>®</sup> network. Requires access to an existing network wireless credentials.
- Creating a dedicated Wi-Fi ® network. New wireless credentials are created for this network.
- In both cases IP addresses, network and default gateway, are required. The key component is U.net.



If the network uses Wi-Fi<sup>®</sup>, NEX·U<sup>®</sup> components with Wi-Fi<sup>®</sup> can connect to the network via Wi-Fi<sup>®</sup>. Additionally, other licensed terminals (Laptops, tablets, Smartphones) can have access to U·track.

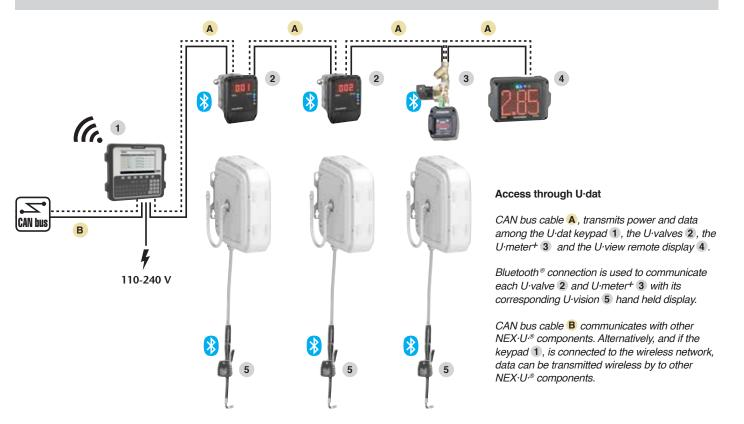


## NEX-U-® CONNECTABILITY

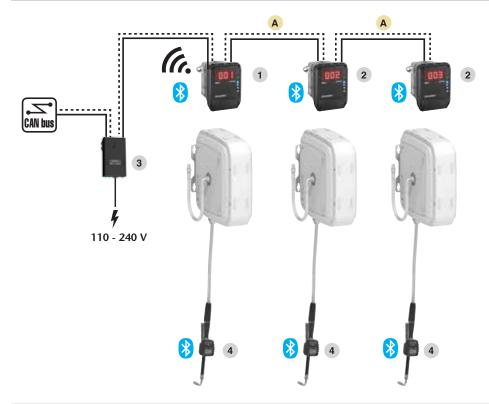


NEX·U·<sup>®</sup> provides maximum flexibility in the way the user interacts with the system, the most effective connection method and enhanced reporting capability.

#### ACCESS THROUGH U.DAT



#### ACCESS THROUGH U-VISION+



#### Access through U-vision+

Power and Data are transmited using CAN bus cable A among the U·valve+ 1 and the other U·valves 2. Power to energize the solenoid valves is ampplied by the U·power 3, connected to U·valve+ 1.

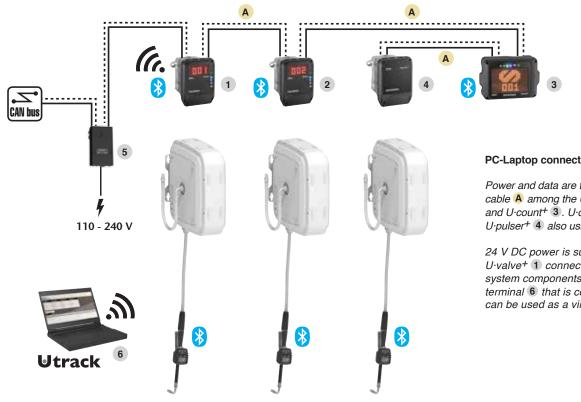
Each U·valve<sup>+</sup> 1 and U·valve 2 is connected to its corresponding U·vision<sup>+</sup> 4, hand-held display and systems access Keypad.

Wireless data transmission is done by U·valve<sup>+</sup> 1.



## **NEX-U-® CONNECTABILITY**

PC - LAPTOP CONNECTION



#### **PC-Laptop connection**

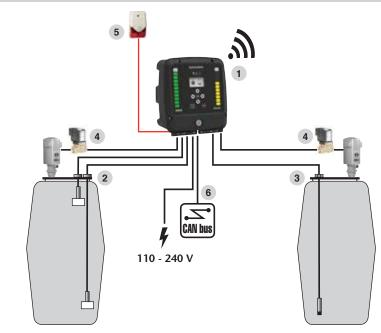
Power and data are transmited using CAN bus cable A among the U-valve+ 1, U-valve 2 and U-count+ 3. U-count+ 3 is connected to U·pulser+ 4 also using CAN bus connection.

24 V DC power is supplied by U·power 5 to U·valve+ 1 connects using Wi-Fi® with all system components, including any licensed terminal 6 that is connected to U·track and can be used as a virtual access keypad.

#### TANK MONITORING

NF

MANAGEMENT



#### CAN BUS FAST CONNECTION



U·dat, U·valve, U·meter, U·count, U·tank and U-net use in/out CAN bus fast connectors that make cabling easier, faster and prevent disconnections.

#### Tank monitoring

U-tank 1 can monitor up to two tanks. Each tank can be fitted with low and high level sensors 2 or with a pressure gauge 3 for real time control of the inventory in the tank. U tank 1 can also control pump operation opening or closing an air solenoid valve 4 that prevents pump running dry or air entering the oil distribution lines if there is no oil in the tanks.

U-tank 1 can also control a remote flash hight or siren 5 to anounce when any tank is empty. U-tank 1 can communicate with other NEX-U<sup>®</sup> elements using Wi-Fi<sup>®</sup> or through CAN bus 6 wired connection.

# WASTE OIL EQUIPMENT

USED FLUID COLLECTION UNITS	102
WASTE OIL SUCTION AND GRAVITY RECEIVERS, 100 AND 70 LITRES	103
WASTE OIL DRAIN UNITS / SPECIALTY DRAINERS	104
WASTE OIL EVACUATION PUMP KITS	105
EVACUMASTER WASTE OIL SUCTION UNIT	.106
WASTE OIL EQUIPMENT ACCESSORIES	.107







## **USED FLUID COLLECTION UNITS**

obile units designed for the collection of used fluids like motor oil, gear oil, antifreeze and coolant fluids as well as other no aggressive A-III class automotive fluids.

Models for gravity collection are fitted with a telescopic bowl and they can be used under vehicle hoists or inside lubrication pits for collection of the used fluid.

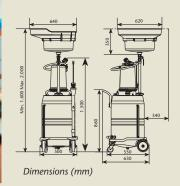
Models fitted with a pneumatic vacuum pump can be used for extracting waste oil though the vehicle motor oil dipstick tube using an adequate adaptor or suction cane. The pneumatic suction pump has no moving, no wear parts, and can achieve up to 80% vacuum. Suction units include a complete set of suction canes and adaptors.

Once full, the reservoir can be discharged either using a remote pump through a hydraulic type connector fitted to the bottom of the unit, with a piston pump attached to the unit or pressurizing the unit reservoir at 0,5 bar (3.5 psi) maximum with a tire inflator.

## **100** LITRES

COMMON FEATURES





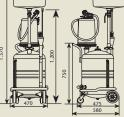
- 100 litres (26 gallons) capacity steel reservoir, with side level gauge.
- Tray for tools, washers, plugs, etc. on top of the reservoir.
- One piece molded spoiler for securing the discharge hose in pressure discharge models.
- Two reinforced casters and two reinforced fixed wheels.
- Steel tank with epoxy powder coating.
- Models for gravity collection include a telescopic collection bowl, with an oversized 360° positionable composite extension for wider reach, and an anti splash grid that can hold used filters for draining.

## **70** Litres

## COMMON FEATURES







Dimensions (mm)

- 70 litres (17 gallons) capacity steel reservoir, with side level gauge.
- Two reinforced casters and two reinforced fixed wheels
- Steel tank with epoxy powder coating.

# WASTE OIL SUCTION AND GRAVITY RECEIVERS, 100 AND 70 LITRES



**USED FLUID COLLECTION UNITS - SUCTION COLLECTION** 



**Combined waste oil suction and gravity collection units, with transparent chamber.** Units with a 10 litres transparent chamber that can be used as a vacuum reservoir and allows an immediate inspection of the extracted waste oil. They can be used remotely once vacuum is created inside the steel reservoir. Discharge through a 1,5 m discharge hose pressurizing the unit. Includes safety valve to avoid over pressurization.

## 372 000, 100 litres combined waste oil suction and gravity collection unit, with transparent chamber

373 000, 70 litres combined waste oil suction and gravity collection unit, with transparent chamber



**Combined waste oil suction and gravity collection units.** They can be used remotely once vacuum is created inside the steel reservoir. Discharge is done through a 1,5 m discharge hose pressurizing the unit. Includes safety valve to avoid over pressurization.

372 500, 100 litres combined waste oil suction and gravity collection unit

373 500, 70 litres combined waste oil suction and gravity collection unit



**Waste oil suction collection units with transparent chamber.** Units include a 10 litres transparent chamber that can be used as a vacuum reservoir and allows an immediate inspection of the extracted waste oil. They can be used remotely once vacuum is created inside the steel reservoir. Discharge through a 1,5 m discharge hose pressurizing the unit. Includes safety valve to avoid over pressurization.

## 372 100, 100 litres waste oil suction collection unit with transparent chamber

## 373 100, 70 litres waste oil suction collection unit with transparent chamber



MASTE OIL

**Waste oil suction collection units.** They can be used remotely once vacuum is created inside their steel reservoir. Discharge through a 1,5 m discharge hose pressurizing the unit (except model 371 600). Includes safety valve to avoid over pressurization.

372 600, 100 litres waste oil suction collection unit

- 373 600, 70 litres waste oil suction collection unit
- 371 600, 24 litres waste oil suction collection unit



## **WASTE OIL DRAIN UNITS / SPECIALTY DRAINERS**

DRAIN UNITS - GRAVITY COLLECTION



**Gravity collection with pressure discharge.** Discharge is done through a 1,5 m hose pressurizing the unit at 0,5 bar (3.5 psi). Includes a safety valve to avoid over pressurization.

#### 372 400, 100 litres gravity waste oil drainer. Pressure discharge

373 400, 70 litres gravity waste oil drainer. Pressure discharge



**Gravity collection with pump discharge.** Discharge is done through a 1:1 pressure ratio pneumatic piston pump attached to the back of the unit reservoir and 1,5 m hose with a hydraulic type coupler.

372 200, 100 litres gravity waste oil drainer. Pump discharge

373 200, 70 litres gravity waste oil drainer. Pump discharge

**Gravity collection with remote pump discharge.** Discharge is done connecting the unit to a wall mounted discharge pump kit though a hydraulic coupler located at the bottom of the reservoir.

372 300, 100 litres gravity waste oil drainer. Remote pump discharge

373 300, 70 litres gravity waste oil drainer. Remote pump discharge

Low level mobile drainers for gravity collection of waste oil and used antifreeze solutions. Recommended to use when a hoist or a service pit is not available. Gravity discharge using an evacuation pump kit (PN 559 100) through a dry break hydraulic connector (PN 950 352, not included). **435 000 Low level mobile drainer, 20 litres** 20 litres (5.2 US gallons)

#### **436 000 Low level mobile drainer, 95 litres** 95 litres (25 US gallons)

#### 436 100 Anti-freeze recovery unit

Low level drainer 436 000 equipped with a DF50 diaphragm pump. Thanks to the diaphragm pump and the delivery gun is possible to reuse the antifreeze.



**USED FLUID COLLECTION UNITS - SPECIALTY DRAINERS** 

#### 437 300 Motor Bike waste oil drainer, 35 litres

Unit with low profile pivoting bowl for gravity collection from motorbikes on service lifts. Air pressure discharge. The discharge hose also serves as level gauge. Includes a safety valve and an air pressure regulator, factory set to guarantee a low pressure and safe discharge of the unit. Maximum/minimum height of the top edge of the bowl: 1.000 / 700 m.



**439 100 Pit rolling drainer**, **95 Litres** Rolling drainer for being installed between pit rails with minimum / maximum width of 1.040 / 1.450 mm. 95 litres (25 US gallons) capacity. Unit includes antisplash grid, four vertical and four horizontal rollers for easy rolling and an 1-1/4" outlet with ball valve. The unit allows the connection of a hydraulic connector for discharging with a discharge pump kit.

Π7

WASTE

## WASTE OIL EVACUATION PUMP KITS



#### WASTE OIL EVACUATION PUMP KITS

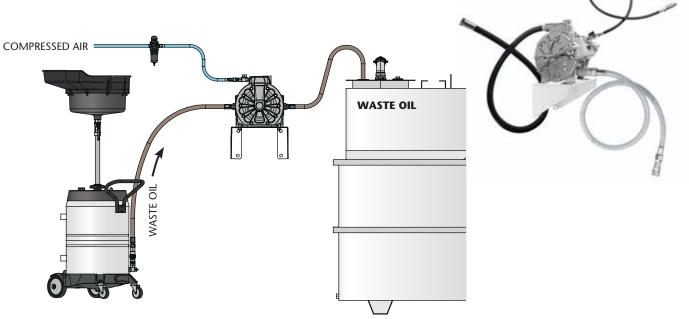
**559 101 Waste oil evacuation pump kit** Special DF100 double diaphragm pump kit for discharging waste oil drainers through a hydraulic coupler. Kit includes: DF100 double diaphragm pump (551 030: improved suction performance, NBR diaphragms) with wall bracket, 1,5 m air connection hose with quick coupler and connector, 1,5 m discharge hose and 1,5 m transparent suction hose with hydraulic connector 950 352.

#### 559 501 Waste oil evacuation pump kit

Same as model 559 101, includes DP200 diaphragm pump 555 030.

#### **Recommended accessories:**

950 303, 3/4" BSP (FF) shut off valve.
950 353, 3/4" hydraulic coupler.
240 500, Air line filter and pressure regulator.
239 001, 3/8" BSPT (M) x 1/4" BSPT (M) adaptor.
945 551, 3/4" BSP (MM) adaptor.



#### WASTE OIL DRAIN AND EVACUATION KIT FOR CONSTRUCTION AND MINING VEHICLES

#### 559 111 Waste oil drain and evacuation kit for construction and mining vehicles

15 m x 1" high volume hose reel with its inlet hose connected to a special DF100 double diaphragm pump. The kit is used for clean, fast and efficient waste oil evacuation from large construction and mining vehicles when connected to the vehicle's engine with a connector compatible with the one at the vehicle drain plug (camlock or hydraulic coupler). The kit includes a 15 m x 1" hose reel, a DF100 aluminium diaphragm pump (551 030: improved suction performance, NBR diaphragms), 1.5 x 3/4" discharge hose and 1,5 m air connection hose with quick coupler and connector.

#### **Recommended accessories:**

**950 303**, 3/4" BSP (FF) shut off valve.

- **950 353,** 3/4" hydraulic coupler.
- **240 500**, air line filter and pressure regulator.
- **239 001**, 3/8" BSPT (M) x 1/4" BSPT (M) adaptor.
- 945 551, 3/4" BSP (MM) adaptor.



VASTE DI

559 111





379 710



## EVACUMASTER WASTE OIL SUCTION UNIT

#### EVACUMASTER WASTE OIL SUCTION UNIT

Single point waste oil suction unit for collecting waste oil directly from the vehicle's engine using a suction cane inserted into the engine oil dip stick tube. The unit is installed alongside the service bay and provides the cleanest method for waste oil collection.

Direct from engine to storage tank eliminates operator contact with waste oil and eliminates splashes and spills of waste oil. It also eliminates the use of mobile units and removes all leaking drain plugs issues.

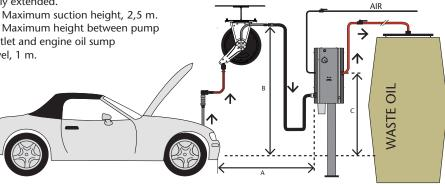
An air operated pump, specially designed for suction applications, extracts the waste oil and pumps it to a remote storage tank. The unit can be used together with a waste oil hose reel (506 503 or 507 503) for extended reach.

The unit includes a special piston pump for waste oil suction, on/off valve, air filter with pressure regulator, vacuum gauge for monitoring the unit performance, extra large capacity suction filter, 3 m suction hose and complete kit of suction canes and adaptors.

#### 379 711 Wall mounted waste oil suction unit 379 710 Pedestal mounted waste oil suction unit

## **TYPICAL INSTALLATION**

**Maximum installation distances:** A: Maximum distance 8 m, including hose reel hose fully extended. B: Maximum suction height, 2,5 m. C: Maximum height between pump outlet and engine oil sump level, 1 m.



### WASTE OIL SUCTION HOSE REELS



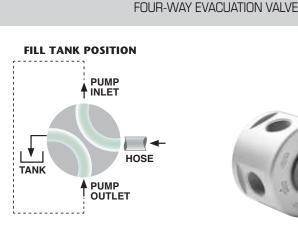
For use with EVACUMASTER units.

#### 506 503 Aluminium single arm waste oil hose reel

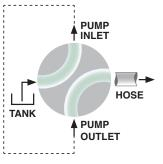
Includes 6 m x 5/8" suction hose and 0,8 m x 5/8" connection hose.

#### 507 503 Individually enclosed waste oil hose reel

Includes 6 m x 5/8" suction hose and 0,8 m x 5/8" connection hose.



**EMPTY TANK POSITION** 





#### 361 300 Four-way evacuation valve.

It simplifies plumbing and allows the use of one pump to pull and push waste fluids on / off their storage tank with the swing of a handle.

The valve is manufactured in anodized aluminum and acetal and it has 1" BSP (F) connection threads

- Lube trucks
- Construction and mining
- Manufacturing facilities.

106

### WASTE OIL EQUIPMENT ACCESSORIES



372 002 / 743 305

372 003

#### WASTE OIL SUCTION ACCESSORIES

#### 372 003 Transparent chamber kit

10 I transparent chamber, mounts on 70 and 100 litres waste oil suction units. Complete with vacuum pump, vacuum gauge and 2 m suction hose with rubber grip and connector for Mercedes Benz vehicles.

#### 737 967 Suction hose kit

2 m transparent suction hose with rubber grip, shut-off valve and connector for Mercedes Benz vehicles.



#### WASTE OIL COLLECTION BOWLS

#### 372 002 Collection bowl for 100 litres waste oil receivers

Includes 20 I metal bowl, oversized extension and anti-splash grid, tube, shut-off valve, swivel and adapter for fixing the tube to receivers.

#### 373 002 Collection bowl for 100 litres waste oil receivers

Includes 20 I metal bowl, tube, shut-off valve, swivel and adapter for fixing the tube to receivers.

#### 743 305, 20 litres collection bowl

20 I metal bowl with tube and 2" bung adaptor for fixing to an empty drum.



#### DRUM TROLLEYS

#### 432 000, 185 kg / 200 litres drum trolley

431 000, 50 kg drum trolley





372 003

07

WASTE OIL



### WASTE OIL EQUIPMENT ACCESSORIES

#### HYDRAULIC CONNECTORS

#### SHUT OFF VALVES

#### CONNECTION ADAPTORS



Dry-Brake hydraulic couplers and connectors. **950 352**, 3/4" BSP (F) hydraulic connectors. **950 353**, 3/4" BSP (F) hydraulic coupler.

**950 354,** 1" BSP (F) hydraulic connectors. **950 355,** 1" BSP (F) hydraulic coupler.

**950 356**, 1-1/2" BSP (F) hydraulic connectors. **950 357**, 1-1/2" BSP (F) hydraulic coupler.



**950 303**, 3/4" BSP (FF), 40 bar quarter turn valve **950 306**, 1" BSP (FF), 40 bar quarter turn valve **950 312**, 1-1/2" BSP (FF), 25 bar quarter turn valve **950 308**, 2" BSP (FF), 25 bar quarter

turn valve



945 551, 3/4" BSP (MM) 945 555, 1" BSP (MM) 945 724, 1 1/2" BSP (MM) 945 681, 1 1/2" BSP (M) - 1" BSP (M) 945 552, 1" BSP (M) - 3/4" BSP (M) 945 554, 3/4" BSP (M) - 1/2" BSP (M) 945 557, 1/2" BSP (M) - 3/8" BSP (M) 945 567, 2" BSP (M) - 1 1/2" BSP (M) 945 565, 2" BSP (M) - 1" BSP (F)



#### SUCTION CANES AND ADAPTORS

737 950 Suction canes and adaptors set

Includes canes Part No. 739 949, 737 952, 737 953, 737 954, 737 955 and adapters Part No. 737 947 and 737 948.

#### 737 972 Suction canes and adaptors set with canes holder

Canes and adaptors set Part No. 737 950 with a suction canes holder.

INDIVIDUAL WANDS AND ADAPTORS					
PART No.	ТҮРЕ	<b>DESCRIPTION OD X ID X LENGTH</b>			
737 952	Flex	6 x 4 x 700 mm			
737 953	Flex	8 x 6 x 700 mm			
737 954	Rigid Copper	5 x 4 x 700 mm			
737 955	Rigid Copper	6 x 5 x 700 mm			
737 949	Flex	7 x 5 x 1,000 mm			
737 958	Flex	6 x 4 x 1,200 mm			
737 959	Flex	8 x 6 x 1,200 mm			
737 946	Flex	8 x 6 x 1,700 mm			

# $\boldsymbol{08}$ diesel, oil and adblue®/def electric pumps and kits

DC DIESEL PUMPS AND KITS - POLUX SERIES	110
AC DIESEL PUMPS AND KITS - POLARIS SERIES	111
DIESEL PUMP ACCESSORIES	113
OIL PUMPS WITH ELECTRIC MOTOR - FLOWSTAR SERIES	114
OIL ELECTRIC PUMP KITS - FLOWSTAR SERIES	.115
ADBLUE®/DEF PUMPS KITS AND MOBILE UNITS - AIR OPERATED PUMPS	.116
ADBLUE®/DEF PUMPS KITS AND MOBILE UNITS - ELECTRIC PUMPS	.117
ADBLUE®/DEF ACCESSORIES	.118





### **DC DIESEL PUMPS AND KITS - POLUX SERIES**

684 530 - 684 451



#### 12 & 24 V DC ROTARY VANE PUMPS - POLUX SERIES

#### 12 and 24 VDC rotary vane pumps for diesel

Self priming pumps with self-adjustable vanes. Pump body made of cast-iron with rustproof treatment, rotor of sintered steel and vanes of acetyl resin. The pump includes a by-pass valve and a built in filter with easy access for cleaning. The pump can be mounted vertically or horizontally, has a carrying handle and 2 m cable with crocodile clamps.

Inlet / outlet connection: 1" BSP (F) or flange coupling.

Maximum suction lift: 2,5 m.

Electric DC motor with IP-55 protection, allows intermittent operation duty with maximum cycles of 30 minutes.

On/off switch and fuse.

PART No.	SUPPLY	CURRENT	POWER	PRESSURE	FLOW RATE
684 530	12 VDC	22 A	140 W	0,8 bar	40 l/min
684 451	12 VDC	38 A	220 W	0,8 bar	60 l/min
684 531	24 VDC	13 A	160 W	0,8 bar	43 l/min
684 450	24 VDC	25 A	240 W	0,8 bar	65 l/min

684 512 - 684 514



12 V PUMP - POLUX SERIES DIESEL TRANSFER KITS

Portable transfer kit with 12 VDC Polux Series pump, delivery hose, nozzle, meter, fittings and suction kit depending on the model.

Order suction accessories separately when not included.

PART No.	PUMP	OUTLET HOSE	NOZZLE	SUCTION KIT
684 512	684 530	4 m (689 024)	Standard (361 000)	-
684 951	684 530	4 m (689 024)	Standard (361 000)	2 m (689 030)
684 514	684 530	4 m (689 024)	Standard + Meter (361 000) + (366 976)	2 m (689 030)
684 461	684 451	4 m (689 021)	Automatic (688 300)	-
684 465	684 451	4 m (689 021)	Automatic + Meter (688 300) + (366 976)	2 m (689 030)

684 460 - 684 464



#### 24 V PUMP - POLUX SERIES DIESEL TRANSFER KITS

Portable transfer kit with 24 VDC Polux Series pump, delivery hose, nozzle, meter, fittings and suction kit depending on the model.

Order suction accessories separately when not included.

PART No.	PUMP	OUTLET HOSE	NOZZLE	SUCTION KIT
684 524	684 531	4 m (689 024)	Standard (361 000)	-
684 526	684 531	4 m (689 024)	Standard (361 000)	2 m (689 030)
684 527	684 531	4 m (689 024)	Standard + Meter (361 000) + (366 976)	2 m (689 030)
684 460	684 450	4 m (689 021)	Automatic (688 300)	-
684 464	684 450	4 m (689 021)	Automatic + Meter (688 300) + (366 976)	2 m - (689 030)

08

### **AC DIESEL PUMPS AND KITS - POLARIS SERIES**

230 V - 50 HZ AC ROTARY VANE PUMPS - POLARIS SERIES

#### 230 VAC - 50 Hz rotary vane pumps for diesel

Self priming pumps with self-adjustable vanes. Pump body made of cast-iron with rustproof treatment, rotor of sintered steel and vanes of acetyl resin. The pump includes a by-pass valve and a built in filter with easy access for cleaning. The pump can be mounted vertically or horizontally and has 1,8 m cable with plug.

Inlet/outlet connection: 1" BSP (F) or flange coupling.

Maximum suction lift: 2,5 m.

Electric AC motor with IP-55 protection, allows continuous operation duty. On / off switch and fuse.

PART No.	SUPPLY	CURRENT	POWER	PRESSURE	FLOW RATE
685 720	230 VAC	2,2 A	370 W	1,7 bar	50 l/min
685 721	230 VAC	3 A	500 W	1,7 bar	70 l/min
685 722*	230 VAC	4,6 A	750 W	1,7 bar	95 l/min

\* Does not include built in filter.

#### 230 V PUMP - POLARIS SERIES DIESEL TRANSFER KITS

230 VAC Polaris Series pump kits, include delivery hose and nozzle, fittings and suction kit depending on the model.

Order suction accessories separately when not included.

PART No.	PUMP	OUTLET HOSE	NOZZLE	SUCTION KIT
685 741	685 720	4 m (689 024)	Standard (361 000)	-
685 974	685 720	4 m (689 024)	Standard (361 000)	2 m (689 030)
685 742	685 720	4 m (689 021)	Automatic (688 300)	-
685 743	685 720	4 m (689 021)	Automatic (688 300)	2 m (689 030)
685 771	685 721	4 m (689 024)	Standard (361 000)	-
685 772	685 721	4 m (689 021)	Automatic (688 300)	-

#### 230 V - POLARIS SERIES DIESEL TRANSFER KITS WITH METER

230 VAC Polaris Series pump, kit with mechanical meter (PN 680 300), delivery hose, fittings, nozzle and suction kit depending on the model. Meter valid for non commercial applications only. Order suction accessories separately when not included.

PART No.	PUMP	OUTLET HOSE	NOZZLE	SUCTION KIT
685 750	685 720	4 m (689 024)	Standard (361 000)	-
685 752	685 720	4 m (689 021)	Automatic (688 300)	-
685 754	685 720	4 m (689 021)	Automatic (688 300)	689 036
685 751	685 721	4 m (689 024)	Standard (361 000)	-
685 753	685 721	4 m (689 021)	Automatic (688 300)	-
685 755	685 721	4 m (689 021)	Automatic (688 300)	689 036











SAMOA

685 720 - 685 722

Product specifications are subject to change without prior notice

**N**8

685 741 - 685 742

685 750 - 685 752



### **AC DIESEL PUMP KITS - POLARIS SERIES**

685 716



WALL MOUNTED TRANSFER 230 V PUMP KITS - POLARIS SERIES

50 or 70 l/min Polaris Series pump on a bracket for wall or tank mounting. The kit includes a 230 V - 50 Hz diesel pump with on/off switch and 1,8 m cable with plug, wall mounting bracket, 4 m delivery hose, nozzle and a three digit meter (PN 680 300) flange mounted to the pump and with a 90° swivelling elbow outlet. Fluid inlet connection 1" BSP (F). Order suction accessory suparately when not included.

Meter valid for non commercial applications only.

PART No.	PUMP	OUTLET HOSE	NOZZLE	METER	SUCTION KIT
685 710	685 720	4 m (689 024)	Standard (361 000)	680 300	-
685 717	685 720	4 m (689 021)	Automatic (688 300)	680 300	-
685 708	685 720	4 m (689 021)	Automatic (688 300)	680 300	689 037
685 713	685 721	4 m (689 024)	Standard (361 000)	680 300	-
685 716	685 721	4 m (689 021)	Automatic (688 300)	680 300	-
685 709	685 721	4 m (689 021)	Automatic (688 300)	680 300	689 037
	w	ALL MOUNTED K	ITS WITH FILTER (689	090)	
685 719	685 720	4 m (689 021)	Automatic (688 300)	680 300 + filter	-
685 718	685 721	4 m (689 021)	Automatic (688 300)	680 300 + filter	-

#### 685 715



WALL MOUNTED 230 V PUMP CABINETS - POLARIS SERIES

50 or 70 l/min Polaris Series pump in a cabinet for wall or tank mounting. The unit includes a 230 V - 50 Hz diesel pump with 1,8 m cable with plug, cabinet with nozzle holder with automatic on/ off switch, 4 m delivery hose, automatic nozzle and a three digit meter, flange mounted to the pump and with a 90° swivelling elbow outlet.

Fluid inlet connection 1" BSP (F). Order suction accessories separately.

Meter valid for non commercial applications only.

PART No.	PUMP	OUTLET HOSE	NOZZLE	METER
685 712	680 720	4 m (689 021)	Automatic (688 300)	680 300
685 715	680 721	4 m (689 021)	Automatic (688 300)	680 300

#### 685 715



#### 230 V PUMP LOCKABLE CABINETS - POLARIS SERIES

50 or 70 l/min Polaris Series pump in a cabinet with safety lock for wall or tank mounting. The unit includes a 230 V - 50 Hz diesel pump with 1,8 m cable with plug cabinet with nozzle holder with automatic on/ off switch, 4 m delivery hose, automatic nozzle and a three digit meter, flange mounted to the pump and with a 90° swivelling elbow outlet.

Fluid inlet connection 1" BSP (F). Order suction accessories separately.

Meter valid for non commercial applications only.

PART No.	PUMP	OUTLET HOSE	NOZZLE	METER
685 777	680 720	4 m (689 021)	Automatic (688 300)	680 300
685 778	680 721	4 m (689 021)	Automatic (688 300)	680 300

N A



## **DIESEL PUMP ACCESSORIES**



#### DIESEL METERS

Nutating-disk meter for diesel with mechanical register. Very low pressure drop; it can be used for gravity fed applications. Resetable partial reading up to 999,9 litres and permanent 6 digit totaliser. 1" BSP (F) inlet and outlet, both with flange for optional flange mounting. The meter allows to orientate the inlet and outlet in four different positions. Maximum working pressure: 10 bar. Flow range: 20 to 100 l/minute. Precision after calibration:  $\pm$  1%. Meter valid for non commercial applications only.

680 300 Diesel meter with mechanical 3 digit register 680 301 Diesel meter with mechanical 4 digit register 689 044 Swivel elbow for meter outlet 1" BSP (MF)

#### DIESEL NOZZLES

361 000 Aluminium manual nozzle. Fluid inlet: 1" BSP (F) - 100 l/min. 689 910 Thermoplastic manual nozzle. Fluid inlet: 1" BSP (F) - 80 l/min.

688 300 Aluminium automatic nozzle. Fluid inlet: 1" BSP (F) - 60 l/min.
688 001 Aluminium automatic nozzle. Fluid inlet: 1" BSP (F) - 80 l/min.
688 100 Aluminium automatic nozzle. Fluid inlet: 1" BSP (F) - 120 l/min.
364 030 Aluminium inlet swivel. 1" BSP (MF) (included in automatic nozzles).

#### **DIESEL FILTERS**

When fitted at the pump outlet they eliminate dirt up 30 microns and the water contained in the diesel. **689 090, 65 l/min diesel filter,** 1" BSP (F). **689 098, 110 l/min diesel filter,** 1" BSP (F).

#### **689 091 Replacement cartridge** For filter 689 090. **689 099 Replacement cartridge** For filter 689 098.

#### SUCTION TUBES

Telescopic suction tubes for connecting directly to the pump inlet. 1" BSP (M) connection, 2" (M) bung adaptor and foot valve with filter, (PN 689 042).

#### 689 035 For drums or tanks with a maximum height of 1m 689 036 For tanks with a maximum height between 1 and 1,75 m 689 037 Suction assembly. Includes 2 m x Ø 25 mm hose, shut off valve and telescopic suction tube 689 036



#### HOSES FOR DIESEL

Rubber hose with metal swagged 1" BSP (M)

 Fittings.
 689 021

 PART No.
 HOSE LENGTH AND Ø

 689 021
 4 m x Ø 19 mm

 689 022
 4 m x Ø 25 mm

 689 023
 6 m x Ø 19 mm



#### PUMP BRACKETS

689 052 Pump wal 756 200 Bracket w		
360 137 Universal drum and IBCs	<b>bracket for</b> 756 200	205 litres

#### CONNECTION ADAPTORS FOR HOSES

689 042 Foot valve with filter for suction tube, 1" BSP (F) 689 015 Brass foot valve with filter for suction tube, 1" BSP (F)

689 041 Suction filter for hose, Ø 25 mm 689 016 Brass suction filter for hose, 1" BSP (F)

689 040 «Y» strainer, 1" BSP (F) 689 019 Brass «Y» strainer, 1" BSP (F)

689 042

689 047 Hose barb adaptors Ø 19 mm with clamps (2 u.), 1" BSP (M) 689 048 Hose barb adaptors Ø 25 mm with clamps (2 u.), 1" BSP (M)

689 017 Brass hose barb adaptor Ø 19 mm with clamps (1 u.), 1" BSP (M) 689 018 Brass hose barb adaptor Ø 25 mm with clamps (1 u.), 1" BSP (M)

689 053 Pump, drum and suction kit connection adaptor, 2 x 1" BSP (M) / 2" BSP (M)







#### SUCTION HOSES

689 031, 4 m x Ø 25mm

689 030

Transparent PVC spring reinforced hoses. Suction hoses include swaged metal 1" BSP (M) fittings and foot valve. **689 030, 2 m x Ø 25 mm** 

\_\_\_\_\_

Product specifications are subject to change without prior notice



### **OIL PUMPS WITH ELECTRIC MOTOR - FLOWSTAR SERIES**

#### 561 012



#### OIL PUMPS WITH 12 AND 24 VDC ELECTRIC MOTOR - FLOWSTAR SERIES

External gear pumps with 12 and 24 V DC motors wit IP55 protection, on/off switch, fuse and 2 m cable with crocodile clamps. Pump can work in interment duty cycles of 30 minutes and has built in by-pass valve. Inlet connection: 3/4" BSP (F). Outlet connection: 1/2" BSP (F). Maximum suction lift: 2,5 m.

PART No.	POWER SUPPLY	ELECTRIC MOTOR POWER	MAXIMUM PRESSURE	MAXIMUM DELIVERY
561 012	12 VDC	200 W	11,5 bar	5,2 l/min
561 024	24 VDC	200 W	12,5 bar	5,6 l/min

#### 561 300 - 561 210

#### OIL PUMPS WITH 230 VAC AND 400 VAC MOTORS - FLOWSTAR SERIES

Internal gear electric pumps for lubricants. 230 V - 50 Hz (single phase) or 400 V - 50 Hz (three phase) motor depending on model, IP-55 protection and on/off switch. Cast iron pump body, sintered steel gears and by-pass valve. Motor with mounting feet, the pump can be mounted horizontally on a flat surface or vertically to a wall.

Models with electronic pressure switch start automatically whenever a pressure drop in the distribution line occurs (i.e. when a delivery gun is opened) and stops once pressure is built again in the line (i.e. when a delivery gun is closed).



PART No.	POWER SUPPLY	ELECTRIC MOTOR POWER	MAXIMUM PRESSURE	MAXIMUM DELIVERY	ELECTRONIC PRESSURE SWITCH
561 100	230 V - 50 Hz	600 W	10 bar	10 l/min	NO
561 101	400 V - 50 Hz	600 W	10 bar	10 l/min	NO
561 110	230 V - 50 Hz	600 W	10 bar	10 l/min	YES
561 200	230 V - 50 Hz	780 W	15 bar	13 l/min	NO
561 201	400 V - 50 Hz	780 W	15 bar	13 l/min	NO
561 210	230 V - 50 Hz	780 W	15 bar	13 l/min	YES
561 300	230 V - 50 Hz	780 W	24 bar	11 l/min	NO
561 301	400 V - 50 Hz	780 W	24 bar	11 l/min	NO
561 310	230 V - 50 Hz	780 W	24 bar	11 l/min	YES

#### 561 610

#### HIGH PERFORMANCE OIL PUMPS WITH ELECTRIC MOTOR - FLOWSTAR SERIES HV

High performance external gear pumps directly coupled to an electric motor with IP 55 protection for the transfer or distribution of large volumes of lubricants. Pump gears are manufactured in steel and pump body is manufactured in cast iron. All pumps include adjustable by-pass valve.

PART No.	POWER SUPPLY	ELECTRIC MOTOR POWER	MAXIMUM PRESSURE	MAXIMUM DELIVERY
561 615	230 V - 50 Hz	750 W	8 bar	25 l/min
561 614	230 V - 50 Hz	1.500 W	8 bar	50 l/min
561 611	230 V - 50 Hz	2.000 W	8 bar	70 l/min
561 613	400 V - 50 Hz	1.500 W	10 bar	50 l/min
561 610	400 V - 50 Hz	1.500 W	9,5 bar	70 l/min





OIL PUMP PORTABLE KITS - FLOWSTAR SERIES

561 025

24 VDC

561 014 - 561 013

4						
PART No.	POWER SUPPLY	PUMP	OUTLET HOSE	DELIVERY GUN	SUCTION ACCESSORIES	OTHER ACCESSORIES
562 000	230 VAC	561 100	3 m (362 103)	Metered control gun 365 535	3 m with foot valve 367 012	Bracket 756 012
562 010	230 VAC	561300	3 m (362 103)	Metered control gun 365 535	3 m with foot valve 367 012	Bracket 756 012
561 014	12 VDC	561 012	3 m (362 103)	Control gun 363 115	3 m with foot valve 367 012	-
561 013	12 VDC	561 012	3 m (362 103)	Metered control gun 365 535	3 m with foot valve 367 012	-
561 026	24 VDC	561 024	3 m (362 103)	Control gun 363 115	3 m with foot valve 367 012	-

Metered control gun 365 535

# MOBILE OIL DISPENSER FOR 205 L DRUMS WITH ELECTRIC 230 V PUMP - FLOWSTAR SERIES

561 024

3 m (362 103)

Mobile oil dispenser with Flowstar Series electric pump. Includes connection accessories, hose end meter and trolley for 205 litre drums.

PART No.	PUMP	OUTLET HOSE	SERVICE GUN	SUCTION KIT	OTHER ACCESSORIES
562 100	561 100	3 m (362 103)	Metered control valve (365 535)	3 m (367 012)	Trolley (432 000) + (360 134)



562 100

3 m with foot valve 367 012





#### 557 950



## AdBlue®/DEF PUMPS KITS AND MOBILE UNITS -AIR OPERATED PUMPS

#### AIR OPERATED PUMPS FOR AdBlue®/DEF - DIRECTFLO® SERIES

Air operated plastic DirectFlo<sup>®</sup> pumps for dispensing AdBlue<sup>®</sup>/DEF. Are adequate for indoor use. Pump air valve module and lateral pump covers are manufactured in conductive polypropylene. They can be used as stand-alone pumps for transfer applications or as systems pumps in distribution systems that include hose reels.

PUMP SIZE	PART NUMBER	PUMP BODY	DIAPHRAGMS	BALLS	OTHER WETTED PARTS
<b>DF30</b> (38 l/min)	553 164	Polypropylene	TPE	PTFE	FKM, Stainless steel
<b>DF50</b> (50 l/min)	552 164	Polypropylene	TPE	PTFE	FKM, Stainless steel
<b>DF100</b> (100 l/min)	551 164	Polypropylene	TPE	PTFE	FKM, Stainless steel

#### AdBlue®/DEF PUMP KITS WITH AIR OPERATED PUMP - DIRECTFLO® SERIES

## 557 950 AdBlue<sup>®</sup>/DEF pump kit with air operated diaphragm pump, Directflo<sup>®</sup> Series, on drum or IBC tank, with manual nozzle

Kit includes: 552 164 Air operated diaphragm pump, DF50, 50 l/min. 361 003.370 Manual nozzle (thermoplastic) for AdBlue<sup>®</sup>/DEF, 1" (F). 360 137 Pump bracket. 560 901 CSC quick coupling, Ø 19 mm hose barb connection. 930 507 EPDM hoses Ø 19 mm, 3 m + 1.5 m. 944 628 Clamp 26-29. 259 038 Male air nipple, 3/8" BSP (M). 689 045 Polypropylene fitting, Ø 19 mm, 1" BSP (M). 689 054 Polypropylene fitting, Ø 19 mm, 1/2" BSP (M). 689 055 Polypropylene fitting adaptor, 1/2" BSP (FF).

# 557 951 AdBlue<sup>®</sup>/DEF pump kit with air operated diaphragm pump, Directflo<sup>®</sup> Series, on drum or IBC tank, with automatic nozzle

Same as 557 950 but with automatic nozzle (569 001).

## 559 011 AdBlue $^{\ast}/\text{DEF}$ pump kit with air operated diaphragm pump, <code>Directflo\*</code> Series, on wall

Kit includes: 552 050 Air operated diaphragm pump, DF50, 50 l/min. 360 100 Wall bracket. 560 901 CSC quick coupling, Ø 19 mm hose barb connection. 930 507 EPDM hose Ø 19 mm, 5 m. 246 010, 1 m hose, thread 1/4" BSP (H). 944 627 Clamp 19 mm. 253 114 Automatic quick coupling 1/4" BSP (F). 259 014 Automatic quick coupling 1/4" BSP (M). 945 516 Connection adaptor 1/2" BSP (M) -1/4" BSP (F). 689 047 Polypropylene hose tail connection kits, Ø 19 mm, 1" BSP (M) with connection clamps. 689 054 Polypropylene fitting, Ø 19 mm, 1/2" BSP (M).

#### AdBlue®/DEF MOBILE DISPENSER UNITS

AdBlue®/DEF mobile dispenser units for drums with Directflo® pump, digital meter, nozzle and optionally hose reel.



NR





PART No.	PUMP	REEL	BRACKET	NOZZLE	METER	SUCTION ACCESSORIES	TROLLEY
557 952	Diaphragm pump, DF30 Series (553 164)	Air, 15 m (500 115)	For pump and reel	Automatic (569 005)	CPVC In-line meter (366 010)	Hoses and accessories	Heavy-Duty 205 litre drum trolley (432 814)
557 953	Diaphragm pump, DF30 Series (553 164)	-	For pump and reel	Automatic (569 005)	CPVC In-line meter (366 010)	Hoses and accessories	Heavy-Duty 205 litre drum trolley (432 814)

## AdBlue®/DEF PUMPS KITS AND MOBILE UNITS -ELECTRIC PUMPS



#### ELECTRIC PUMPS FOR AdBlue®/DEF - SOLURA SERIES

560 224

12 and 24 VDC and 230 V 50 Hz AC multi-diaphragm pumps with no mechanical seals designed for dispensing AdBlue<sup>®</sup>/DEF. Pumps are self priming and have a by-pass valve. Electric motors have IP55 protection and include on/off switch, fuse and 2 m cable with crocodile clamps (DC pumps) or plug (AC pumps).

Inlet/outlet connection: 1" BSP (M). Maximum suction lift: 1,8 m. Maximum delivery pressure: 1,6 bar. Maximum delivery: up to 32 l/min.

PART No.	POWER SUPPLY	ELECTRIC MOTOR POWER	MAXIMUM DELIVERY
560 230	230 V 50 Hz AC	400 W	30 l/min
560 215	120 VAC	500 W	30 l/min
560 224	24 VDC	310 W	32 l/min
560 212	12 VDC	260 W	32 l/min



#### AdBlue®/DEF PUMP KITS WITH ELECTRIC PUMP - SOLURA SERIES

560 304

All kits include 4 m x 19 mm EPDM delivery hose and the accessories listed in the following table:

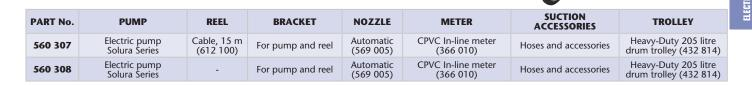




PART No.	POWER SUPPLY	APPLICATION	PUMP	BRACKET	NOZZLE	METER	SUCTION ACCESSORIES
560 301	230 VAC	IBCs and drums	560 230	360 137	361 001.370 manual		1 m hose and CSC connector
560 302	230 VAC	IBCs and drums	560 230	360 137	361 001.370 manual	366 760	1 m hose and CSC connector
560 303	230 VAC	IBCs and drums	560 230	360 137	569 000 automatic		1 m hose and CSC connector
560 304	230 VAC	IBCs and drums	560 230	360 137	569 000 automatic	366 760	1 m hose and CSC connector
560 300	230 VAC	IBCs and drums	560 230		361 001.370 manual		2.5 m hose and foot valve
560 310	12 VDC	IBCs and drums	560 212		361 001.370 manual		2.5 m hose and foot valve
560 320	24 VDC	IBCs and drums	560 224		361 001.370 manual		2.5 m hose and foot valve

#### AdBlue®/DEF MOBILE DISPENSER UNITS

AdBlue<sup>®</sup>/DEF mobile dispenser units for drums with SOLURA Series electrical pump, digital meter, nozzle and optionally cable reel.



08

560 307



## AdBlue<sup>®</sup>/DEF ACCESSORIES

#### 366 010



569 000



#### ADBLUE®/DEF ELECTRONIC LINE METER

366 010 AdBlue®/DEF oval gear meter, 1/2" BSP (F) Oval gear meter manufactured in CPVC, stainless steel and LCP for AdBlue®/DEF. Digital display, works with two AAA alkaline batteries. Inlet/outlet thread 1/2" BSP (F). Flow rate: 1-50 l/min.

#### ADBLUE®/DEF NOZZLES

AdBlue®/DEF nozzles with stainless steel and thermoplastic versions available. Depending on the model they can be manual or automatic, with spike or thread connection. 361 003.370 Manual (thermoplastic), 90 I/min, 1" BSP (F) inlet thread. 361 002.370 Manual (thermoplastic), 90 l/min, Ø 25 mm inlet hose barb. 361 001.370 Manual (thermoplastic), 90 l/min, Ø 19 mm inlet hose barb.

569 000 Automatic (stainless steel), 45 l/min, Ø 19 mm inlet hose barb. 569 001 Automatic (stainless steel/polypropylene), 45 l/min, Ø 19 mm inlet hose barb.

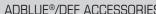
#### **SPECIAL FOR PASSENGER CARS**

569 005 Automatic (stainless steel/polypropylene), 10 l/min, Ø 19 mm inlet hose barb. 569 006 Automatic (stainless steel/polypropylene), 5 l/min, 1" BSP (M) inlet thread. Integrated mis-filling prevention (Elaflex).

#### LEVER ACTION PUMP FOR ADBLUE®/DEF

Polypropylene Lever Action Pump (EPDM seals) kit suitable for AdBlue® 205 litre drums mounting.

PART No.	DESCRIPTION	ADAPTOR
300 006	Lever pump for AdBlue®	2" BSP (M)
300 900	2 m x 1" CPVC hose for pump	N/A



689 042 Polypropylene foot valve with filter. 1" BSP (F). 560 903 Polypropylene foot valve. 1" BSP (F)

**689 041 Polypropylene filter for suction hose**, Ø 25 mm hose barb connection.

689 047 Polypropylene hose tail connection kits, Ø 19 mm. 1" BSP (M), with connection clamps.

689 048 Polypropylene hose tail connection kits, Ø 25 mm. 1" BSP (M), with connection clamps.

**560 901 CSC quick coupling**, Ø 19 mm hose barb connection. 560 902 Suction tube for CSC connection. With 2" BSP (M) connection. 560 906 Suction tube for CSC connection. With 2" TRISURE connection. 560 904 1" BSP (F) check valve

#### 360 137 Universal pump bracket

Allows fixing a pump onto a 205 litre drum or to a 1.000 litre IBC container with carrying handle and drip pocket.



ADBLUE®/DEF ACCESSORIES



# LUBRICATION TOOLS AND ACCESSORIES

GREASE NIPPLES	120
GREASE CONNECTORS	122
LEVER ACTION GREASE PUMPS	123
MANUAL HAND HELD GREASE PUMPS	124
AIR OPERATED AND BATTERY HAND HELD GREASE PUMPS, FILLER PUMPS AND FITTINGS	125
GREASE COMPRESSORS AND BUCKET PUMPS	
DRUM PUMPS FOR OIL	127
DRUM PUMPS FOR VARIOUS FLUIDS	128
FUNNELS, MEASURES, GRAVITY COCKS, JERRY CANS AND OIL SUCTION PUMPS	129
AIR TREATMENT UNITS (FRLS) AND AIR HOSES	130
AIR COUPLERS AND CONNECTION ADAPTORS FOR COMPRESSED AIR	131





## **GREASE NIPPLES**

MT 506 45° ANGLED

013 060

013 100

013 140

013 160

013 180

013 220

013 240

013 260

013 280

013 300

013 320

013 340

013 600

013 620

013 500

013 520

013 540

013 700

013 720

013 740

012 000

	MT 503	
EFO have	STRAIGHT 011 060	
<b>550 bar</b>	011 100	
$\begin{array}{c c} \hline DIN 71412 \\ \hline Form A \\ \hline 1 \\ 1 \\$	011 140	
	011 160	
	011 180	
	011 220	
	011 240	
	011 260	
	011 280	
	011 300	
DIN 71412 MT 506	011 320	
	011 340	
	011 600	
	011 620	
	011 500	
	011 520	
	011 540	
MT DIN 71412	011 700	
90°	011 720	
MT 508	011 740	
	011 900	
	011 910	
	011 930	
20° - 11	011 940	
	011 950	
3		
1		
	012 020	Lor
MT 505	012 220	Lor
		Ass
	050 001	nip
M SAMDA	ТҮРЕ	
Minu	STRAIGHT	
and dans dans pans	45° ANGLED	
	90° ANGLED	
the second se		

052 160

052 220

052 260

052 600



011 900	<b>013 900 015 900</b> NPT 1/8"							
011 910	013 910	015 910	NPT	1/4"				
011 930	N/A	N/A	No thread	Ø 6 mm				
011 940	N/A	N/A	No thread	Ø 8 mm				
011 950	N/A	N/A	No thread	Ø 10 mm				
	LON	G HYDRAULIC NIPPI	ES					
MT 505								
012 020	Long hydraulic nipple	e, M 6 x 1,00						
012 220	Long hydraulic nipple	e, 1/4" SAE						
	HYDRAULIC	GREASE NIPPLES AS	SORTMENT					
<b>050 001</b> Assortment of 140 hydraulic grease nipples. Includes straight, 45° and 90° hydraulic nipples with the most popular threads.								
ТҮРЕ	M 6 X 1,00	M 8 X 1,25	M 10 X 1,00	1/8" BSP				
STRAIGHT	25 units	25 units	15 units	15 units				
5° ANGLED	10 units	10 units	5 units	5 units				
90° ANGLED	10 units	10 units 5 units		5 units				
	BLISTER P	ACKED HYDRAULIC	NIPPLES					
051 060	Includes 20 units of M 6 x 1,00 straight nipples							
051 160	Includes 20 units of M 8 x 1,25 straight nipples							
051 220	Includes 10 units of M 10 x 1,00 straight nipples							
051 260	Includes 10 units of N	/ 10 x 1,50 straight nip	oples					
051 600	Includes 10 units of 1	/8" BSP straight nipple	S					
052 060	Includes 10 units of M 6 x 1,00, 5 units 45° and 5 units 90° angled nipples							

Includes 10 units of M 8 x 1,00, 5 units 45° and 5 units 90° angled nipples

Includes 10 units of M 10 x 1,00, 5 units 45° and 5 units 90° angled nipples

Includes 10 units of M 10 x 1,50, 5 units 45° and 5 units 90° angled nipples

Includes 10 units 1/8" BSP, 5 units 45° and 5 units 90° angled nipples

HYDRAULIC GREASE NIPPLES

MT 508 90° ANGLED

015 060

015 100

015 140

015 160

015 180

015 220

015 240

015 260

015 280

015 300

015 320

015 340

015 600

015 620

015 500

015 520

015 540

015 700

015 720

015 740

015 000

THREAD

Metric

BSP

BSP

SAE (UNF)

SAE (UNF)

SAE (UNF)

Whitworth

Whitworth

Whitworth

NIDT

**РІТСН** 

M 6 x 1,00

M 7 x 1,00

M 8 x 1,00

M 8 x 1,25

M 9 x 1,00

M 10 x 1,00

M 10 x 1,25

M 10 x 1,50

M 12 x 1,00

M 12 x 1,25

M 12 x 1,50

M 12 x 1,75

1/8"

1/4"

1/4" (x 28)

5/16" (x 18)

3/8" (x 16)

1/4"

5/16"

3/8"

1/8"

LOOLS

### **GREASE NIPPLES**

PART No.

021 060



FLU	JSH TYPE DRIVE OIL NIP	PLES				
PART No.	DIAN	NETER				
031 939	Ø 6	mm				
031 949	Ø 8	mm				
031 950	Ø 10	0 mm				
031 960	Ø 12	2 mm				
CONCAVE TYPE NIPPLES						
PART No.	THREAD	РІТСН				
032 060	Metric	M 6 x 1,00				
032 160	Metric	M 8 x 1,20				
032 220	Metric	M 10 x 1,00				
032 260	Metric	M 10 x 1,50				
032 600	BSP	1/8"				
032 620	BSP	1/4"				
032 740	Whitworth	3/8"				
032 939	No thread	Ø 6 mm				
032 949	No thread	Ø 8 mm				
032 959	No thread	Ø 10 mm				
15 MM HEXAGON HEAD NIPPLES (MT						

THREAD

Metric

рітсн

M 6 x 1,00









рітсн

M 14 x 2,00



150 ba



400 bar

MT 157

MT 930

MT 150

MT 153

MT 156



021 140	Metric	M 8 x 1,00	021 600	BSP	1/8"
021 160	Metric	M 8 x 1,25	021 620	BSP	1/4"
021 220	Metric	M 10 x 1,00	021 640	BSP	3/8"
021 240	Metric	M 10 x 1,25	021 500	SAE (UNF)	1/4" (x 28)
021 260	Metric	M 10 x 1,50	021 520	SAE (UNF)	5/16" (x 18)
021 280	Metric	M 12 x 1,00	021 540	SAE (UNF)	3/8" (x 16)
021 300	Metric	M 12 x 1,25	021 700	Whitworth	1/4"
021 320	Metric	M 12 x 1,50	021 720	Whitworth	5/16"
021 340	Metric	M 12 x 1,75	021 740	Whitworth	3/8"

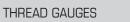
PART No.

021 380

THREAD

Metric

PART No.	DIAMETER	THREAD	РІТСН	REMARKS
022 160	16 mm	Metric	M 8 x 1,25	MT 153 - double hexagon 15 mm
022 220	16 mm	Metric	M 10 x 1,00	MT 153 - double hexagon 15 mm
022 260	16 mm	Metric	M 10 x 1,50	MT 153 - double hexagon 15 mm
022 600	16 mm	BSP	1/8"	MT 153 - double hexagon 15 mm
022 620	16 mm	BSP	1/4"	MT 153 - double hexagon 15 mm
023 220	16 mm	Metric	M 10 x 1,00	MT 156 - round head
023 600	16 mm	BSP	1/8"	MT 156 - round head
023 620	16 mm	BSP	1/4"	MT 156 - round head
023 640	16 mm	BSP	3/8"	MT 156 - round head
024 620	22 mm	BSP	1/4"	MT 157 - round head
024 640	22 mm	BSP	3/8"	MT 157 - round head
025 620	22 mm	BSP	1/4"	MT 930 - round head
025 640	22 mm	BSP	3/8"	MT 930 - round head



070 000 Metric thread gauge. 070 001 Whitworth & BSP thread gauge. 070 002 SAE & BSF thread gauge.



Product specifications are subject to change without prior notice

09

LUBRICATION Tools



### **GREASE CONNECTORS**

P/

1

1

#### GREASE CONNECTORS, NOZZLES AND ACCESSORIES

For use with hydraulic grease fittings. All connector heads, contact surfaces and jaws are manufactured in hardened steel. **Hydraulic connectors** 



121 011 121 050 121 020 121 000 121 060









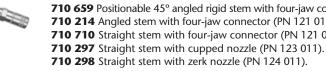
710 298



Contract of 136 021

at the





#### **GREASE OUTLET HOSES**

Single polyester braid reinforced rubber hoses. Max. working pressure: 400 bar. Min. burst pressure: 1.000 bar. 1/8" NPT (MM). For hand operated grease pumps.

PART NO. HOSE ONLY	PART No. HOSE WITH GREASE CONNECTOR 121 011	HOSE LENGTH
136 021	137 021	300 mm
136 041	137 041	400 mm
136 051	137 051	500 mm
136 201	137 201	2.000 mm

Double steel braid reinforced rubber hoses. Max working pressure: 415 bar. Min. burst pressure: 1.650 bar. 1/8" NPT (MM). For hand operated and air powered grease pumps.

PART No. HOSE ONLY	PART No. HOSE WITH GREASE CONNECTOR 121 020	HOSE LENGTH
140 020	141 020	300 mm
140 040	141 040	400 mm
140 050	141 050	500 mm
140 100	N/A	1.000 mm
140 200	141 200	2.000 mm
140 400	141 400	4.000 mm

with check valve Check valve prevents grease drops when the

without check valve					grease pun	np is not	in use.		
ART No.	ø	LENGTH	NIPPLE SEAL	JAWS	PART No.	ø	LENGTH	NIPPLE SEAL	JAWS
121 011	15 mm	37 mm	Rubber	4	121 020	15 mm	37 mm	Rubber	4
21 050	18 mm	43 mm	Steel	3 (rever.)	121 000	15 mm	37 mm	Rubber	3

Smooth lock-on mechanism that eases grease fitting coupling and uncoupling. Durable, jaws-free coupler with seven retaining balls that assure a proper sealing between grease fitting and grease 121 060 pump up to 700 bar.

PART No.

122 001

122 011

Ø NIPPLE

15/16 mm

22 mm

NIPPLE SEAL

Rubber

Rubber

#### GREASE CONNECTORS AND ACCESSORIES

For use with hand operated units on button head nipples. Maximum working pressure 150 bar. Connection thread 1/8" NPT (F).

Hydraulic connectors

For use with hand operated grease guns only.

Connection thread: 1/8" NPT (F). Recommended working pressure 150 bar.

			51
PART No.	DESCRIPTION	LENGTH	APPLICATION
123 001	Giant cupped nozzle	43 mm	For concave type nipples DIN 3405
123 011	Grease cupped nozzles	14 mm	For concave type nipples DIN 3405
126 500	Needle nose adaptor	37 mm	For hard to reach greasing points
124 011	Grease zerk nozzle	16,60 mm	For Zerk grease nipples DIN 3402
126 200	Seal off adaptor	49 mm	For lubrication holes, spindles, U joints
126 000	Grease needle nozzle	96 mm	With retractable safety sleeve

#### **OTHER ACCESSORIES**

PART No.	DESCRIPTION		
126 400	Swivelling nozzle adaptor for use with flexible hoses 1/8" NPT (MF)		
128 501	Quick connect adaptor for Ø 18 mm hydraulic connectors		

#### GREASE STEMS - 1/8" NPT (MM)

710 659 Positionable 45° angled rigid stem with four-jaw connector with check valve (PN 121 011). 710 214 Angled stem with four-jaw connector (PN 121 011).

710 710 Straight stem with four-jaw connector (PN 121 011).

710 298 Straight stem with zerk nozzle (PN 124 011).

Product specifications are subject to change without prior notice



122

### **LEVER ACTION GREASE PUMPS**



All SAMOA lever action grease pumps have the following features and benefits:

- Very tough, real heavy duty, cast iron head for maximum durability, uniform pressure and flow delivered throughout the pump's entire life.
- Precision machined piston ensures leak free high pressure operation without requiring the use of seals.
- Heavy duty knurled barrel with large pitch threads for easy barrel removing for loading.
- Locking follower rod, heavy duty bevelled follower and spring.
- Supplied ready to fill using various methods (cartridge, loader pump and suction).



Locking with ratchet



Suction filling



Cartridge loading



Loading with filler pump



Rugged cast-iron pump head for durability



#### 500 CC LEVER ACTION GREASE PUMPS

Universal grease pumps to be used with 400 g (14 oz) grease cartridges or with bulk grease. Bulk grease loading by suction or using a filler pump. Maximum working pressure: 500 bar (7,250 psi).

#### 101 202, 500 cc lever action grease pump

Individually boxed, grease pump includes filler valve 128 003.

#### 101 200, 500 cc lever action grease pump

Individually boxed, grease pump includes filler valve 128 003 and rigid stem with a four jaw hydraulic connector (PN 710 214).

#### 101 240, 500 cc lever action grease pump

Individually boxed, grease pump includes filler valve 128 003 and 300 mm single braided rubber hose with a four-jaw hydraulic connector (PN 137 031).

#### 101 211, 500 cc lever action grease pump

Packed in Individual plastic bag, grease pump includes rigid stem with a four jaw hydraulic connector (PN 710 214).

#### 101 300, 600 cc lever action grease pump

#### 101 800, 1.000 cc lever action grease pump

**COO** 



## MANUAL HAND HELD GREASE PUMPS

#### 106 200



#### 500 CC PISTOL GRIP GREASE PUMPS

Pistol grip grease pump for hard to reach lubrication points. Three way loading: 400 g (14 oz) cartridges, bulk grease suction or filler pump. Heavy duty cast iron head with precision fit piston. Maximum working pressure: above 250 bar (3,650 psi).

#### 106 200 - 500 cc pistol grip grease pump

Individually boxed, grease pump includes filler valve 128 003 and straight rigid stem with a four jaw hydraulic type connector (PN 710 710).

#### 106 240 - 500 cc pistol grip grease pump

Individually boxed, grease pump includes filler valve 128 003 and with 300 mm single braid reinforced outlet hose with a four-jaw hydraulic type connector (PN 137 031).

#### 102 102 - 102 103



109 900



## PUSH ACTION GREASE PUMPS

Push action grease pumps. They deliver grease or oil at 150 bar maximum pressure when pushed on a grease nipple. Full metal construction for bulk grease.

102 100, 60 cc metal barrel, zerk nozzle (grease/oil). 102 101, 60 cc metal barrel, concave nozzle (grease/oil). 102 102, 150 cc metal barrel, zerk nozzle (grease/oil). 102 103, 150 cc metal barrel, concave nozzle (grease/oil).

#### LEVER ACTION GREASE PUMPS FOR BULK GREASE

All grease pumps are individually boxed and include filler nipple for loading with a filler pump and a rigid stem with a four jaw hydraulic connector. 109 900, 300 cc lever action grease pump





pump head for

durability



Locking with pin





filler pump

#### 100 900





#### 500 CC LEVER ACTION GREASE PUMP WITH VARIABLE STROKE

#### 100 900, 500 cc lever action grease pump with variable stroke

Heavy duty lever grease pump for use with bulk grease or 400 g (14 oz) grease cartridges. Grease pump features variable stroke, which delivers high pressure on the short stroke and high volume on a full stroke. Includes heavy duty cast iron head with hardened and ground piston, bleeder valve, filler nipple, removable check valve and barrel cap for cleaning, and 360° positionable outlet stem with four jaw hydraulic connector.

#### 100 940, 500 cc lever action grease pump with variable stroke

Similar to PN 100 900 but includes a 300 mm single braided rubber hose with a four-jaw hydraulic connector (PN 137 031).



Rugged cast-iron

pump head for

durability



action







Cartridge loading

Loading with filler pump

124

NA

### AIR OPERATED AND BATTERY HAND HELD GREASE PUMPS, FILLER PUMPS AND FITTINGS



167 500 - 168 600

#### HAND HELD AIR OPERATED GREASE PUMPS

High pressure, 60:1 pressure ratio, air operated grease pumps. They can be connected to a compressed air line or to the air brake circuit of a commercial vehicle. Delivery: 1 cc each time the trigger is pressed. Maximum air pressure: 10 bar, Air connection thread 1/4" BSP (F).

#### 167 500, 1.000 cc air operated grease pump

Includes a 1.000 cc barrel with an air driven grease follower. Recommended for high viscosity grease and low temperatures. Supplied with 400 mm double steel braid reinforced outlet hose with 4 jaw connector (PN 140 040) and filler nipple. Bulk grease loading using a grease filler pump.

#### 168 600, 500 cc air operated grease pump

Includes a 500 cc barrel with a spring driven grease follower. Three way loading: 400 g (14 oz) grease cartridges, bulk grease suction or with a grease filler pump. Supplied with filler nipple and 400 mm double steel braid reinforced outlet hose with four jaw connector (PN 140 040) and filler nipple.

#### 168 601, 500 cc air operated grease pump

Similar to model 168 600, includes rigid outlet stem with four jaw connector (PN 710 214).

128 003 - 128 005

FILLER VALVES AND LOADER FITTINGS

**128 003 Grease gun filler valve**, Ø 9 mm. **128 033 Grease gun filler valve**, Ø 12,5 mm. **128 005 Grease loader fitting** For Ø 9 mm valve. 1/4" BSP (M). **128 004 Grease loader fitting.** For Ø 12,5 mm valve. 1/4" BSP (M).

#### GREASE GUN FILLER PUMPS

For quick, clean and easy loading of hand, air or battery operated grease guns fitted with a filler valve. Each unit includes a medium pressure lever action pump with two loader fittings that fit the more popular filling valves ( $\emptyset$  9 mm and  $\emptyset$  12,5 mm), drum cover and follower disc. **108 000 Grease gun filler pump for 12, 18 kg kegs** 

Includes a 310 mm drum cover.

108 050 Grease gun filler pump for 20 kg kegs

Includes a 330 mm drum cover. **108 100 Grease gun filler pump for 50 kg drums** Includes a 405 mm drum cover.

Includes a 405 mm drum cover.

#### FILLER PUMPS FOR CENTRALIZED GREASING UNITS

Medium pressure lever action pump with 1,5 m hose and a 2-HK (1/4") hydraulic connector for filling the reservoir of centralized greasing systems. Includes pump, cover, hose, and hydraulic connector. **108 501 Filler pump for centralized greasing systems, 12** - **18 kg kegs** Includes a 310 mm drum cover.

108 502 Filler pump for centralized greasing systems, 20 kg kegs Includes a 330 mm drum cover.
108 503 Filler pump for centralized greasing systems, 50 kg drums Includes a 405 mm drum cover.



160 101

Loading with filler pump (using filler valve: 128 003)

BATTERY GREASE PUMPS

#### 160 101, 18 V Li-ION battery grease pump

For use with standard grease cartridges or bulk grease. High pressure delivery, up to 450 bar (6,500 psi) and 80 g/min. Supplied with two high capacity 18 V rechargeable Li-ION batteries, 230 V quick battery charger, 1 m outlet hose with hydraulic coupler, bleeder valve and carrying strap. Pump is delivered in a heavy duty carrying case.

#### 160 103, 18 V Li-ION battery grease pump

Same as 160 101 model but with Li-ION battery (one battery is included).




Product specifications are subject to change without prior notice

19

108 050



### **GREASE COMPRESSORS AND BUCKET PUMPS**



#### HIGH PRESSURE GREASE PUMPS

High pressure steel pumps to be mounted directly onto original grease kegs. Maximum pressure: 350 bar (5,000 psi). Delivery per stroke 2 cc.

Pump equipped with carrying handle, cover with pump adaptor, follower disc and 1,5 m high pressure hose with rigid stem and fourjaw hydraulic connector.

## 151 100 High pressure grease pump for 12.5 to 18 kg kegs

Includes a 310 mm drum cover.

#### 151 102 High pressure grease pump for

**20 kg kegs** Includes a 330 mm drum cover.

#### BUCKET PUMPS

Bucket pumps include a 16 litre leak proof, all steel oval shaped bucket with carrying handle and foot rest for easy handling and stability.

#### 150 000 Multipressure grease bucket pump 16 kg

Heavy duty high capacity grease pump with three alternative lever positions, which can be used under any operating conditions and with all type of lubricants (winter / summer, high or low viscosity grease, oil). Maximum pressure range between 175 to 350 bar (2,500 to 5,000 psi) with a delivery of 20 gr, 15 g or 10 g per stroke depending on the position of the lever chosen. Pump includes 1,5 m high pressure hose with a three-jaw hydraulic connector (PN 715 429).

#### 320 400 Oil bucket pump 16 litres

For dispensing high viscosity lubricants. Includes a medium pressure lever action pump (100 cc delivery per stroke) with a 1,5 m rubber hose with shut off valve and 135° angled nozzle.

#### 157 000



#### PEDAL ACTION GREASE PUMP 5 kg

#### 157 000 Pedal action grease pump

Pedal action heavy-duty grease pump. Spring primed follower plate and cast iron pump mechanism ensures that the pump can be used even with extremely viscous grease. Maximum pressure: 500 bar (7,150 psi). Delivery per pedal stroke: 2 g.

Steel leak proof reservoir, can hold up to 5 kg of grease. Includes air bleeder valve and 2 m high pressure grease hose with a four jaw hydraulic connector with check valve.

### **DRUM PUMPS FOR OIL**





#### MEDIUM PRESSURE PUMPS

Lever action transfer pumps for high viscosity lubricants. Pump includes 2" height adjustable bung adaptor to fit directly onto drums, covers or containers. Pump with steel suction tube, foot valve and piston and NBR seals. Delivery: 100 cc per stroke. Outlet thread: 3/4" BSP (M).

#### Medium pressure transfer pump 306 300 for 20 litre pails. 450 mm long suction tube.

**306 200** for 20 and 60 litre drums. 620 mm long suction tube. **306 100** for 60 litre drums. 760 mm long suction tube. **306 400** for 205 litre drums. 1.100 mm long suction tube. **Accessories:** 

## **730 603 Angled steel delivery spout**

Fits directly to the pump outlet. **314 530 Delivery hose** 

## Transparent 1,5 m hose with 135° nozzle.

**314 540 Delivery hose.** 1,5 m rubber hose, with shut off valve and 135° nozzle.

#### ROTARY PUMPS

## 308 010 Aluminium rotary action drum pump

For transfer of light to medium viscosity petroleum based fluids. Aluminium pump body with zamak rotor and shaft. Delivery 0,3 litre per revolution. Pump includes height adjustable bung adaptor, three pieces suction tube and 1 m delivery hose.

## 308 300 Cast-iron rotary action drum pump

For transfer of light to medium viscosity petroleum based fluids. Cast-iron pump body with steel shaft. Delivery 0,3 litre per revolution. Pump includes height adjustable bung adaptor, three pieces suction tube with foot valve and 1 m delivery hose.

#### HIGH PERFORMANCE DRUM PUMP

#### 605 000 High performance drum pump

Lever action transfer pump for use with all types of lubricants, even those with higher viscosity, like gear oil. Lever can be mounted in four different positions that changes the delivery volume per stroke: 0,10 litre, 0,15 litre, 0,20 litre or 0,25 litre per stroke. Pump includes telescopic suction tube that can be used with 60 and 205 litre drums and 2" bung adaptor.

#### Not included option:

**314 540** Rubber delivery hose, 1,5 m, with shut off valve and nozzle.

#### LEVER ACTION DRUM PUMP

## 304 500 Lever action drum pump

Lever action drum pump for the transfer of light lubricants from 60 to 205 litre drums. Steel pump body, delivery spout and telescopic suction tube. Steel piston with brass rings and NBR seals. With 2" and M64 x 4 bung adaptors. Delivery 0,45 litre per stroke.

## 304 509 Lever action drum pump with Viton® seals

Can be used with fluids like antifreeze and other non corrosive fluids. To avoid pump corrosion, it is recommended to flush the pump with diesel after its use with other fluids than lubricants.

GEAR OIL DISPENSERS

#### 320 300 Gear oil dispenser

With 330 mm cover for 20 litre pails and 1,5 m transparent hose with nozzle. **320 310 Gear oil dispenser** With 310 mm cover for 12 to 18 litre pails and 1,5 m transparent hose with nozzle.

#### 741 602 Carrying handle


Fits on 310 and 330 mm drum covers.



NA



### **DRUM PUMPS FOR VARIOUS FLUIDS**



#### LIFT ACTION PUMPS FOR CHEMICAL FLUIDS

## 300 401 Lift action pump for chemical products 205 litre drums

Lift action pump with polypropylene covered piston and PTFE seals. 1.000 mm suction tube, 2" bung adaptor and outlet spout. Black pump with red bung adaptor and spout nut. Recommended for use with acid based fluids, detergents and kerosene based solvents.

## 300 400 Lift action pump for chemical products, 20-25-50 litre drums

Same as model 300 401, but with 500 mm suction tube for 20, 25, 50 litre drums.

## 300 500 Lift action pump for chemicals 20, 25, 50 litre drums

Lift action pump with nylon covered piston and PTFE seals. 500 mm suction tube,  $\emptyset$  60 mm bung adaptor with three screws and outlet spout. Black pump with yellow bung adaptor and spout nut. Recommended for use with solvents.

## 300 501 Lift action pump for chemical products, 205 litre drums

Same as model 300 500, but with 1.000 mm suction tube for 205 litre drums.

NOTE: Please check fluid compatibility with the pump prior to its use.

#### SYPHON TRANSFER PUMP

#### 302 001 Syphon transfer pump

Lever action syphon pump. Design allows transfer by siphoning once the pump has been primed, giving a continuous flow of 8 l/min. Bung thread fits 50 and 205 litre drums. With 1,5 m clear delivery hose, metal nozzle and PVC suction tube. For anti-freeze, light mineral oils, diesel, detergent and other automotive and light petroleum fluids.

#### PLASTIC LEVER PUMPS

Lever action pumps with a unique toggle mechanism that provides very a smooth operation.

Pumps are manufactured in polypropylene and include a 2" bung adaptor with a lockable nut that allows placing the pump in its optimal position for an easier lever action. Pump delivery per stroke:

500 сс.

## 300 006 Lever action pump, polypropylene/EPDM

Blue color pump with EPDM seals. Can be used with AdBlue<sup>®</sup>/DEF.

## 300 007 Lever action pump, polypropylene/Viton<sup>®</sup>

Red color pump, with Viton<sup>®</sup> seals. Compatible with a wide range of chemicals.

#### 300 009 Lever action

**pump, polypropylene/NBR** White color pump, with NBR seals. Compatible with lubricants.

**300 900 Hose for plastic lever pump** 1" x 2 m.

#### PVC ROTARY ACTION DRUM PUMP

#### 308 200 PVC rotary action drum pump (Polypropylene/EPDM)

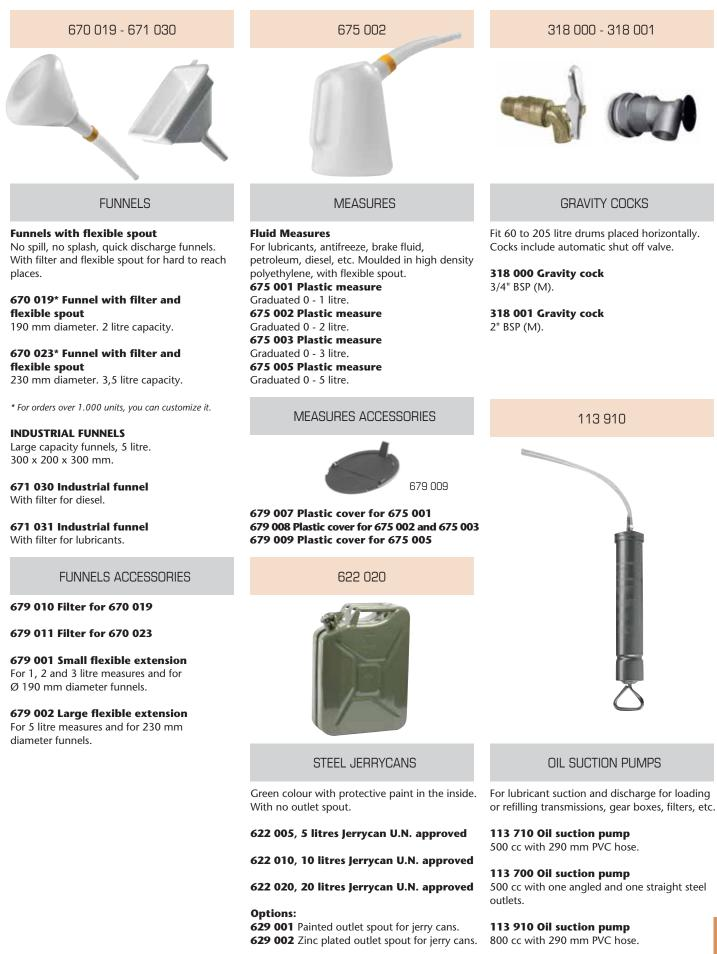
For the continuous transfer of acid-based corrosive fluids and water based fluids from 20, 50 or 205 litre drums. PVC pump with stainless steel shaft.

Delivery 0,25 l per revolution. Pump includes height adjustable bung adaptor and three pieces suction tube.

**300 900 Hose for PVC rotary pump** 1" x 2 m.

### FUNNELS, MEASURES, GRAVITY COCKS, JERRY CANS AND OIL SUCTION PUMPS





129

ΉI



### **AIR TREATMENT UNITS (FRLs) AND AIR HOSES**

#### **Air line filters**

To protect valves, pump motors or pneumatic tools from damage or wear caused by dirt and moisture contained in compressed air. Semiautomatic bleeding valve.

240 000

#### GENERAL INFORMATION

#### **Pressure regulator**

To maintain a selected air pressure constant (between 0 to 12 bar) eliminating over pressure risks and erratic operation of equipment. Also available combined with an air filter forming a compact unit.

241 001

#### **Air line lubricators**

To create an oil mist that helps increase service life of pumps and other air tools. Oil fill port on top and oil mist adjustment knob.



#### AIR TREATMENT COMPONENTS Ø 1/4"

Maximum working pressure 12 bar. Connection threads: 1/4" BSP (FF). **240 000 Combined air filter, regulator and lubricator**, Ø 1/4"

**240 500 Combined air filter, regulator, Ø 1/4**" 0 to 12 bar.

**240 201 Air line regulator, Ø 1/4**" Without pressure gauge.

**240 200 Air line regulator, Ø 1/4**" With pressure gauge.

**240 300 Air filter, Ø 1/4**" Semiautomatic bleeding.

240 400 Air lubricator, Ø 1/4"

246 010





#### AIR TREATMENT COMPONENTS Ø 1/2"

Maximum working pressure 12 bar. Connection threads: 1/2" BSP (FF) with 1/2" BSP (M) - 3/8" BSP (F) adaptors.

241 001 Combined air filter, regulator and lubricator, Ø 1/2"

241 501 Combined air filter, regulator, Ø 1/2"0 to 12 bar.

**241 201 Air line regulator, Ø 1/2**" 0 to 12 bar.

**241 301 Air filter, Ø 1/2**" Semiautomatic bleeding.

241 401 Air lubricator, Ø 1/2"



#### AIR TREATMENT COMPONENTS Ø 3/4"

Maximum working pressure 16 bar. Connection threads: 3/4" BSP (FF). **242 102 Combined air filter - regulator and lubricator**, Ø 3/4"

**242 202 Air line regulator, Ø 3/4**" 0 to 12 bar.

**242 302 Air filter, Ø 3/4**" Semiautomatic bleeding.

242 402 Air lubricator, Ø 3/4"

#### **AIR HOSES**

Low pressure hoses for compressed air with female swaged fitting and double male adaptor.

PART No.	LENGTH	INT. Ø	CONNECTION THREADS	WORKING PRESSURE
246 006	0,6 m	1/4" - 6 mm	1/4" BSPT (MM)	15 bar
246 010	1,0 m	1/4" - 6 mm	1/4" BSPT (MM)	15 bar
246 015	1,5 m	1/4" - 6 mm	1/4" BSPT (MM)	15 bar
246 030	3,0 m	1/4" - 6 mm	1/4" BSPT (MM)	15 bar
246 060	6,0 m	1/4" - 6 mm	1/4" BSPT (MM)	15 bar
246 100	10,0 m	1/4" - 6 mm	1/4" BSPT (MM)	15 bar
246 150	15,0 m	1/4" - 6 mm	1/4" BSPT (MM)	15 bar
247 704	0.4	2/01 10		161
247 706	0,6 m	3/8" - 10 mm	3/8" BSPT (M) - 1/2" BSPT (M)	15 bar
247 710	1,0 m	3/8" - 10 mm	3/8" BSPT (M) - 1/2" BSPT (M)	15 bar
247 715	1,5 m	3/8" - 1 0 mm	3/8" BSPT (M) - 1/2" BSPT (M)	15 bar

09

## **AIR COUPLERS AND CONNECTION ADAPTORS FOR COMPRESSED AIR**



STANDARD SERIES QUICK COUPLING Ø 1/4"				
FEMALE AUTOMATIC	QUICK COUPLING Ø 1/4"			
PART No.	CONNECTION THREAD			
253 114	1/4" BSP (F)			
253 138	3/8" BSP (F)			
253 112	1/2" BSP (F)			
MALE AUTOMATIC	QUICK COUPLING Ø 1/4"			
PART No.	CONNECTION THREAD			
253 014	1/4" BSP (M)			
253 038	3/8" BSP (M)			
253 012	1/2" BSP (M)			
	COUPLING WITH HOSE			
PART No.	HOSE			
253 206	6 mm (1/4")			
253 208	8 mm (5/16")			
253 210	10 mm (3/8")			
253 213	13 mm (1/2")			
SAFETY				
SAFETY COUPLERS WITH FEMALE BSP THREAD PART No. CONNECTION THREAD				
250 614	1/4" BSP (F)			
250 638	3/8" BSP (F)			
250 612	1/2" BSP (F)			
SAFETY COUPLERS	WITH MALE BSP THREAD			
PART No.	CONNECTION THREAD			
250 514	1/4" BSP (M)			
250 538	3/8" BSP (M)			
250 512	1/2" BSP (M)			
SAFETY COUPLE	RS WITH HOSE BARB			
PART No.	CONNECTION			
250 708	8 mm (5/16")			
250 710	10 mm (3/8")			
	PLES Ø 1/4"			
FEMALE AIF	R NIPPLES Ø 1/4"			
PART No.	CONNECTION THREAD			

FEMALE AIR NIPPLES Ø 1/4"							
PART No.	CONNECTION THREAD						
259 114	1/4" BSP (F)						
259 138	3/8" BSP (F)						
259 112	1/2" BSP (F)						
MALE AIR NIPPLES Ø 1/4"							
PART No.	CONNECTION THREAD						
259 014	1/4" BSP (M)						
259 038	3/8" BSP (M)						
259 012	1/2" BSP (M)						
AIR NIPPLES WIT	H HOSE CONNECTOR						
PART No.	HOSE						
259 206	6 mm (1/4")						
259 208	8 mm (5/16")						
259 210	10 mm (3/8")						
259 213	13 mm (1/2")						





Manufactured in brass, with nickel plated body and stainless steel wear parts for a longer life. Compatible with US MIL C4109 -ISO 6150 B12. Flow capacity: 1.000 l/min.





Safety quick couplers for compressed air. One-step release and exhaust operation quickly vents system pressure allowing for a safe disconnect. Manufactured in Stainless steel, nickel plated brass, NBR and technoplymer. Couplers conform with ISO 6150 B12. Flow capacity: 1.200 l/min. Pressure range: 1 to 15 bar.







For use with standard and industrial series Ø 1/4" quick couplings. Compatible with US MIL C4109 -ISO 6150 B12.

239 201

3/8" (MF)

MAI	E HOSE ADAPTORS					
1/4" BSP	T (M) HOSE ADAPTORS					
PART No.	HOSE ADAPTORS					
238 102	1/4" BSPT (M) - Ø 6 mm					
238 100	1/4" BSPT (M) - Ø 8 mm					
238 101	1/4" BSPT (M) - Ø 10 mm					
	T (M) HOSE ADAPTORS					
PART No.	HOSE ADAPTORS					
238 301	3/8" BSPT (M) - Ø 8 mm					
238 300	3/8" BSPT (M) - Ø 10 mm					
238 302	3/8" BSPT (M) - Ø 13 mm					
1/2" BSP	T (M) HOSE ADAPTORS					
PART No.	HOSE ADAPTORS					
238 500	1/2" BSPT (M) - Ø 13 mm					
FEMA	LE HOSE ADAPTORS					
1/4" BS	P (F) HOSE ADAPTORS					
PART No.	HOSE ADAPTORS					
238 001	1/4" BSP (F) - Ø 6 mm					
238 000	1/4" BSP (F) - Ø 8 mm					
3/8" BS	P (F) HOSE ADAPTORS					
PART No.	HOSE ADAPTORS					
238 201	3/8" BSP (F) - Ø 8 mm					
238 200	3/8" BSP (F) - Ø 10 mm					
1/2" BS	P (F) HOSE ADAPTORS					
PART No.	HOSE ADAPTORS					
238 400	1/2" BSP (F) - Ø 13 mm					
DOUBLE MALE T	HREAD CONNECTION ADAPTORS					
PART No.	CONNECTION ADAPTOR					
239 000	1/4" BSPT (MM)					
239 002	3/8" BSPT (MM)					
239 004	1/2" BSPT (MM)					
239 001	3/8" - 1/4" BSPT (MM)					
239 005	1/2" - 1/4" BSPT (MM)					
239 003	1/2" - 3/8" BSPT (MM)					
MALE - FEMA	LE CONNECTION ADAPTORS					
PART No.	CONNECTION ADAPTOR					
PART No.	CONNECTION ADAPTOR					
239 101	3/8" BSPT (M) - 1/4" BSP (F)					
239 101 239 103	3/8" BSPT (M) - 1/4" BSP (F) 1/2" BSPT (M) - 3/8" BSP (F)					
239 101 239 103 239 102	3/8" BSPT (M) - 1/4" BSP (F) 1/2" BSPT (M) - 3/8" BSP (F) 1/4" BSPT (M) - 3/8" BSP (F)					
239 101 239 103 239 102 239 104	3/8" BSPT (M) - 1/4" BSP (F) 1/2" BSPT (M) - 3/8" BSP (F) 1/4" BSPT (M) - 3/8" BSP (F) 3/8" BSPT (M) - 1/2" BSP (F)					
239 101 239 103 239 102 239 102 239 104 90°	3/8" BSPT (M) - 1/4" BSP (F) 1/2" BSPT (M) - 3/8" BSP (F) 1/4" BSPT (M) - 3/8" BSP (F) 3/8" BSPT (M) - 1/2" BSP (F) ELBOW ADAPTORS					
239 101 239 103 239 102 239 104 90° PART No.	3/8" BSPT (M) - 1/4" BSP (F) 1/2" BSPT (M) - 3/8" BSP (F) 1/4" BSPT (M) - 3/8" BSP (F) 3/8" BSPT (M) - 1/2" BSP (F) ELBOW ADAPTORS CONNECTION ADAPTOR					
239 101 239 103 239 102 239 104 90° PART No. 239 300	3/8" BSPT (M) - 1/4" BSP (F) 1/2" BSPT (M) - 3/8" BSP (F) 1/4" BSPT (M) - 3/8" BSP (F) 3/8" BSPT (M) - 1/2" BSP (F) ELBOW ADAPTORS CONNECTION ADAPTOR 1/4" BSP (FF)					
239 101 239 103 239 102 239 104 90° PART No. 239 300 239 302	3/8" BSPT (M) - 1/4" BSP (F) 1/2" BSPT (M) - 3/8" BSP (F) 1/4" BSPT (M) - 3/8" BSP (F) 3/8" BSPT (M) - 1/2" BSP (F) ELBOW ADAPTORS CONNECTION ADAPTOR 1/4" BSP (FF) 3/8" BSP (FF)					
239 101 239 103 239 102 239 104 90° PART No. 239 300 239 302 239 303	3/8" BSPT (M) - 1/4" BSP (F) 1/2" BSPT (M) - 3/8" BSP (F) 1/4" BSPT (M) - 3/8" BSP (F) 3/8" BSPT (M) - 1/2" BSP (F) ELBOW ADAPTORS CONNECTION ADAPTOR 1/4" BSP (FF) 3/8" BSP (FF) 1/2" BSP (FF)					
239 101 239 103 239 102 239 104 90° PART No. 239 300 239 302 239 303 239 350	3/8" BSPT (M) - 1/4" BSP (F) 1/2" BSPT (M) - 3/8" BSP (F) 1/4" BSPT (M) - 3/8" BSP (F) 3/8" BSPT (M) - 1/2" BSP (F) ELBOW ADAPTORS CONNECTION ADAPTOR 1/4" BSP (FF) 3/8" BSP (FF) 1/2" BSP (FF) 3/8" BSP (MF)					
239 101 239 103 239 102 239 104 90° PART No. 239 300 239 302 239 303 239 350 TWO W	3/8" BSPT (M) - 1/4" BSP (F) 1/2" BSPT (M) - 3/8" BSP (F) 1/4" BSPT (M) - 3/8" BSP (F) 3/8" BSPT (M) - 1/2" BSP (F) ELBOW ADAPTORS CONNECTION ADAPTOR 1/4" BSP (FF) 3/8" BSP (FF) 1/2" BSP (FF) 3/8" BSP (MF) AY AIR FLOW DIVIDERS					
239 101 239 103 239 102 239 104 90° PART No. 239 300 239 302 239 303 239 350	3/8" BSPT (M) - 1/4" BSP (F) 1/2" BSPT (M) - 3/8" BSP (F) 1/4" BSPT (M) - 3/8" BSP (F) 3/8" BSPT (M) - 1/2" BSP (F) ELBOW ADAPTORS CONNECTION ADAPTOR 1/4" BSP (FF) 3/8" BSP (FF) 1/2" BSP (FF) 3/8" BSP (MF)					



















09 LUBRICATION Tools



# SAMOA

PART No. P	PAGE PAI	RT No.	PAGE	PART No.	PAGE	PART No.	PAGE
011060	120 015	100	120	024620	121	108502	. 125
	120 015 120 015		120	024640	121	108502	. 125
	120 015 <sup>-</sup>		120	025620		109900	
	120 015 <sup>°</sup>		120	025640	121	113700	. 129
	120 015 120 015		120	031939	121	113710	. 129
	120 0152 120 0152		120	031949	121	113910	. 129
	120 0152		120	031950	121	121000	. 122
	120 015		120	031960	121	121011	. 122
	120 015		120	032060		121020	
	120 015		120	032160	121	121050	. 122
	120 015		120	032220	121	121060	100
	120 015		120	032260	121	122001	. 122
	120 015		120	032600	121	122011	. 122
	120 015		120	032620	121	123001	. 122
	120 015		120	032740		123011	. 122
	120 015		120	032939	121	124011	. 122
	120 015		120	032949	121	126000	. 122
011700	120 015		120	032959	121	126200	. 122
	120 015		120	050001	120	126400	. 122
	120 015		120	051060	120	12(500	. 122
011900	120 015		120	051160		128003	
	120 021		121	051220	120	128004	. 125
	120 021		121	051260	120	128005	. 125
	120 021		121	051600	120	128033	. 125
011950	120 0212	220	121	052060	120	128501	. 122
	120 021		121	052160	120	136021	. 122
012220	120 0212		121	052220		136041	. 122
013060	120 0212		121	052260	120	136051	. 122
013100	120 021		121	052600	120	136201	. 122
013140	120 021		121	070000	121	137021	. 122
013160	120 021		121	070001	121	137041	. 122
013180	120 021	380	121	070002	121	137051	. 122
013220	120 021	500	121	100900	124	137201	. 122
013240	120 021		121	100940	124	140020	. 122
013260	120 021	540	121	101200	123	140040	. 122
013280	120 021	600	121	101202	123	140050	88, 122
013300	120 021	620	121	101211	123	140100	. 122
013320	120 021	640	121	101240	123	140200	. 122
013340	120 021	700	121	101300	123	140400	. 122
013500	120 021	720	121	101800	123	141020	. 122
013520	120 021	740	121	102100	124	141040	. 122
013540	120 022	160	121	102101	124	141050	. 122
013600	120 022	220	121	102102	124	141200	. 122
013620	120 022	260	121	102103	124	141400	. 122
013700	120 022	600	121	106200	124	150000	. 126
013720	120 022	620	121	106240	124	151100	. 126
013740	120 023	220	121	108000	125	151102	. 126
013900	120 023	600	121	108050	125	157000	. 126
013910	120 023	620	121	108100	125	160101	. 125
015060	120 023	640	121	108501	125	160103	. 125



167500	PART No. PAGE	PART No. PAGE	PART No. PAGE	PART No. PAGE
168601       . <td>167500 125</td> <td>240200 11, 27, 130</td> <td>259210 131</td> <td>360001</td>	167500 125	240200 11, 27, 130	259210 131	360001
18080       .	168600 125	240201 27,130	259213 131	360002
180801       .	168601 125	240300 130	300006 118, 128	360006
180802	180800	240400 130	300007 128	360100 60
180803	180801	240500 11, 105, 130	300009 128	360101 60
184000	180802	241001 27, 49, 130	300400 128	360102 13, 16, 26
184050	180803	241201 16, 19, 27, 49, 130	300401 128	360106
184200       .       .	184000	241301 130	300500 128	360107
184201	184050	241401 130	300501 128	360108
185001	184200	241501 16, 19, 27, 49, 130	300900 118, 128	360111 74
186000       . <td>184201</td> <td>242102 27, 49, 130</td> <td>302001 128</td> <td>360113</td>	184201	242102 27, 49, 130	302001 128	360113
186010       .       .       .       130       306100       .       .       127       360116       .       .       .         185000       .	185001	242202 27, 49, 130	304500 127	360114 74
186300       . <td>186000</td> <td>242302 27, 49, 130</td> <td>304509 127</td> <td>360115 74</td>	186000	242302 27, 49, 130	304509 127	360115 74
187000       . <td>186010</td> <td>242402 130</td> <td>306100 127</td> <td>360116 74</td>	186010	242402 130	306100 127	360116 74
187001       .       .       .       .       .       .       .       127       360120       .       <	186300	246006 27,130	306200 127	360117 74
188000       .       .       .       130       308010       .       .       127       360121       .       .25,26         188100       .       .       .       .       .       .26       .	187000	246010 27,130	306300 127	360119 74
188100       .       .       .       130       308200       .       .       128       360122       .       .       .         195100       .	187001	246015 27,130	306400 127	360120 13, 16, 26
195100       .       .       .       130       308300       .       .       127       360126       .       .       .         199800       .	188000	246030 130	308010 127	36012125,26
199800       .	188100 89	246060 130	308200 128	360122
238000       .       .       131       247706       .       .       .       127       360132       .	195100 89	246100 130	308300 127	360126 74
238001       .       .       131       247710       .       <	199800	246150 130	314530 127	360127 74
238100       131       247715       27,130       318001       129       360134       37,74         238101       131       250512       131       320300       127       360135       37,74         238102       131       250514       131       320300       127       360137       113,118         238200       131       250514       27,49,131       320400       126       360140       19,26         238201       131       250614       27,49,131       324000       13       360140       19,26         238300       131       250614       27,49,131       324000       13       360140       19,26         238301       131       250618       27,49,131       324000       13       360140       19,26         238302       131       250678       131       325010       13       360161       74         238400       131       250708       131       326010       13       360161       75         238400       11,131       253012       131       326010       13       360163       75         239001       105,131       253038       131       326010       13       360164	238000 131	247706 27,130	314540 127	36013225, 26
238101       .       .       131       320300       .       127       360135       .       .37,74         238102       .       .       131       250514       .       .       131       320310       .       .       127       360137       .       .113,118         238200       .       .       131       250538       .       .       .131       320400       .       .126       360137       .       .119,26         238201       .       .       .311       250612       .       .27,49,131       324000       .       .13       360140       .       .19,26         238301       .       .       .311       250618       .       .27,49,131       324000       .       .13       360140       .       .60         238301       .       .       .311       250708       .       .131       325000       .       .13       360161       .	238001 131	247710 27,130	318000 129	360133 37
238102       .       .       131       320310       .       127       360137       .       .113, 118         238200       .       .       131       320400       .       .       126       360137       .       .       .19, 26         238201       .       .       131       250612       .       .27, 49, 131       324000       .	238100 131	247715 27,130	318001 129	360134
238200       .       .       131       320400       .       126       360139       .       .19, 26         238201       .       .       131       250612       .       27, 49, 131       324000       .       .       .13       360140       .       .19, 26         238300       .       .       .       .       .       .131       360140       .       .       .600         238301       .       .       .       .       .       .131       360144       .	238101 131	250512 131	320300 127	360135
238201       . <td>238102 131</td> <td>250514 131</td> <td>320310 127</td> <td>360137 113, 118</td>	238102 131	250514 131	320310 127	360137 113, 118
238300       .       .       131       250614       .       <	238200 131	250538 131	320400 126	360139
238301       . <td>238201 131</td> <td>250612 27, 49, 131</td> <td>324000</td> <td>360140</td>	238201 131	250612 27, 49, 131	324000	360140
238302       .       .       131       250708       .       .       131       325010       .       .       131       360160       .	238300 131	250614 27,131	324010	360142 60
238400       .       .       131       250710       .       .       131       326000       .	238301 131	250638 27, 49, 131	325000 13	360144 60
238500       .       .       131       326010       .       .       131       360162       .	238302 131	250708 131	325010 13	360160
239000       . <td>238400 131</td> <td>250710 131</td> <td>326000 13</td> <td>360161 74</td>	238400 131	250710 131	326000 13	360161 74
239001       .       .       .       131       328010       .       <	238500 131	253012 131	326010 13	360162
239002       .       .       131       253112       .       .       27, 49, 131       331120       . <td< td=""><td>239000 11,131</td><td>253014 131</td><td>327020</td><td>360163</td></td<>	239000 11,131	253014 131	327020	360163
239003       .       .       131       253114       .       <	239001 105, 131	253038 131	328010	360164
239004       .       .       16, 19, 131       253138       .       .       27, 49, 131       333120       .	239002 131	253112 27, 49, 131	331120 62	360165
239005       .       .       131       253206       .       .       131       340120       .	239003 131	253114 27,131	332120 62	360166
239101	239004 16, 19, 131	253138 27, 49, 131	333120 62	360168
239102       .       .       131       253210       .       .       131       347120       .       .       .       118         239103       .       .       .       131       253213       .       .       .       131       348120       .	239005 131	253206 131	340120	361000 113
239103       .       .       131       253213       .       .       131       348120       .       .       .       118         239104       . <t< td=""><td>239101 131</td><td>253208 131</td><td>341120</td><td>361001.370 118</td></t<>	239101 131	253208 131	341120	361001.370 118
239104       . <td>239102 131</td> <td>253210 131</td> <td>347120</td> <td>361002.370 118</td>	239102 131	253210 131	347120	361002.370 118
239200       .       .       .       131       259014       .       .       27, 131       351121       . </td <td>239103 131</td> <td>253213 131</td> <td>348120</td> <td>361003.370 118</td>	239103 131	253213 131	348120	361003.370 118
239201       . <td>239104 131</td> <td>259012 27, 49, 131</td> <td>351120 8</td> <td>361100 89</td>	239104 131	259012 27, 49, 131	351120 8	361100 89
239300       .       .       .       131       259112       .       .       131       353120       .	239200 131	259014 27, 131	351121 62	361110 89
239302       . <td>239201 131</td> <td>259038 27, 49, 131</td> <td></td> <td>361200</td>	239201 131	259038 27, 49, 131		361200
239303       . <td>239300 131</td> <td>259112 131</td> <td>353120</td> <td>361300 106</td>	239300 131	259112 131	353120	361300 106
239350 131 259206 131 358120	239302 131	259114 131	354120	362100
		259138 131	356120 8	362101
240000 27,130 259208 131 360000	239350 131	259206 131	358120 10	362102
	240000 27,130	259208 131	360000	362103

# SAMOA

PART No. PAGE	PART No.	PAGE	PART No.	PAGE	PART No.	PAGE
362104	365813	83	372003	107	413081	88
362300	365824	82	372100	103	413082	88
362301	365826	82	372200	104	414100	88
362302	365861	84	372300	104	414200	88
362303	365862	84	372400	104	414300	88
362400	365864	84	372500	103	415000	88
362402	365865	84	372600	103	415002	88
362910	365866	84	373000	103	417001	37
362911	365867	84	373002	107	417002	37
362920 61	365868	84	373100	103	417003	37
362921 61	366000	85	373200	104	417004	37
362922 61	366010	85, 118	373300	104	417005	37
362923 61	366020	85	373400	104	417006	37
362924 61	366050		373500	103	417009	49
362925 60	366053		373600	103	417010	49
362927 60	366055	86	376300	. 12	417011	49
362928 61	366057		376610	. 12	417015	49
363053	366060		378120	. 12	417016	
363054	366550	89	379000	. 11	418002	37
363055	366855		379003	. 11	418004	37
363056	366856		379300		418006	
363100	367000	.13, 16	379400	. 16	418013	
363112	367003	.13, 16	379403	. 16	418016	
363114	367005		379404		418017	
363115	367006	19	379500	. 16	418018	49
363116	367007		379503	. 16	418026	
363117	367011		379504		423021	
363118	367012		379710	106	423160	
364030 113	367016		379711	106	424062	
365300       . <td>367020</td> <td></td> <td>391022</td> <td>. 44</td> <td>424063</td> <td></td>	367020		391022	. 44	424063	
	367021		399101		424150 424152	
365532       . <td>367022</td> <td></td> <td>404100 405100</td> <td></td> <td>424132</td> <td></td>	367022		404100 405100		424132	
365535	367102		407200		424170	
365536	369224		409200		424170.800	
365537	369228		411100		424172.710	
365538	369230		412101		425150	
365575	369232		412102		425150.002	
365654	369234		412103		425290	
365655	369236		412104		426244	
365656	369237		412190		428243	
365657	369241		412202		428262	
365801	369244		412203		430000	
365802	369601		412390		431000	
365803	369606		412391		431001	
365804	369900		412392		432000	
365805	370400		412393		432814	
365806	371600		412394		435000	
365811	372000		413077	. 88	436000	
365812	372002	. 107	413080	. 88	436100	. 104



PART No. P/	AGE	PART No.	PAGE	PART No.	PAGE	PART No.	PAGE
437300 1	104	504351	. 69	507321	68	534410	44
439100 1	104	504359	. 69	507421	68	534411	48
453612	35	504359.001	. 69	507503	68, 106	534420	44
454002	9	504450	. 69	507762		534421	47
454003	9	504459	. 69	507782	68	534421.001	47
454009	9	505224	. 70	507910	68	534440	44
454010	9	505232	. 70	507912	68	534441	44
454100	11	505332	. 70	507919	68	534600	37
454110	. 11	505339	. 70	507920	68	534610	35
454111	11	505524	. 70	507921	68	534611	48
454150	11	505529	. 70	507922	68	534620	35
454600	12	505924	. 70	507930	68	534710	44
454605	12	505932	. 70	507934	68	534711	48
454651	12	506101	. 66	507935	68	534720	44
454653	12	506121	. 66	507936	68	534721	47
454659	12	506122	. 66	507942	68	534721.001	47
454694	12	506202	. 66	507950	68	534740	44
454695	12	506212	. 66	507976	68	534741	44
454697	12	506222	. 66	507978	68	534810	44
454699	12	506300	. 66	508225	71	534811	48
480021	37	506301	. 66	508234	71	534820	44
480050	37	506311	. 66	508244	71	534821	47
482200	33	506321	. 66	508252	71	534821.001	47
482500	33	506421	. 66	508810	72	534840	44
486210	36	506503 6	6, 106	508890	72	535510	17
486510	35	506762	. 66	508925	71	535530	17
500115	73	506782	. 66	508942	71	535580	17
500116	73	506910	. 66	508944	71	535810	18
501100	65	506912	. 66	530610	34	535830	18
501198	65	506919	. 66	530620	34	535880	18
501200	65	506920	. 66	530630	34	536010	22
501298	65	506921	. 66	531210	38	536030	22
501300	65	506922	. 66	531410	39	536330	20
501398	65	506930	. 66	531420	39	536630	21
502151	. 67	506934	. 66	531430	39	537130	24
502156	. 67	506935	. 66	531710	40	537630	23
502157	. 67	506936	. 66	531720	40	539009	25
502159	. 67	506942	. 66	531730	40	539510	19
502252	. 67	506950	. 66	532130	41	539530	19
502257	. 67	506976	. 66	532810	42	539531	19
502259	. 67	506982	. 66	532820	42	539805	19
502350	. 67	507101	. 68	533911	43	539810	19
502351	. 67	507121	. 68	533921	43	539830	19
502356	. 67	507122	. 68	534103	49	539831	19
502359	. 67	507202	. 68	534121		544950	46
504150	. 69	507212	. 68	534121.001	47	551010	57
504159	. 69	507222	. 68	534141	44	551030	57
504250	. 69	507300	. 68	534210		551162	
504259	. 69	507301	. 68	534240		551164 5	57, 116
504350	. 69	507311	. 68	534321	45	552010	56

# SAMOA

PART No. PAG	E PART No.	PAGE	PART No.	PAGE	PART No.	PAGE
552030 56	5 561201	. 114	684461	110	689031	113
552124	5 561210	. 114	684464	110	689035	113
552162 56	5 561300	. 114	684465	110	689036	113
552164 56, 116	5 561301	. 114	684512	110	689037	113
553124 55	5 561310	. 114	684514	110	689040	113
553162 55	5 561610	. 114	684524	110	689041	113, 118
553164 55, 116	5 561611	. 114	684526	110	689042	113, 118
554010	3 561613	. 114	684527	110	689044	113
554030	3 561614	. 114	684530	110	689047	113, 118
555010	9 561615	. 114	684531	110	689048	113, 118
555030	9 562000	. 115	684951	110	689052	113
555164	9 562010	. 115	685708	112	689053	113
556115 54		. 115	685709	112	689090	113
557950 116		. 118	685710	112	689091	113
557951 116		. 118	685712	112	689098	113
557952 116		. 118	685713	112		113
557953 116			685715			113
558338			685716			122
559011			685717			122
559101 105			685718			122
559111 105			685719			122
559501 105			685720			122
560212			685721			127
560215			685722			
560224		73	685741			108
560230			685742			108
560300			685743			108
560301			685750			108
560302			685751			108
560303			685752			108
560304		. 129	685753			108
560307		1.00	685754		727050	108
560308			685755			108
560310			685771		737967	
560320			685772		727070	100
560901			685777			108
560902			685778		741304	
560903 118			685974			
560904			688001			127
			688100			10
561012 114 561013 115			688300 689015	113	741605 743305	· · · · 49
561014 115			689016		753110	
561024			689017			113
561025 115			689018			25
561026 115			689019		896499	
561100 114				113	945513	26
561101 114			689022			
561110 114			689023		945551	26, 105, 108
561200 114	4 684460	. 110	689030	113	945552	26, 108



PART No. PAGE	PART No.	PAGE	PART No.	PAGE	PART No.	PAGE
945554						
945555 19, 26, 108						
945556						
945557						
945558						
945565 26, 108						
945567 26, 108						
945572						
945590						
945592						
945670						
945681 19, 26, 108						
945724 25, 26, 108						
945737						
945738						
950300 11, 26, 50						
950302						
950303 16, 19, 26, 105, 108						
950304						
950305						
950306						
950308 26, 108						
950312						
950318						
950319						
950320						
950321						
950328						
950329						
950352 108						
950353 105, 108						
950354 108						
950355 108						
950356 108						
950357 108						
950358						



#### SAMOA INDUSTRIAL, S.A. - HEADQUARTERS

SPAIN AND EXPORT MARKETS POL. IND. PORCEYO, I-14 - CAMINO DEL FONTÁN, 831 E-33392 GIJÓN (ASTURIAS), SPAIN TEL.: +34 985 381 488 - FAX: + 34 985 147 213 export@samoaindustrial.com - www.samoaindustrial.com

#### SAMOA LTD.

UNITED KINGDOM AND REP. OF IRELAND ASTURIAS HOUSE - BARRS FOLD ROAD WINGATES INDUSTRIAL PARK WESTHOUGHTON, BL5 3XP, UK TEL.: +44 1942 850600 - FAX: +44 1942 812160 sales@samoa.ltd.uk - www.samoa.ltd.uk

#### SAMOA S.A.R.L.

FRANCE P.A.E.I. DU GIESSEN 3, RUE DE BRISCHBACH 67750 SCHERWILLER, FRANCE TEL.: +33 3 88 82 79 62 - FAX: +33 3 88 82 77 88 samoafrance@samoafrance.com - www.samoafrance.com

#### SAMOA-HALLBAUER GMBH

GERMANY AND AUSTRIA INDUSTRIESTRASSE, 18 D-68519 VIERNHEIM, GERMANY TEL.: +49 6204 7095-0 - FAX: +49 6204 7095-33 info@samoa-hallbauer.de - www.samoa-hallbauer.de

#### SAMSON CORPORATION

NORTH AMERICA AND MEXICO ONE SAMSON WAY SWANNANOA, NC 28778, USA TEL.: +1 828 686 8511 - FAX: +1 828 686 8533 info@samsoncorporation.com - www.samsoncorporation.com

#### SAMOA CHINA SALES OFFICE

ROOM 702, RONG GUANG BUSINESS CENTER 572 KUN MING ROAD, SHANGHAI 200082, P.R. CHINA TEL.: +86 21 3319 0210 - FAX: +86 21 5102 7883 china@samoaindustrial.com

©Copyright, SAMOA INDUSTRIAL, S.A.

SAMOA Industrial, S.A. is an ISO 9001, ISO 14001 and OHSAS 18001 certified company.

